Hidden Depths

The Origins of Human Connection

Penny Spikins



Universities of Leeds, Sheffield & York

Published by White Rose University Press (Universities of Leeds, Sheffield and York) University of York, Heslington, York, UK, YO10 5DD https://universitypress.whiterose.ac.uk

Hidden Depths: the origins of human connection

Text © Penny Spikins 2022

First published 2022

Cover Illustration: Neanderthal Saint-Césaire © Sculpture: Elisabeth Daynes/Photo: S. Entressangle (Excerpt) Cover designed by Tom Grady

Supporting Agency (funding): John Templeton Foundation. Grant ID: 59475

Print and digital versions typeset by Siliconchips Services Ltd.

ISBN (Paperback): 978-1-912482-32-0 ISBN (PDF): 978-1-912482-33-7 ISBN (EPUB): 978-1-912482-34-4 ISBN (Mobi): 978-1-912482-35-1

DOI: https://doi.org/10.22599/HiddenDepths

Reuse statement: Apart from exceptions, where specific copyright statements are given, this work is licensed under the Creative Commons Attribution Non-Commercial 4.0 International License (CC BY-NC 4.0). To view a copy of this license, visit https://creativecommons.org/licenses /by-nc/4.0 or send a letter to Creative Commons, PO Box 1866, Mountain View, California, 94042, USA. This license allows for sharing and adapting any part of the work for personal and non-commercial use, providing author attribution is clearly stated.

Example citation: Spikins, P., 2022. *Hidden Depths: the origins of human connection*. York: White Rose University Press. DOI: https://doi.org/10.22599 /HiddenDepths. CC BY-NC 4.0, https://creativecommons.org/licenses/ by-nc/4.0/

To access this work freely online via the White RoseUniversityPresswebsite,pleasescanthisQR code or visit https://doi.org/10.22599/Hidden Depths.



Contents

Acknowledgements	ix
Foreword	xi
Introduction	1
Aims	1
Challenges	4
Structure	9
References	11
Part 1: Compassion, Generosity and Trust	15
Chapter 1. The Evolutionary Basis for Human Empathy,	
Compassion and Generosity	17
Abstract	17
Introduction	19
How do we respond to another's distress? The neurobiology	
of compassion	21
Empathy	21
From empathy to constructive help	24
Growing into our empathy: progressively complex	
responses through childhood development	25
Disentangling evolutionary mechanisms	31
Why be kind? The evolutionary advantages of compassionate helping behaviours	32
Animal comparisons: stages in the evolution of human empathy, compassion and generosity	36
Comparing non-human apes and humans: emotional capacities and helping behaviours of human ancestors 7 to 8 million years ago	37
Cognitive empathy	43
Affective empathy	44
Evolutionary pressures on emotional motivations	50

Implications for the evolution of human empathy, compassion	
and generosity	55
Conclusions	57
Key points	58
References	60
Chapter 2. Material Evidence: caring for adult vulnerabilities	71
Abstract	71
Introduction	73
Archaeological evidence for the emergence of human compassion and generosity	76
Before two million years ago: earliest beginnings?	77
Doubts about implications?	79
The nature of helping in australopithecines	81
After two million years ago: the emergence of 'humans'	82
Evidence for care of the ill and injured	84
Care as part of increasing interdependence	89
After half a million years ago: later periods of human evolution	91
To what extent can archaeological evidence be used to infer key changes in emotional connections and capacities for compassion?	99
Other realms of material evidence for helping those in need	104
Implications: a long evolutionary history of human vulnerability, compassion and interdependence	106
Conclusions	111
Key points	112
References	114
Chapter 3. Trust, Emotional Commitments and Reputation	129
Abstract	129
Introduction	131
Trust and a sensitivity to emotional motivations in human evolutionary origins	133
Our human drive to understand the emotions behind other people's actions	133
Why early human interdependence made a good reputation matte	er 136
Trust, emotional commitments and the price to pay for caring about reputation	141

The significance of trust, emotional commitments and a concern with reputation to key issues in human origins	142
Being kind rather than being cunning	142
Reflecting on the cultural transmission of knowledge	144
Reflecting on the influence of emotional reputation on attention to the aesthetics of artefact form	146
Reflecting on a sensitivity to emotional motivations and the integration of different minds	150
Further questions	156
Wired for trust?	158
Conclusions	158
Key points	159
References	160
Part 2: Tolerance, Sensitivity and Emotional Vulnerability	169
Chapter 4. The Evolutionary Basis for Human Tolerance – Physiological Responses	171
Abstract	171
Introduction	173
Intergroup tolerance in human evolutionary past	174
The evolutionary background to human physiological reactions to unfamiliar people	178
Neurobiology, emotional responses and social behaviour	181
The physiology of changes in avoidance behaviour – how	
changes in hormones might make us less competitive or fearful	184
Competition and aggression – the role of androgens	184
Fear, stress reactivity and cortisol	190
The physiology of changes in approach behaviour – how	
changes in hormones might make us more 'friendly'	193
Goal seeking exploration and novelty – the influence	
of dopamine	193
Bonding hormones	198
Selective pressures on human tolerance	202
Conclusions	203
Key points	204
References	205

Chapter 5. The Evolutionary Basis for Human Tolerance:	
human 'self-domestication'?	221
Abstract	221
Introduction	223
Human self-domestication?	225
Implications	229
The advantages of increasing tolerance	230
The constraints and disadvantages of increasing tolerance	234
Compensatory mechanisms	239
Conclusions	242
Key points	243
References	244
Chapter 6. Comforting Things: cherished possessions as sources of social comfort and security, from the Palaeolithic	255
to the present	255
Abstract	255
Introduction	258
The appearance of widespread non-functional objects in the archaeological record	260
New emotional relationships to objects?	264
Compensatory attachments to objects in childhood	264
Compensatory attachments to objects in adulthood	268
Are there common forms or features to cherished	
personal objects?	271
<i>Cultural variations</i>	272
Art in search of empathy – reappraising the proliferation	274
of symbolic objects	274
Conclusions	281
Key points References	282
References	284
Chapter 7. In The Company of Wolves: compensatory attachments and the human-dog bond	295
-	
Abstract	295
Introduction	298
Dogs in recent ethnographic contexts	300

Dogs as a form of technology	301
Dogs as playing a role in emotional wellbeing	304
Dogs as sources of emotional support in modern	
industrialised contexts	310
Reappraising the domestication of wolves from the perspective	
of emotional vulnerabilities	311
Archaeological evidence	312
Similar evolutionary pathways in dogs and humans	319
How did wolves become close to humans?	324
Conclusions	327
Key points	328
References	330
Part 3: What If? Exploring Different Human Pathways	341
Chapter 8. What If? The Evolutionary Basis for Different	
Pathways	343
Abstract	343
Introduction	345
Alternative evolutionary pathways in other species	350
Contrasts in tolerance between chimpanzees and bonobos	350
Contrasts in tolerance between wolves and dogs	356
Different but equal human evolutionary pathways?	366
Implications	372
Conclusions	374
Key points	375
References	377
Chapter 9. Reframing Neanderthals	387
Abstract	387
Introduction	390
Different types of 'social'	393
Archaeological evidence for contrasting patterns of intergroup connection between neanderthals and modern humans in europe	396
Background	396
Neanderthal community relationships	397
Modern human communities	400
modelli numun communices	700

The structure of social networks and contrasting emotional dispositions in social tolerance	407
Reframing neanderthals as emotionally <i>close-knit</i> and modern humans as emotionally <i>approachable</i>	413
Differing emotional dispositions explain contrasts in the structure of communities	413
Differing emotional dispositions explain previously enigmatic elements of the archaeological record	415
Conclusions	418
Key points	419
References	421
Conclusions	433
What have we learnt?	433
What makes this interpretation different?	435
Why should this new version of our evolutionary past matter	
for the future?	440
Index	443

Acknowledgements

Writing a book is often much like taking a journey and, moreover, one that is never made entirely alone. Certainly, on this journey through the evolutionary past of our human emotional connection there has been much help along the way. Perhaps unsurprisingly, not all of this help has been human. I'm profoundly grateful for the constant and unwavering emotional support of Wookie (who is, as you might realise, my dog). She has always been willing to go for a walk to think about things and has been a constant companion, never more than a short distance away for almost every word written. Of course, I am also indebted to the humans around me for their support and patience, as well as more academic input from all the friends and colleagues I have the pleasure to know and who have been happy to listen, discuss and read drafts. Paul Mills has been ever supportive, even through the 'early draft which for some reason didn't guite work', as were Kate and Tom at White Rose University Press. Paul O'Higgins, Calvin Dytham, Celia Deanne Drummond, Elva Robinson, Jenni French, Sam Cobb, Phil Cox, Laura Fitton, Paul Gilbert, Geoff Bailey, Michelle Cree, David Roland, Michelle Brenner, Gail Hitchens, Lucas Ayestaran, Taryn Bell and Callum Scott have been particularly helpful in discussions, advice, helping with references or reading drafts, and particular thanks are due to Kate Petherbridge for her patience. Mistakes are my own. The John Templeton Foundation made this whole project possible through 'Hidden Depths', grant reference: 61389, and the Department of Archaeology, University of York, provided sabbatical time. Lastly, I am much indebted to my family for putting up with the agony of all the multiple rephrasing and rewriting that comes along with my dyslexia, particularly my parents, my two sons Matthew and Lucas, and my partner, Chris.

Foreword

When I first started the research for this volume, I set out to reveal the largely unexplored area of archaeological evidence for how some of our closest human emotional connections emerged. The idea for the book came out of the recognition that, all too often, evidence for what we see as *the better part of our natures* is sidelined or forgotten. Narratives of our human origins tend to either predominantly focus on discussions of violence or aggression, or be framed within ideas of humans as purely rational beings with little emotional motivations of any kind.

Journeys rarely go the way we envisage. Over the nine chapters, we do uncover a remarkable record of care for the vulnerable, collaboration, and inclusion. We learn about the collaborative group effort of early humans, the compassionate motivations of Neanderthals, and new levels of intercommunity tolerance. An evolutionary framework makes sense of why our uniquely human emotional connections, sensitivities and caring motivations may have paid off in our evolutionary past. Furthermore, a more interesting and complex picture than that framed as a simple ladder of progression towards ourselves is presented, with different hominin species exploring different evolutionary trajectories, not just of physical form but also of emotional disposition.

However, another and perhaps even more important story also unfolded as the volume was written. This was a story not of virtue but of vulnerability, and one in which we become more the unwitting passengers of evolutionary processes than its heroes. Alongside evidence for care, inclusion and tolerance came an unexpected and rather more precious insight. As our sensitivity to how others feel and our willingness to respond to those who need our help emerged, so too did our own emotional vulnerabilities. Our tendencies to act for the common good are driven by sensitivities around how others may see us. Our willingness to care for our loved ones is underlain by often painful empathy with their suffering. Our motivations to develop friendships and companionship and a sense of belonging to extended communities are motivated by our acute sensitivity to loneliness. All of these vulnerabilities make us who we are and structure how we feel, motivating us to make connections and to give and receive help. Moreover, it is these vulnerabilities that, in turn, also made human groups and communities resilient in the face of adversity. We often deride emotional vulnerability in modern societies. However, when we look in depth at our distant past, it is clear that the more socially sensitive and attuned to others' feelings we became, the more our species benefited from greater collaboration and connection.

I have been surprised by how little attention human emotional connections and, in particular, emotional vulnerabilities have received in our evolutionary story. Indeed, the role that our emotional lives played in our prehistoric past is rarely discussed. Some speculate that this may be because emotions can appear to be rather too woolly and not scientific enough as an area of study. I suspect, however, that it is our own discomfort with the vulnerability that our emotions present that may have played a more significant role. A narrative of our past as one of invincibility, innate success and independence seems far more enticing than one that takes into account our social emotions and, with them, interdependence and vulnerabilities. We prefer to see ourselves as distinct from other animals because of our superior intelligence, our complex language or our toolmaking abilities, even though underneath these exterior qualities lie a complex human emotional world and a level of sensitivity that are far more remarkable. Things may be changing. Global developments in recent years have highlighted existential threats, such as climate change, inequality and the COVID-19 pandemic. These threats prompt both an increasing sense of being united by our shared futures, and a questioning of who we are as a species. The pressing issues of climate change cast a new light on humans as part of a wider natural world that we cannot always control, and as being vulnerable to changes within it. The COVID-19 pandemic has prompted us to view both our interdependence and our emotional vulnerability in a new light. We have all felt differently about ourselves and other people around us. We have been moved to tears by deprivation or suffering – the pain and grief of illness, families who are hungry, people who are scared, those who lose loved ones or are lonely. We have also grown to appreciate much more fully the depth of our capacities to care for each other and the power of human emotional connection. We have been inspired by the sheer numbers of people working so hard or even risking their lives to make sure that people they have never met were safe and well. We have missed simple human contact and, from small acts of kindness to inspiring acts of altruism, have grown to respect our common humanity ever more. It will be hard to forget the power of human compassion or how vulnerable we are, as humans, to loneliness, a lack of connection or even for many the intense grief at the loss of loved ones. In the face of a changing climate, we are reminded of the roles that our biology and physiology play in our lives, and how intimately we are connected to our existence as animals, and part of nature.

Amidst all of this, our need to know why we feel the way we do, and how we preserve the best of our experience, has never been more pressing.

Introduction

Only from the heart can you touch the sky.

Mawlana Jalal-al-Din Rumi

Aims

We readily accept that it is our emotional connections to the people whom we love and care about that make us human. We sacrifice for our loved ones, feel joy and pain in equal measure with our friends, and even reach out to connect to the lives and wellbeing of people we have never met. However, we rarely think about where these feelings come from. Our stories of human evolutionary success are so focused on intelligence, individual resilience or strategic collaboration that you might even imagine that our ancestors had no significant emotional connections at all.

The aim of this volume is an ambitious one. We hope to begin to better understand the distant evolutionary origins of our peculiarly human social feelings and how they drive our emotional connections to those around us. We hope to untangle why we respond so readily to others in need, why kindness is so important, and why our rather peculiar emotional vulnerabilities and sensitivities emerged. In doing so, we also hope to better understand our own feelings and uncover why the evolutionary background to our human emotional connections is important today.

We will, of course, build on existing research. Most obviously, we will build on decades of research into understanding why human minds are unique.

How to cite this book chapter:

Spikins, P., 2022. *Hidden Depths: the origins of human connection*. Pp. 1–13. York: White Rose University Press. DOI: https://doi.org/10.22599/HiddenDepths.a. License: CC BY-NC 4.0

These include approaches to the evolution of human intelligence in general, and to specific types of 'intelligence' (Overmann and Coolidge 2019; Overmann and Wynn 2019; Wynn and Coolidge 2016), including social intelligence (Dunbar 2003; Dunbar 2018). We will consider what we can learn from the emotional motivations of minds very different from our own, such as those of *our nearest living relatives*, chimpanzees, and those *of our closest friends*, dogs and their wolf ancestors. We will also build on a history of research into our emotions that began as far back as Darwin himself (Darwin 1872).

We will also expand existing research. Within archaeology, for example, aside from debates over evolutionary changes in emotional attitudes to death (Pettitt 2010; Pettitt 2018; Pettitt and Anderson 2019) or to childcare (Hrdy and Burkart 2020; Langley 2020), there has been only a limited body of research into how the archaeological record provides insight into the evolution of our modern social emotions or our close human emotional connections to others. Palaeolithic archaeology, in general, has tended to shy away from emotions, with discussions of how our minds evolved tending to focus on subjects such as thinking skills, the basis for art, or the origins of language (Coward 2016; Stade and Gamble 2019), or been limited to a cultural rather than evolutionary viewpoint (Lyons and Supernant 2020; Tarlow 2012). Evolutionary archaeology of those most human emotional capacities that affect our social lives is relatively novel. Furthermore, we hope to develop a wider interdisciplinary perspective on human origins, drawing on material evidence for real people and behaviours in the distant past.

We will bring something new. We are already aware that our human capacity for social collaboration was important in our distant evolutionary past. However, there is much more to discover about why our human emotional connections are such an important part of our evolutionary story. We need to delve into the specifics of archaeological and fossil evidence, as well as evolutionary understanding, to uncover what happened in our distant origins to make us capable of the emotional connections that bind us together today. Over the 7 to 8 million years of an evolutionary past that separates us from other apes, there have been many different ecological changes, selective pressures, evolutionary branches and offshoots, and many different societies and cultures with different types of social lives. It may be too much to expect to fully understand all we might wish to about the prehistoric past of our social emotions. However, we can at least hope to cast a far greater insight into the peoples and societies in the distant past that helps to explain why we feel the way that we do and, perhaps beyond this, we can hope to gain a fuller appreciation of why our emotions and emotional vulnerabilities are significant for the future.

We will also attempt to move away from traditional approaches to human evolutionary narratives (see Athreya et al. 2019; Porr and Matthews 2019). Specifically, we here move away from an idea of a ladder of progress (Athreya et al. 2019) and from the notion of humans as exceptional (Anderson 2019). We also seek to move beyond ideas of different variations of human as superior or inferior to each other, and from a focus on intelligence as some prime mover or defining feature of humanity (Anderson 2019). In doing so, we hope to piece together a new narrative of our origins that plays a more positive role in our modern worlds.

There are many avenues that have not been followed. There are voices, including those of indigenous populations, that have yet to be heard in our narratives of human origins (see Sterling 2015). Moreover, through the unfortunate ease of access to archaeological material and interpretations, we continue to rely most heavily on European material in discussions of the most recent periods of human evolution. There are new narratives around gender or sexuality in the past that remain to yet be told. Where we hope to progress in particular, however, is around a greater emphasis on narratives of physical and cognitive diversity, and in tackling the issue of different but equally valid ways of being human in both the past and the present (Wright, Spikins, and Pearson 2020).

Further, here we move away from concepts of a linear evolutionary progression to a more superior human form and, instead, move towards interpretations of evolutionary history in which there is no necessary single shared direction of movement, and in which a model of different evolutionary pathways connects more clearly with adaptations occurring in other social animals. This is a narrative in which the significance of our shared biology and how it connects us to nature is more clearly emphasised.

Challenges

Our emotional connections to people, and even other animals or things around us, are a challenge to research and understand, even more so in the distant past. They are, after all, some of the most inspiring, troubling and problematic elements of our uniquely human experience. The effects of our emotional connections are often intangible. Yet, we are so sensitive to how others feel that simply being with people who care about us makes us feel relaxed, safe and happy (Armstrong et al. 2021; Marsh 2019), and their care makes us healthier and more resilient to stress (Gilbert 2021). The feelings of those around us affect us so profoundly that emotions and motivations can cascade across our social networks (Fowler and Christakis 2010). Moreover, we are even affected emotionally by the wider economic and cultural systems in which we live (Becker, Hartwich, and Haslam 2021). As such, just as our emotional connections can elevate us, they can also bring us down or debilitate us. Whilst most of us discover our greatest joy and happiness in our relationships with others, our human emotional connections also mean that we can be disabled by grief and find it almost impossible to live without loved ones. We all too often find ourselves uniquely connected to another's suffering, crushed both emotionally and physically by cruelty or the wrong type of social connection, or debilitated by isolation or loneliness (Bzdok and Dunbar 2020; Gilbert 2021; Spreng et al. 2020). This emotional sensitivity seems hard to explain within a functional evolutionary framework, and is rarely acknowledged in broader society. Yet, far from a fault, it is also an essential part of human experience. Just living life as a human being, with the breadth of our emotional experience and all our emotional sensitivities and vulnerabilities, prompts us to question why we feel the way that we do, how far back these feelings go, and why they might even have been important for our survival.

We face a number of hurdles in building up a picture of the key developments in the complexity of human emotional connections. Firstly, we need to draw on the often-scanty material record left behind by our many different human relatives, a record that is not without constraints and issues. Secondly, we will need to navigate a challenging area of research lying between commonly accepted disciplines and, lastly and perhaps most importantly, to overcome our own assumptions and biases. In bringing the material record to bear on the guestion of how our social emotions evolved, we will be disappointed if we expect some prehistoric Pompeii, or an obvious link between how people behaved and their emotional motivations. The further back we go in time, the less archaeological evidence is preserved, and the more difficult it becomes to interpret. Like fishing in ever deeper waters, further from the surface there is less to find and, what's more, we often come across unusual things that we do not really expect. The archaeological record of the Palaeolithic, for example, only starts with the earliest stone tools around 3.5 million years ago, and most of our archaeological record is made up of these highly durable stone tools, with the fortunate addition of some fossilised animal or, occasionally, human bones. Evidence for things like art or mortuary practices, or even the full range of the types of resources that people were hunting, gathering and eating, are extremely rare, and are often surprising in form. Some of the earliest mortuary practices, for example, seem to involve depositing bodies in particular places, including caves. Quite why remains something of an enigma (Pettitt 2010). We can only look with a certain amount of jealousy at the often-predictable results, large sample sizes and statistical confidence seen in many other areas of science, such as modern psychological studies.

More than this, what we do find may not be easy to interpret. The archaeological record gives us, at best, an indication of how people behaved in the past. How they felt is something that we have to infer, and rarely is this ever with any confidence when we are dealing with single cases. What people do is influenced by far more than simply their emotional capacities. Rather than expecting to find evidence that tells us with any certainty how any single individual might have felt, we must look instead for changing patterns of behaviours and what that can tell us about how emotional capacities were evolving and emerging, much as we might take the same approach to other areas of cognitive evolution (Wynn and Coolidge 2016). As we shall see in Chapter 2, the archaeological record for recovery from illness and injury, demonstrating probable care from others, is a good example. We cannot possibly be sure that someone was not cared for through some calculating motivations on the part of someone else who might possibly have wanted them to survive some injury for their own selfish reasons. However, when we see a pattern of many cases of care consistently appearing across long periods of time we can begin to reasonably infer the importance of evolved emotional tendencies to respond to others distress. We have to build an understanding by focusing on the patterns that tell us about how emotional capacities may have changed, and leave what any one person in the past actually felt to speculation. Of course, we cannot help but imagine how any individual might have felt suffering some severe injury and being cared for by those around them in the most difficult of circumstances but, when it comes to making inferences about how emotional capacities evolved, we will be limited to considering the patterns of broad scale change.

There are other, perhaps even more important constraints on what evidence is available, and these, ironically, result from our evolved tendencies themselves. Because we have evolved to pay the greatest attention to the types of things which might present a danger to us – violence or conflict, for example – these elements of our distant past also attract the far greatest attention (Soroka, Fournier, and Nir 2019). Tilley commented, for example, that the main publications about a brain injury in the Saint-Césaire Neanderthal focus almost exclusively on how this injury may have been the product of interpersonal violence, with almost no reference to the weeks or months of survival from injury, which strongly suggests care from others (Tilley 2015). Most of us have an image of Neanderthals as being brutish, competitive and violent, even though, as we shall see in Chapter 8, the evidence for interpersonal violence is quite scanty (with very few relatively clear cases) compared to that for lengthy and extensive interpersonal care (Spikins et al. 2019). All too often, it is those scant examples of violence that attract the most attention, both academic and public. The often-overlooked archaeological evidence for caring, supportive or sensitive behaviours will take a certain amount of uncovering.

A natural negativity bias may have made sense in a far-distant evolutionary world, where being particularly alert to the dangers posed by any possible predator or dangerous situation was critical to survival. However, basing our understanding of who we are on our intuition about what the past ought to have been like is a risky business. Because of this bias, the behaviours of the small numbers of others who are callous or cruel most attract our attention and give us the impression of an innate aggressiveness to human nature despite most of us being remarkably altruistic (Marsh 2019). A mythical violent or selfish past can be part of the assumptions we make when we create societies that bring out our worst selves and do not cater for either the better, more caring and more tolerant part or natures, or our sensitivities.

The archaeological evidence is only half of the story. Without an understanding of the biological basis of how hormones influence our emotional motivations, and the cognitive or social psychology of behaviours set within an evolutionary context, none of what we might find makes sense. We will also have to draw on insights from many different disciplines if we are to understand the process through which our evolved emotional capacities emerged. We need to understand what happens in the mind of an early human as they perceive and respond to others' suffering, how hormones and their evolutionary history influence what we do, what the evidence from fossil hominins means for the nature of changes, and the ways in which ecological circumstances drive species along different evolutionary branches. This type of interdisciplinary research is always challenging. As academics, we tend to be encouraged to stay within our disciplinary boundaries and become ever more specialised in a single area. The patterns and processes occurring in the past, from which our evolved emotional capacities emerged, did not happen in one neatly defined realm, however. From the biology of hormonal responses, to cognition, to ecological changes, social relationships and even cultures, we will have to have some grasp of all of these things to make sense of the evidence.

Perhaps the most significant challenge, however, comes from within – that of overcoming our own assumptions of and preferences for what the trajectory of our evolutionary past should look like. It is all too easy to write a pleasing narrative around the evolutionary past we want to believe in, whilst the actual history behind our emotional capacities may be far more useful to us.

Most obviously, we much prefer a success story. We almost always hear of human origins through a narrative of gradual progression towards a final form, ourselves, who we see as a kind of pinnacle of evolutionary success (Scott 2010). Indeed, the idea that evolution made us perfect, and that as a species we triumphed over adversity to become uniquely successful, is so hard baked into our culture that it can be hard to see past it. Surely, we reason, we *must* be better than any human species that came before us.

Not only in physical form, intelligence and technological capacity but also in emotional capacities. The ultimate success story. More advanced than any other on the planet.

Rather than a simple progression, there is abundant evidence for a much more complex story that speaks to us less of 'success' and more of a sequence of adaptations and changes, some more random than others. Recent years have demonstrated that human evolution is far more complex than we often assume, for example. We now know that there are many more species of human, existing in a complex relationship with each other, rather than any single evolutionary lineage (Galway-Witham, Cole, and Stringer 2019). More than this, evolutionary processes themselves are much more chaotic and undirected than we often assume. Different species simply adapted by responding to constraints and opportunities in ways that brought both advantages and disadvantages, but not intrinsically 'better' or perfect forms. Rather than any step being better, there were always compromises to be made. Human brain expansion facilitated great cognitive advancements, for example, but at the cost of high energy expenditures and risks in childbirth. Bipedalism may have freed up hands and brought certain energetic advantages, but imposed stresses on the spine. The same possibilities, constraints, advantages and disadvantages are true of how social emotions emerge. Shame or guilt may motivate more moral behaviour, for example, but can also come at a price. Shame, in particular, can have lasting negative effects on wellbeing (Longe et al. 2010). Moreover, certain changes or adaptations are often part and parcel of other developments, 'hangers on' in genetic terms, or simply made little difference. A simple story of evolution as a 'better' form winning out over others, or anything being 'perfectly evolved', is more myth than reality. Only by understanding the complexity of branches and compromises can we move away from our perhaps rather colonially inspired narratives of superiority and inferiority, and of anatomically modern humans (henceforth 'modern humans'), our own species, as naturally somehow exceptional. Even using the term 'modern human' for our own species is problematic, as it seems to imply a certain superiority. We may now be the only such surviving species but others to which this term could equally apply were our contemporaries for tens of thousands of years. There is, however, no better option that everyone understands.

The often chaotic and non-directional nature of evolutionary processes is perhaps even more significant to bear in mind when considering our emotions than any other human capacity. In the field of emotions, chance factors and the vagaries of circumstances play an important role in how capacities evolve and, moreover, compromises are rife. As we shall see, our evolved emotional capacities make us social, in the sense of being highly sensitive to each other's feelings, and highly responsive to culture, but also vulnerable, desperate for recognition, debilitated by grief, and made ill with loneliness. Our acute social sensitivity can be an advantage to collaboration, but also a vulnerability where we grasp at attention or follow a herd going in perhaps the wrong direction.

To find a more nuanced and more interesting explanation for the role our emotional connections played in making us who we are, we may need to let go of the comfort and satisfaction that come with believing we are some kind of pinnacle of a process of increasing perfection. This may not be a neat story. Nonetheless, that our shared human capacities for remarkable generosity, sharing, tolerance and altruism came about through imperfect responses, compromises and changes in direction, may make them even more remarkable.

Structure

We address different types of human emotional connection across the three parts of the volume. In the first two parts, we focus particularly on two suites of emotional capacities: in Part 1, those particularly focused on our emotional connections within groups, particularly our generosity and compassion for close kin and group members and increasing importance of trust and social reputation; and, in Part 2, those emotional connections driven through tolerance, sensitivity and connection to people outside of our local or family circle. These two distinct areas naturally lead to a focus on two key transitional periods in human origins. The first key transition, explored in Part 1, around the time of the origins of the genus after 2 million years ago, coincides with new types of collaboration based on sharing and caring behaviours within groups. This may be the time period when typically human generosity and compassion emerged, with implications for the significance of trust, and for broader areas of social relationships and cognition. More in-depth emotional connections emerging at this time will have brought with them increased pain at others' suffering, and concern for group wellbeing. The second key transition, explored in Part 2, is that of the emergence of our own species after 300,000 years ago, coinciding with evidence for regional connections between groups, based on new types of tolerance and the maintenance of friendships across large regions. This may be the time period when typically human needs for connection and belonging emerged, alongside capacities to form large-scale social networks, as well as sensitivities and vulnerabilities to emotional stresses and loneliness. In each of these two parts, we start with the evolutionary basis for key traits, move to archaeological evidence, and then consider the implication for our current interpretations and wider significance. In Part 3, we explore differing branches of emotional dispositions, the emotional lives of our close cousins, the Neanderthals, and how the differences between us may be explained by alternative, though different but equal, evolved emotional trajectories. Lastly, we consider why a reappraisal of the significance of our most human emotional capacities may be important for our understanding of human origins and beyond.

A new narrative may reveal not only the significance of previously disregarded elements of past human lives, but also new perspectives on ourselves.

References

- Anderson, Kay J. 2019. 'Modern Ontologies of the "More-than-Animal" Human: Provincialising Humanism for the Present Day.' In: Martin Porr and Jacqueline Matthews (eds.) Interrogating Human Origins: Decolonisation and the Deep Human Past: 56–71. Routledge.
- Armstrong, Benjamin F., Jonas P. Nitschke, Uliana Bilash, and David C. Zuroff. 2021. 'An Affect in Its Own Right: Investigating the Relationship of Social Safeness with Positive and Negative Affect.' *Personality and Individual Differences* 168: 1–9.
- Athreya, Sheela, R. Rogers Ackermann, Martin Porr, and Jaqueline Mathews.
 2019. 'Colonialism and Narratives of Human Origins in Asia and Africa.' In:
 Martin Porr and Jacqueline Matthews (eds.) *Interrogating Human Origins: Decolonisation and the Deep Human Past*: 72–95. Routledge.
- Becker, Julia C., Lea Hartwich, and S. Alexander Haslam. 2021. 'Neoliberalism Can Reduce Well-Being by Promoting a Sense of Social Disconnection, Competition, and Loneliness.' *The British Journal of Social Psychology* 60 (3): 947–65.
- Bzdok, Danilo, and Robin I. M. Dunbar. 2020. 'The Neurobiology of Social Distance'. *Trends in Cognitive Sciences* 24 (9): 717–33.
- Coward, Fiona. 2016. 'Scaling Up: Material Culture as Scaffold for the Social Brain.' Quaternary International: The Journal of the International Union for Quaternary Research 405 (A): 78–90.
- Darwin, Charles. 1872. *The Expression of the Emotions in Man and Animals*. Edited by Francis Darwin. John Murray.
- de Waal, Frans B. M. 2008. 'Putting the Altruism Back into Altruism: The Evolution of Empathy.' *Annual Review of Psychology* 59 (1): 279–300.
- Dunbar, Robin. I. M. 2003. 'The Social Brain: Mind, Language, and Society in Evolutionary Perspective.' Annual Review of Anthropology 32 (October): 163–81.
- Dunbar, Robin. I. M. 2018. 'The Anatomy of Friendship.' *Trends in Cognitive Sciences* 22 (1): 32–51.
- Fowler, James H., and Nicholas A. Christakis. 2010. 'Cooperative Behavior Cascades in Human Social Networks.' *Proceedings of the National Academy of Sciences of the United States of America* 107 (12): 5334–38.

- Galway-Witham, Julia, James Cole, and Chris Stringer. 2019. 'Aspects of Human Physical and Behavioural Evolution during the Last 1 Million Years'. *Journal of Quaternary Science* 34 (6): 355–78.
- Gilbert, Paul. 2021. 'Creating a Compassionate World: Addressing the Conflicts Between Sharing and Caring Versus Controlling and Holding Evolved Strategies.' *Frontiers in Psychology* 11: 3572.
- Hrdy, Sarah Blaffer, and Judith M. Burkart. 2020. 'The Emergence of Emotionally Modern Humans: Implications for Language and Learning.' Philosophical Transactions of the Royal Society of London. Series B, Biological Sciences 375 (1803): 20190499.
- Langley, Michelle C. 2020. 'Space to Play: Identifying Children's Sites in the Pleistocene Archaeological Record'. *Evolutionary Human Sciences* 2: e41. DOI: https://doi.org/10.1017/ehs.2020.29.
- Longe, Olivia, Frances A. Maratos, Paul Gilbert, Gaynor Evans, Faye Volker, Helen Rockliff, and Gina Rippon. 2010. 'Having a Word with Yourself: Neural Correlates of Self-Criticism and Self-Reassurance'. *NeuroImage* 49 (2): 1849–56.
- Lyons, Natasha, and Kisha Supernant. 2020. 'Introduction to an Archaeology of the Heart.' In: Archaeologies of the Heart: 1–19. Springer.
- Marsh, Abigail A. 2019. 'The Caring Continuum: Evolved Hormonal and Proximal Mechanisms Explain Prosocial and Antisocial Extremes.' *Annual Review of Psychology* 70: 347–71.
- Overmann, Karenleigh A., and Frederick L. Coolidge. 2019. *Squeezing Minds From Stones: Cognitive Archaeology and the Evolution of the Human Mind.* New York: Oxford University Press.
- Overmann, Karenleigh A., and Thomas Wynn. 2019. 'On Tools Making Minds: An Archaeological Perspective on Human Cognitive Evolution.' *Journal of Cognition and Culture* 19 (1–2): 39–58. DOI: https://doi.org /10.1163/15685373-12340047.
- Pettitt, Paul. 2010. *The Palaeolithic Origins of Human Burial*. London: Routledge.
- Pettitt, Paul. 2018. 'Hominin Evolutionary Thanatology from the Mortuary to Funerary Realm: The Palaeoanthropological Bridge between Chemistry and Culture'. *Philosophical Transactions of the Royal Society of London. Series B, Biological Sciences* 373 (1754).
- Pettitt, Paul, and James R. Anderson. 2019. 'Primate Thanatology and Hominoid Mortuary Archeology.' *Primates; Journal of Primatology* 61: 9–19.

- Porr, Martin, and Jacqueline M. Matthews. 2019. 'Interrogating and Decolonising the Deep Human Past.' In: Martin Porr and Jacqueline Matthews (eds.) Interrogating Human Origins: Decolonisation and the Deep Human Past: 3–32. Routledge.
- Scott, Monique. 2010. 'The Pleasures and Pitfalls of Teaching Human Evolution in the Museum.' *Evolution: Education and Outreach* 3 (3): 403–9.
- Soroka, Stuart, Patrick Fournier, and Lilach Nir. 2019. 'Cross-National Evidence of a Negativity Bias in Psychophysiological Reactions to News.' *Proceedings of the National Academy of Sciences of the United States of America* 116 (38): 18888–92.
- Spikins, Penny, Andy Needham, Barry Wright, Calvin Dytham, Maurizio Gatta, and Gail Hitchens. 2019. 'Living to Fight Another Day: The Ecological and Evolutionary Significance of Neanderthal Healthcare'. *Quaternary Science Reviews* 217: 98–118.
- Spreng, R. Nathan, Emile Dimas, Laetitia Mwilambwe-Tshilobo, Alain Dagher, Philipp Koellinger, Gideon Nave, Anthony Ong, et al. 2020. 'The Default Network of the Human Brain Is Associated with Perceived Social Isolation.' *Nature Communications* 11 (1): 6393.
- Stade, Cory, and Clive Gamble. 2019. 'In Three Minds: Extending Cognitive Archaeology with the Social Brain.' In: Karenleigh A. Overmann and Frederick L. Coolidge (eds.) Squeezing Minds from Stones: Cognitive Archaeology and the Evolution of the Human Mind: 319–31. Oxford: Oxford University Press.
- Sterling, Kathleen. 2015. 'Black Feminist Theory in Prehistory'. *Archaeologies* 11 (1): 93–120.
- Tarlow, Sarah. 2012. 'The Archaeology of Emotion and Affect.' Annual Review of Anthropology 41 (1): 169–85.
- Tilley, Lorna. 2015. Theory and Practice in the Bioarchaeology of Care. Springer.
- Wright, Barry, Penny Spikins, and Hannah Pearson. 2020. 'Should Autism Spectrum Conditions Be Characterised in a More Positive Way in Our Modern World?' *Medicina* 56 (5).
- Wynn, Thomas, and Frederick L. Coolidge. 2016. *Cognitive Models in Palaeolithic Archaeology*. New York: Oxford University Press.

Part 1 Compassion, Generosity and Trust

In this part of the volume, Part 1, we consider how and why our remarkably strong emotional bonds and tendencies to altruism within close-knit families and groups emerged. We begin in Chapter 1 with the evolutionary basis for our human capacities for empathy, compassion and generosity, before continuing in Chapter 2 to consider the archaeological evidence for caring behaviours for vulnerable group members. In Chapter 3, we consider the significance of increasing pressures to be trustworthy and to develop a positive social reputation, as well as the role of reputation in fostering human cognitive diversity. We particularly focus our attention on key changes taking place early in our evolutionary history with the emergence of the genus *Homo* after 2 million years ago.

Why do we have such strong attachments to our loved ones? What makes us so willing to help out the vulnerable? And how important has our capacity for compassion been to our evolutionary history?

CHAPTER I

The Evolutionary Basis for Human Empathy, Compassion and Generosity

Abstract

How did we come to care so much for our loved ones, and to respond so readily to those in need?

If we look around at the types of empathy and emotional connections in other animals, we can gain some insight into the basic building blocks of our empathy, compassion and generosity. Studies of helping behaviour in other species can provide us with some important insights, for example. If we go back to basic roots as mammals we can see that this evolutionary history has formed the basis for our capacities for empathy, stemming from a need to respond to vulnerable young. However, human empathy, compassion and generosity is certainly more complex. This is where studies of our nearest living relatives, chimpanzees, provide insights into more complex capacities to share and to respond to others distress, as well as a certain social astuteness that is likely to have characterised the emotional capacities of our common ancestor living about 7 to 8 million years ago.

(Abstract continued on next page)

How to cite this book chapter:

Spikins, P., 2022. *Hidden Depths: the origins of human connection*. Pp. 17–70. York: White Rose University Press. DOI: https://doi.org/10.22599/HiddenDepths.b. License: CC BY-NC 4.0

(Abstract continued from previous page)

What happened after our split with other primates? How our emotional capacities evolved after our lineage split with other apes is a challenging question. Here animal comparisons reveal a certain paradox. Some far more distantly related animals demonstrate a more human-like altruism and compassion than those that are most closely related to us, such as demonstrating a certain willingness to collaboratively care for offspring, or to care for vulnerable injured adults, for example. Understanding what prompted these kinds of changes in human ancestors who came after our split with the ancestors of chimpanzees demands considering how different species find the best ways of adapting to the ecological and social environments, and how this affects their emotional reactions to each other.

Explaining the depth and breadth of our emotional connections to others remains a challenge. Building up our understanding of how and why human emotional motivations towards generosity and compassion emerged over the last few million years also depends on archaeological evidence of when helping and compassionate behaviours emerged, and why they became important, which is the focus of Chapter 2.



Figure 1.1: Family of Common Marmosets. Common marmosets – both male and female caring for the two small infants. Francesco Veronesi, CC BY-SA 2.0 via Wikimedia Commons: https://commons.wikimedia.org /wiki/File:Family_of_Common_Marmoset_-_REGUA_-_Brazil_MG_9480 _(12930855765).jpg.

Introduction

Sometimes animals surprise us by doing something that seems uncannily human-like.

Marmosets (South American monkeys of the family Callitrichidae) are tiny, weighing only around 300–400g, and though they are primates they look entirely unlike humans, perhaps even a little more like squirrels. However, like humans they form pair bonds, and collaborate in childcare (Figure 1.1). Moreover, experimental research has shown that, given a chance to help others to reach a food treat, even if they know they do not get one themselves, marmosets will commonly put a lever to get food for others (Burkart et al. 2007). They will even resist the temptation to eat food whilst they wait for others to arrive to share.

Such a strength of emotional connection, seen through apparent acts of compassion or generosity, seems to resonate with our own feelings towards those we care about. However, seeing this kind of altruism outside of our own species can raise more questions than answers. Willing generosity to others in their group, and a response to their distress or needs, occurs in many species unrelated to humans, whilst those nearest to us are not necessarily the most altruistic. Whilst our nearest relatives, chimpanzees (members of the genus *Pan*, including common chimpanzees, *Pan troglodytes*, and bonobos, *Pan paniscus*), are without doubt the most socially intelligent of other animal species, they are not the most like humans in terms of generosity and compassion. Tiny marmosets are far more likely to be generous to others. Moreover, entirely unrelated mammals such as lions or wolves seem most similar to ourselves in their tendencies to take risks on others' behalves, care for each other or share food.

What can we learn from other animals about the biology of human generosity and compassion? What types of selection pressures may have led to the emergence of our own capacities to be compassionate or generous?

To begin to address this question, we first look at *what happens in our brains when we feel empathy, compassion and a willingness to help others*. Simply possessing a capacity for empathy and altruistic motivation does not, of course, provide any guarantee that we will apply those in practice. There are many reasons why any particular person, in any particular time or place, may feel a sense of empathy or compassion or may or may not reach out to help others.

Our experience through childhood can provide important insight into how our altruistic motivations develop, with potential significance for understanding of our own evolutionary history. The constructive helping that we see in the collaborative childcare demonstrated by marmosets is relatively complex compared to simpler emotional reactions to others' distress.

Understanding the situations in which emotional motivations to help others may have been advantageous helps to situate human evolutionary change within a wider evolutionary context. Comparisons with other primates and with more distantly related but highly collaborative species such as social carnivores provide further insights into the selective pressures acting on human emotional motivations towards others.

How do we respond to another's distress? The neurobiology of compassion

Empathy

We rarely pause to think about what actually happens in our minds when we reach out to console someone or respond to another's distress. In fact, if we try to search inwards to understand exactly what sort of processes or feelings are involved, it becomes almost impossible to gain any kind of clarity. A whole series of feelings, thoughts, assumptions and levels of emotional awareness are involved in enabling us simply to reach out and touch someone who seems distressed, but they happen so quickly and intuitively that we are rarely aware of them.

At the root of our emotional connection to others is empathy. We feel empathy for example when we sense a friend is upset or in trouble and might, for example, say that we *feel for them*. Empathy tends to be associated with our response to distressing feelings (as when, for example, we say we 'feel another's pain' or when we sense someone is afraid). However, we can also feel empathy for pleasurable and positive feelings, as is the case with *empathetic joy*. In a fundamental way, our capacity to empathise with others' feelings links people emotionally.

Whilst we often think of human empathy as elevating us above other animals, our empathy or ability to understand and share another's feelings is shared with many other social animals. The origins of our capacity to connect to others' feelings may even be ancient. Many people speculate that some level of sensing how others feel may even date as far back as 300 million years ago, with the first examples of animals who nurtured living young. Fossils of lizard-like creatures found in Canada, for example, appear to show an adult protectively curled around its young (Maddin, Mann, and Hebert 2019), behaviours that would eventually be seen in birds and mammals. It was amongst the ancestors of modern mammals, hamster-like cynodonts living around 250 million years ago, however, that a more pronounced infant dependence and maternal willingness to respond to the vulnerability and distress of their infant formed the basis of mammalian empathy (Brethel-Haurwitz et al. 2017; Marsh 2019). The brain structures and hormonal responses that allow us to sense others' feelings are common across all mammals (Feldman 2017).

The evolutionary reasons why mammals of all species feel empathy, particularly for their young, are well understood. Mammals are warm-blooded and typically give birth to live young, who are born vulnerable and immature and depending on their mothers for care (Marsh 2019; Snowdon 2011). This dependency means that, from rats to dolphins to horses, mammals *need* to be highly sensitive to the feelings and needs of their infants to pass on their own genes. Moreover, infants themselves develop a strong sense of attachment to caregivers, which influences their emotional relationships later in life (discussed in Part 3). Quite simply, those mothers who were best at detecting distress in their offspring were more likely to respond to their needs, perhaps a little quicker to provide them with food or warmth, for example, and were therefore more successful as parents, better able to raise healthy young. Infants who were better at eliciting support were themselves more likely to survive.

Although there are many complex social and cultural processes that influence how we react to other people around us, there are still signs of the biological basis of our empathetic and caring responses. As infants we intuitively begin to willingly act altruistically from as young as one and a half to two years of age, regardless of culture (Tomasello 2014; Warneken and Tomasello 2007). We are highly tuned to others' emotions, and our capacities to identify fearful faces at only seven months old are related to later altruistic tendencies from 14 months onwards (Grossmann, Missana, and Krol 2018). As adults, common human acts of altruism towards strangers such as giving to charity or donating blood have an intuitive emotional basis rather than being calculated responses (Marsh 2019). Moreover, those of us with a greater density of oxytocin receptors, and so more responsive to the action of this important bonding hormone, are more likely to carry out extraordinary acts of altruism, such as donating a kidney to a stranger (Brethel-Haurwitz et al. 2017).

What seems a relatively straightforward maternal response to distress in young has formed the neurological and hormonal basis from which our empathy in a whole range of other situations has evolved (Decety et al. 2012). Of course, some mammals only respond empathetically to their own infants and not to other infants or other individuals. However, social mammals who depend on collaboration to survive, such as social carnivores, show a similar empathetic response to closely related adults in their group who are injured or who need food. Collaborative mammals respond not only to their own young but to the young of other parents, collaborating in infant care (Decety et al. 2016; De Waal and Preston 2017; Frank and Linsenmair 2017; Kokko, Johnstone, and Wright 2002). Much of the complex collaboration in highly social mammals depends on being able to sense how others feel and respond by helping them appropriately (Decety et al. 2016).

The neurobiology of human empathy links our responses to this shared mammalian heritage. The same brain areas that are responsible for attending to vulnerable infants and are common to mammals as a whole have been co-opted in human empathy (Decety 2015; Decety et al. 2012; Panksepp and Panksepp 2013). There are many things that mark humans as distinctive. For humans, however, our empathetic responses can be triggered in a far wider range of situations than in any other animal, from our response to seeing photographs of our babies to our response to accounts of people in need. Nonetheless, our mind responds with the same brain regions (conserved neural circuits connecting brainstem, basal ganglia, insula and orbitofrontal cortex) and with a similar system of hormones as that in other animals (Decety 2015; Decety et al. 2012; Tousignant, Eugène, and Jackson 2017). Neuropeptides such as oxytocin and dopamine play particularly important roles (Madden and Clutton-Brock 2011). Oxytocin regulates lactation and maternal infant bonding in mammals as a whole, as well as some social behaviours in adults, such as teaching in meerkats and food sharing with non-kin in chimpanzees (Madden and Clutton-Brock 2011; Wittig et al. 2014). However, in humans this same hormone also plays a role in generosity, trust and altruism between non-related humans (Barraza and Zak 2009; Baumgartner et al. 2008; Kosfeld et al. 2005; Zak, Stanton, and Ahmadi 2007). Higher levels of oxytocin, in turn, have a positive effect on health (Gouin et al. 2010). Whilst oxytocin is a good example, other hormones are, of course, also important. Vasopressin plays an important role in caring behaviours, and dopamine drives reward-seeking behaviour that can be important in fostering repeated helping behaviours (Marsh 2019), as discussed in more detail in Chapter 6.

We would, of course, be wrong to see human empathy as *simply* about inherited neurobiology and hormonal responses. We know that our emotional responses to people around us, and our decisions to respond to others' distress or to act in generous ways, are far more complex than our biology. We are influenced by our moral judgements about others (Decety et al. 2012), our strength of trust or emotional commitment to them (explored in Chapter 3), and even wider social and cultural norms and assumptions (Becker, Hartwich, and Haslam 2021), as well as our conscious choices and decision-making. Nonetheless, our biology, and our involved capacities deriving from our distant evolutionary past, still play an important and often overlooked role in how we feel about other people and, in turn, how we behave. Moreover, the relationship between biology and culture is a complex one. As discussed in Part 2, our sensitivity to social and cultural context itself has a biological element, with this sensitivity an important way in which our minds can be primed for survival in caring or competitive contexts.

From empathy to constructive help

Empathy alone does not necessarily motivate any specific behaviour. Rather, it is only through a sequence of often complex feelings and thoughts that we can empathetically respond to others' needs. Through empathy we identify how others feel and, in some cases, our motivations to help them translate into compassion (Gilbert 2015; Goetz, Keltner, and Simon-Thomas 2010), whilst deciding *what* to do may involve many higher-level processes (Decety et al. 2012; Marsh 2019).

A lot goes on in our minds when we sense someone else's fear, distress or needs and respond to them. From feeling an empathetic response to constructively helping someone involves several levels of neurological processing (see Figure 1.2 and, for a fuller explanation, Decety et al. 2016). We identify someone's emotional distress according to factors such as our own

 helping (leads to reduced emotional distress, and future helping)

 motivation to help (moderated by judgement of costs and consequences)

 empathy (influenced by emotional experience and resilience)

 perception (feeling of distress influenced by context)

Figure 1.2: Illustration of emotional and cognitive responses leading from empathy to helping behaviour. Penny Spikins, CC BY-NC 4.0.

experience, our interpretation of their gestures or expressions, and our social context. This can then lead to a change in our own emotional state, often under the influence of a hormonal response such as that directed by oxytocin release, towards a motivation to help. This can then lead to the action of helping, depending on our cognitive appraisal of the circumstance and whether helping is constructive. Helping behaviours can lead to a reduction in our emotional stress (we feel better), a hormonal response (or 'warm glow'), or a sense of reward or achievement (under the control of dopamine), which leads to a reinforcement of helping.

Whilst we all share common inherited capacities to empathise and respond to others' needs, these several levels of response are also differently affected by our immediate context, past experience and individual differences. These include inherited differences (such as in oxytocin receptor densities; Marsh 2019), our immediate intimate social environment and the extent to which this has fostered a sense of security and trust (discussed further in Part 2), and the attitudes of our surrounding culture and our individual beliefs. While most of us respond intuitively as infants when people need help, our different cultures guide how we behave as adults and whether or not we squash our intuitive empathetic responses (Rajhans et al. 2016). Most of us help out someone when we 'warm to them', when we feel we can, and when we feel that their distress is genuine and undeserved, but none of us responds to the distress of vulnerability all of the time.

There are times in everyone's lives when we fail to be compassionate to others around us. This is not just because stress, anxiety or depression can hamper our abilities to connect emotionally to others. Though we cannot remember it, we have all experienced a time as infants before we developed our capacity to respond compassionately to others. Whilst our journey from infancy to adulthood cannot be taken as a model for our evolutionary journey as humans from a distant mammalian past, it does give us some insight into potential stages in our abilities to connect to others' feelings and respond to them.

Growing into our empathy: progressively complex responses through childhood development

If we could only remember our infancy better than we do, how we felt when we were babies and infants might give us a fascinating insight into different stages in human emotional connections to others and capacities to reach out and help.

As babies, we all start life at the simplest level of empathy – capable simply of emotional sharing, but nothing more complex. Emotional sharing or emotional contagion is the simplest element of empathy. Emotional sharing is driven by a sense of another's emotions through an association with a representation built on our own experience – the perception-action mechanism or PAM (De Waal and Preston 2017). As human babies, we show emotional contagion when we respond to hearing the cries of other babies by crying ourselves and illustrate a basic element of empathetic capacity in doing so. However, whilst this capacity illustrates a certain sensitivity to the feelings of others, simply sharing others' feelings is neither true empathy nor of constructive help. For example, when a peer is distressed monkeys display emotional contagion by screaming in turn in excitement (de Waal 2008). Whilst this emotional sharing is the basis of our emotional connection to those around us, it is not necessarily actively helping the individual in distress. In fact, in the case of the screaming monkeys, behaviours prompted simply by emotional contagion may actually make the distress worse - screaming alongside an individual in distress is not necessarily helpful and monkeys may even react by jumping on the distressed individual. A room of crying babies demonstrates a certain sensitivity, but, as many of us may have experienced, generally makes everyone, from the adults to the babies themselves, feel worse.

Thankfully, we quickly progress during infancy to more sophisticated levels of emotional connection. Differing levels of empathetic response are often thought of in terms of increasingly complex 'shells' – from the simplest *emotional contagion* to *empathic concern* and *consolation* and an integration with higher-level cognitive functions leading to more complex *perspectivetaking and targeted helping* (Figure 1.3; for a discussion of differing levels of empathy, see De Waal and Preston 2017).

Empathetic concern and consolation are somewhat more cognitively complex and involve an ability to withstand both our own emotional reaction (our *emotional* or *affective empathy*) and that of others without being overwhelmed and to respond appropriately. By the time we are one year old, we are able to respond with empathetic concern and show some attempts at



Figure 1.3: Levels (or shells) of empathetic abilities we experience from our earliest infancy to later childhood, and share with some other social animals. Penny Spikins, CC BY-NC 4.0.

consolation. Apparently cute attempts by one-year-olds to provide some emotional support through touch or sympathy illustrate quite a complex advance in their emotional skills.

Consolation may seem a relatively simple form of compassionate behaviour towards others; however, even this ability tends to be restricted to highly social mammals. Elephants, for example, respond to those who are in distress with physical contact and vocalisation (Plotnik and de Waal 2014). Wolves (Canis lupus) appear to 'feel for' the losers in a conflict, even if they were 'bystanders' and not involved, and console them through behaviours such as body contact, play or social licking (Palagi and Cordoni 2009). Patterns of consolation are widely recorded in apes, who 'hug' the losers of conflicts (Romero, Castellanos, and de Waal 2010). Bonobos (pygmy chimpanzees), in particular, seem notably attuned to others' distress and willing to respond with gestures of comfort (Clay and de Waal 2013); see Chapter 7. These types of sensitivity to others' feelings and capacity to 'reach out', physically calm distress and diffuse social tensions, with consolation in primates being shown to reduce anxiety (as seen in scratching) and heart rate (Aureli, Preston, and de Waal 1999; De Waal and Preston 2017; Fraser, Stahl, and Aureli 2008). Highly social animals that depend on each other's help to survive tend to show greatest tendencies to respond to others in the group, and to be the most affiliative and affectionate to each other (Snowdon 2011). Pair-bonded marmosets are often found sitting with their tails twined together, and frequently turn to each other for affection and a sense of security. Though we tend to think of social carnivores like wolves, lions (Panthera leo) or hyenas (members of the family Hyaenidae) as fierce (and they certainly may be so towards us), they are highly affiliative and affectionate amongst themselves even as adults. That they feel a pleasurable sense of contentment at this affection towards each other, and also crave closeness and strong affection of bonds, keeps them together as a cohesive group. This same reassurance of emotionally sensitive touch is equally important to us (Suvilehto et al. 2019). Though we like to feel that, as humans, we are exceptional, much of the biology of our consolation behaviours connects us to other social animals.

A reassuring touch is helpful but what about actual practical help? More complex cognitive appraisal (more complex thinking processes) is needed to move from empathy to more constructive compassionate action that goes beyond reassurance. This involves *empathetic targeted helping*. Empathetic targeted helping may be something we do every day in the smallest of ways when we open a door for someone, help them with something heavy, or the slightest of everyday actions. However, quite complex emotional and cognitive abilities underlie these behaviours. Typically, from around one to two years old we will start to be willing and able to help constructively (Vaish, Carpenter, and Tomasello 2009). In order to actively assist someone, we often need to place ourselves mentally 'in their shoes' (*cognitive empathy* or *perspective-taking*) and formulate an appraisal of what might help. We might, for example, notice that something is out of someone's reach and get it for them.

Targeted helping is somewhat rarer than consolation in the animal kingdom but is not unique to humans. Highly social animals will often respond to explicit pleas for help, such as responding to begging for food. Active response to distress has been recorded in several highly social mammals such as dolphins, wolves, elephants (members of the family Elephantidae) and rats (members of the genus Rattus) (Pérez-Manrique and Gomila 2017). Provisioning of ill or injured adults has also been recorded in a range of animals including mongoose (Helogale parvula) (Rasa 1983) and otters (Pteronura brasiliensis) (Davenport 2010). Social carnivores have even been known to provision ill or injured individuals with food for some considerable time, with a case of a wounded lioness being provisioned by others for nine months (Hart 2011; Schaller 2009). Behaviours that help are often more instinctive than explicitly thought through - tending wounds, for example, is a common extension of grooming behaviour that improves healing (Hart 2011). Provisioning of food to ill and injured peers or attending to their wounds may be an extension of the type of care typically given to vulnerable infants but nonetheless may significantly improve their chance of survival

Sometimes a response to distress appears to involve a more clearly explicit appraisal of the situation and of what might help. Chimpanzees, for example, will sometimes spontaneously help someone who needs something out of reach (Melis and Tomasello 2013; Warneken et al. 2007). There are reports of chimpanzees occasionally providing food for others without simply acquiescing to a demand (Boesch 1992; Pérez-Manrique and Gomila 2017). In one case, an adolescent male helped a mother to carry her infant for a period of two days when illness forced her to drop behind the group (Pruetz 2011). Dolphins (members of the family Delphinidae) will support another injured dolphin at the surface so that it can breathe, for example, and elephants will lift another elephant who has fallen or cannot stand (Douglas-Hamilton et al. 2006; Pérez-Manrique and Gomila 2017). They may understand the distressed animal's need and desire to be supported or lifted, and how they themselves can make that happen, although, of course, it is always difficult to be sure whether surrounding animals are acting in intuitive ways as if their peer were a vulnerable infant or if they truly understand the situation. Evidence for a level of appraisal of the situation nonetheless exists in some instances. Rats who have been taught how to use a lever to get a food reward will choose to free a familiar rat in distress over the opportunity to press for chocolate (Bartal, Decety, and Mason 2011). In effect, the rats are making choices about different outcomes, taking into account their emotional responses to the distress of a cage-mate as well as their cognitive appraisal of how to help. When we respond to someone who needs help, it might feel like a simple act, but even simply helping involves a sophisticated emotional attunement and motivation to help, as well as cognitive appraisal of what would be helpful.

Few of us have any idea when we first reached out to help someone else who was in distress or needed help, or when we helped others without any cues. We tend to pay particular attention when infants first start to speak, or when they show some kind of complex spatial intelligence. However, the point at which we first understand that someone else needs our help and we reach out to help them is an often-overlooked but possibly far more significant turning point in our development. That we share this turning point with other animals makes it no less remarkable.

Most of the occasions when we connect emotionally to people around us, comfort someone close to us, or share our joys or sadnesses, leave no trace. For some helping behaviours there is at least some possibility, nonetheless,

of surviving material evidence from the past, such as the remains of people who might never have recovered from their illnesses or injuries without some help from others, explored in Chapter 2. We also find material evidence for how people treat those who have died, or *mortuary practices*. A more complex relationship, however, exists between empathy and responses to death.

How does empathy for the living relate to how we treat people after death? The emotional meaning of responses to death in other animals is something that is often hotly debated. When does empathy end? Many mammals, such as dolphins, sea otters and elephants, as well as other apes, continue to express nurturing behaviour even to dead individuals (Goncalves and Biro 2018; Reggente et al. 2016). This type of behaviour is most common with deceased infants. There are well-known examples of chimpanzees at Boussou, Guinea, carrying the mummified remains of their dead infants for several weeks (Biro et al. 2010; Fashing and Nguyen 2011; Fashing et al. 2011). It is also recorded with dead adults. Apes can show distress at the death of an adult group member, particularly in the cases of traumatic death, spending time with or handling the body (Anderson, Gillies, and Lock 2010), behaviour also seen in species such as elephants (Bearzi et al. 2018; Douglas-Hamilton et al. 2006) and free-ranging dingoes (Appleby, Smith, and Jones 2013). Of course, in strict evolutionary terms, given all the costs involved in raising an infant and that there may be conditions or illnesses from which infants will recover with continued care but from which they may lose consciousness or appear to be inanimate, it may only make sense not to give up too soon.

Whilst continuing to show some signs of nurturance after death is not compassionate helping as such, it may be influenced at least in part by generalised empathetic responses to an individual who appears to be vulnerable and in need of support. Attitudes to death in other animals are nonetheless extraordinarily difficult to interpret. We cannot, after all, 'get inside their heads' to understand what they are thinking and feeling. The reactions of animals to dead members of the group illustrate some of the difficulties we have in interpreting what apparently similar behaviours expressed by animals to ourselves actually mean, or indeed what any mortuary practices in the very distant evolutionary past might have meant. It seems certainly reasonable to conclude that many animals, not only other apes and other primates but also elephants or dolphins, show a level of emotional connection to others, and are distressed by the death, and that this may reflect a sense of loss (Reggente et al. 2016). This is not the only explanation, however. Their responses may also be related to the psychological incongruity of something that is usually alive and yet is inanimate (unmoving) (Gonçalves and Biro 2018). We remain uncertain to what extent non-human animals understand what 'death' means. It is clear that the death of a close peer feels disturbing, but exactly what goes on in the minds of animals who are clearly upset is a question that remains largely unresolved. Likewise, though closely related human species to our own, such as Neanderthals, must have experienced a very similar sense of loss to our own, when far more distantly related humans deposit a body of their dead kin somewhere particular they clearly feel some sense of loss, but what that death means to is something of a complex mystery.

Disentangling evolutionary mechanisms

Why did we evolve to care *so* much? Disentangling the evolutionary basis for complex caring behaviours can be challenging.

We can be reasonably confident about some of the key processes that drive general tendencies towards altruism in humans as well as other animals (described below), even though the relative importance of different processes may not be entirely clear. However, when it comes to specific behaviours, such as reactions to the death of peers or care and provisioning of ill or injured adult group members, the selection pressures mechanisms that lead to this behaviour can be difficult to understand or disentangle. Some behaviours are strongly influenced by learning and culture. For example, chimpanzees from a particular region of Guinea have been recorded carrying around the corpses of their dead infants for some time after death, although this is only very rarely observed in other regions, suggesting that the behaviour is not just about genetic inheritance (Biro et al. 2010; Lonsdorf et al. 2020). Their distress seems to be translated into this particular behaviour because they have observed it and learnt this as the usual response, and other behaviours in chimpanzees, such as particular types of grooming or uses of tools, are similarly subject to cultural differences (Vaidyanathan 2011; Whiten et al. 1999). In other cases, it is difficult to know whether any particular behaviour has been subject to specific selection pressures for precisely that behaviour, or is part of far more general tendencies. Continued nurturance of infants, even when they appear to be inanimate, may be a behaviour that is specifically selected for. Mothers who behave in this way over long timescales have the potential to be more reproductively successful because of the cases of apparently unresponsive infants who eventually recovered. However, this behaviour might equally simply be a side effect of far more general responses to vulnerable infants, rather than specifically selected for in its own right. In the same way, care and provisioning of ill and injured group members may just be a side effect of general tendencies to help out vulnerable individuals, rather than being specifically selected for, even if this behaviour does have a notable impact on future survival, perhaps of family members, and we can construct a plausible explanation for its emergence (as discussed in Chapter 2). Our plausible evolutionary explanations do not necessarily prove that the selection pressures that we might imagine were the critical ones influencing any particular behaviour. Plausible arguments, or 'just-so' stories, without any evidence, are not necessarily correct just because they appear to make sense.

Far from being, as we often imagine, a process that leads to increasingly perfect forms, evolutionary selection pressures often create apparently strange traits or behaviours that are difficult to explain. Particularly famous amongst these is the case of the peacock's tail, created through male competition to attract females who themselves judge the quality of a potential mate on the basis of their resplendent but highly impractical tailfeathers. Male peacocks (members of the family Phasianidae), despite being rather beautiful, are very far from being well adapted to practical survival. Before he understood processes of sexual selection, Darwin found explaining the exotic and impractical plumage of the male peacock a notable challenge (Richards 2017). Whilst we understand a great deal, there are still many processes that remain an area of debate.

Why be kind? The evolutionary advantages of compassionate helping behaviours

The reasons why any animals, and we as humans, might develop extensive and in-depth emotional responses to help others have been the subject of much research in biology. It is not difficult to explain why selective pressures encourage a maternal response to infants' needs. However, we might wonder why the cost of effort on behalf of an adult could ever be an advantage, how empathy beyond that for vulnerable young might have evolved, and why this tendency is more pronounced in some species (particularly our own) than in others.

The *proximate* (or immediate) cause of helping behaviours lies, as we have seen, in the particular neurological, hormonal and cognitive capacities that govern responses to others' distress. However, the *ultimate* (or longer-term evolutionary) cause of such behaviours lies in how selective pressures affect the ways in which the emotional and cognitive capacities of different species evolve. In certain ecological and social contexts, responding to others' needs may be beneficial in an evolutionary sense, and thus these contexts exert selective pressures on existing capacities.

In different contexts, emotional motivations to help others can benefit those with such capacities in several different ways (see Table 1.1).

In many cases, helping directly improves reproductive success such as when the recipient is a close relative and, in this case, helping (or *kin-based altruism*) makes evolutionary sense as a way of safeguarding one's genes. This is the case not only in care of the young but for many social mammals who parent collaboratively or share proceeds from collaborative hunting. The benefits of helping each other in the context of a dependence on *work-ing together and sharing food* to survive places evolutionary pressures on emotional motivations and cognitive abilities to respond altruistically to other group members. Some social carnivores, such as grey wolves, not only parent and hunt collaboratively but provide for, and even defend, sick or ill group members as they would offspring (i.e. by regurgitating food; Barber-Meyer et al. 2016), as well as taking risks to defend other adult pack members (Cassidy and McIntyre 2016; Jouventin, Christen, and Dobson 2016). These kinds of behaviours (and so the proximate cognitive-emotional basis underlying them) tend to 'pay off' in the long term.

Collaborative or *mutualistic altruism* can also benefit individuals who are not closely related. In such cases, the 'costs' of helping are often rewarded in different ways such as with food that might otherwise have been impossible to

access alone. Common chimpanzees who collaborate to hunt monkeys may not be closely related (though sometimes will be); however, their efforts in collaborating 'pay off' in their share of the proceeds.

One more complex way in which helping can pay off is when favours are specifically remembered and returned at a later date, effectively following the tactic to 'help someone who has helped you before' or reciprocal altruism. Returning favours (or 'direct reciprocity') makes it possible to translate limited help in the present into help in the future, when it might be desperately needed, and to develop mutually beneficial collaboration even where the individual benefiting does not carry your genes. Reciprocity is even more cognitively complex than simply helping any individual in need, as the individuals themselves and the favours they rendered need to be remembered. However, direct reciprocity avoids 'wasting' help that might not be returned and allows pairs of individuals who are not kin to get help from each other when in need (and be prepared to provide it). This type of 'titfor-tat' reciprocity is recorded in highly social animals who can be altruistic to close peers, including coyotes (Canis latrans) (Romero and Aureli 2008), rats (Dolivo, Rutte, and Taborsky 2016) and vampire bats (member of the subfamily Desmodontinae) (Carter and Wilkinson 2015), and is particularly common in primates, as in 'tit-for-tat' grooming, for example. Favours can be remembered for several months in chimpanzees (Schino and Aureli 2010), for whom such helping, whilst limited to 'low-cost' effort, includes not only sharing food or helping instrumentally (to achieve a goal) but also in taking risks to help out others in conflicts (Engelmann, Herrmann, and Tomasello 2015). Favours need not be explicitly remembered as discrete events but rather as a pervasive influence reflecting how each partner feels about (and feels sympathy towards and wishes to help) the other. Remembering of favours, and helping in return, uses different brain circuitry and hormonal responses from caring-based altruism (Marsh 2019). As we shall see in Chapter 3, remembering favours and making judgements about the propensity of others to act in our interests is an early basis for relationships based on trust and emotional commitments to another's wellbeing.

Whilst kin-based helping, mutualistic helping and reciprocal helping are explained through evident benefits, not all helping in social animals has any direct or indirect 'pay off' in such terms. Highly social animals are sometimes emotionally motivated to help non-kin who may never help them in return.

Type of helping behaviour	Basis of behaviour	Example
Kin-based altruism	'Help your relatives'	Shared parenting in wolves
Mutualistic altruism	'Help with a task which benefits everyone'	Hunting in chimpanzees
Reciprocal altruism	'Help someone who has helped you before'	Chimpanzee returning a favour of food, grooming or defence
Generalised reciprocal altruism	'Help someone if someone has helped you'	Domestic dogs who work together

Table 1.1: Different types of helping behaviour according to evolutionary drivers.

Generalised reciprocal altruism, helping others if you yourself have been helped, was thought to be restricted to humans, but has, however, been recorded in species such as rats (Dolivo, Rutte, and Taborsky 2016), vampire bats (Carter and Wilkinson 2015) and marmosets (Burkart et al. 2007). Working dogs (Canis familiaris or Canis lupus familiaris) also tend to help each other when they themselves have been helped and without expecting any direct reward (Gfrerer and Taborsky 2017). It may be that sometimes a more generalised tendency to help others in one's group pays off by helping the survival of the whole group in contrast to others (group selection) or in less direct ways (Taborsky, Frommen, and Riehl 2016). In vampire bats, a willingness to donate blood to unrelated individuals who would otherwise starve if they were unsuccessful at finding food increases the likelihood of survival of the group in general (Carter and Wilkinson 2015). Equally, a tendency to help vulnerable group members in need may, by necessity, be so cognitively general as to be expressed in many different situations. Many different mammals adopt infants of other species, responding as if they were their own, and adult male chimpanzees have been recorded 'adopting' unrelated orphan infants, for example, with no clear benefit to themselves (Boesch et al. 2010).

At various points in our evolutionary history, any or all of the mechanisms described above will probably have had important selection pressures on human emotional motivations towards altruism. There may also be selection pressures and processes unique to humans. Sexual or mate selection

can influence the evolution of emotional capacities, for example. Generosity seems to confer advantages in finding a mate, with more generous people generally rated as physically more attractive (Zhang et al. 2014), as well as tending to have more children (Eriksson et al. 2018). There has even been speculation that selection for partner altruism became so important in our evolutionary past as to reach 'runaway' levels (where the trait is so extreme as to endanger survival; Nesse 2009). Our tendencies to heroism may, like the peacock's tail, be a price to pay for attracting a mate. As we shall see in Chapter 3, there also seem to be social benefits to being someone that others trust and having a 'good' reputation that make a tendency to compassion and generosity worthwhile in a more general social context. There may also be other complex processes at work. The evolution of human altruism may have depended on the 'policing' of cheats, for example, who might otherwise exploit naïve altruists (Egas and Riedl 2008; Fehr and Gächter 2002). Moreover, there are good arguments that culture itself plays a key role in how our emotional capacities have evolved. Humans become independent of the physiological limits of their bodies on where they survive, such as by tools or clothing or fire, by around a million years ago (Mondanaro et al. 2020) and the importance of how we learn and how we fit in has also had an important influence on how we involved (Heyes 2020). We might never entirely disentangle the relative influences of these different mechanisms, but we can at least hope to gain important insights into how these factors played a role in how we feel today and potential stages in the evolution of our caring emotions.

Animal comparisons: stages in the evolution of human empathy, compassion and generosity

Studies of animal behaviour do not just reveal interesting examples of empathy, responses to distress or helping. They can provide important insights into how human emotional motivations may have emerged.

Studies of our nearest living relatives, chimpanzees and bonobos, have been a particular focus of attention. This is not surprising as the behaviours of these apes can potentially give us important insights into the emotional capacities that our shared common ancestor, living around 7 to 8 million years ago, may have been likely to have possessed. This common ancestor is often seen as the 'starting point' of our human evolutionary journey. Whereas most studies of cognition focus particularly on chimpanzees, understanding the evolution of our emotions demands considering more distantly related animals. There are ways in which distantly related but highly interdependent animals show emotional capacities and behaviours that are more similar to humans than those of other apes, suggesting that human evolution has been more complex than any straight line we might draw between chimpanzees and ourselves.

Comparing non-human apes and humans: emotional capacities and helping behaviours of human ancestors 7 to 8 million years ago

It might seem rather odd to compare ourselves to other apes. However, such comparisons help us to understand the most significant transformations that have taken place in our own evolutionary past.

There is a certain inescapable human-like guality to some of the social relationships we see in our nearest relatives. Apes in general, and chimpanzees and bonobos in particular, are highly social animals, spending a lot of time resting and grooming each other (Figure 1.4). Grooming releases positive opiates, reaffirms alliances and helps negotiate their roles in a complex dominance hierarchy, with touch showing similar effects in humans (Suvilehto et al. 2019). Further, being part of a large and complex social group is associated with high degrees of social intelligence – you need to be socially savvy to work out how to get along (Dunbar 2003). Many of the behaviours we see in chimpanzees and bonobos that demonstrate their capacity for empathy are familiar to us – such as contagious yawning, sensitivity to others' emotions, sympathetic concern, consolation behaviours and active helping (Clay, Palagi, and de Waal 2018). Moreover, chimpanzees and bonobos are highly socially astute and intelligent, and show a remarkable cunning, demonstrating behaviours that have even been compared to those seen in human politics (de Waal 1998).

We can be reasonably confident, therefore, that a certain social astuteness, with a sensitivity to others' feelings and capacity to respond to distress, was already present in the last common ancestor between ourselves and other apes. Of course, chimpanzees and bonobos followed their own evolutionary pathway since the split between their lineage and our shared ancestor living around 7 to 8 million years ago, and many features of their thinking and



Figure 1.4: Chimpanzees grooming. Like humans, chimpanzees are intensely social creatures. Grooming releases positive opiate based hormones and is the main means by which chimpanzees and bonobos affirm and negotiate social bonds. Chi King, CC BY 3.0, via Wikimedia Commons: https://commons.wikimedia.org/wiki/File:500px_photo_(188689963).jpeg.

social relationships must have been 'derived', that is, developed, during this period of separation. Moreover, chimpanzees and bonobos followed distinct evolutionary pathways from around 2 to 3 million years ago and developed distinctive features after the split (discussed in Chapter 7). On a broad level, their shared capacities to read others' emotions and motivations, to respond to distress, and to navigate complex social worlds nonetheless give us some important insights into how our distant ancestor may have been able to think and feel.

Of course, we are also vastly different from any chimpanzee or bonobo. In many ways, comparing ourselves to non-human apes can seem rather bizarre when we possess so many emotional and social traits that seem to mark a vast gulf between ourselves and our nearest living relatives. Love, poetry, imagination, complex beliefs and ideologies, and abilities to understand abstract concepts or communicate in complex ways and understand philosophical debates are but some of the many apparently fundamental distinctions that divide us.

The marked differences between ourselves and other apes in emotional capacities and behaviours are important, however, and perhaps more interesting than the similarities. If we can take them apart into some of the key constituents, they tell us about the important transitions that must have taken place after our lineage split from other apes. In fact, whilst many of the 'golden barriers' supposedly separating humans from other apes have broken down over the past decades, it is in the realm of emotional sensitivity, empathy and altruism that we perhaps see the most marked distinctions. If we can begin to understand what transformations have taken place, and why changes in emotional capacities might have been important, our understanding of what was significant about our human evolutionary past may also change.

It seems obvious, but human motivations to help others are more in-depth and more extensive. At an intimate level, we routinely respond to the needs not only of our own infants but also our partners and families and friends. Moreover, whilst chimpanzees' infants are cared for almost solely by their mothers, fathers often play a significant role in parenting in human societies, with grandparents and wider kin, and even friends, also playing an important part. Beyond this intimate scale, we respond to the needs and feelings of friends, wider social groups and even distant strangers. Chimpanzees are predominantly self-focused, only rarely reaching out to console others, or to share food. Whilst humans have been characterised as hypercollaborators (Tomasello 2014), the rigid hierarchies of chimpanzees are based on competition, with only rare collaboration. Our emotional sensitivities to others' feelings and our level of emotional connection are also far greater. We can identify others' feelings from even the slightest of facial expressions, indicating emotions from joy and fear to bewilderment and surprise. On the other hand, chimpanzees, in particular, are far less aware of how others feel. They are less sensitive to faces and instead pay more attention to body postures (Clay, Palagi, and de Waal 2018). For chimpanzees, being powerful is more important than being sensitive. Moreover, we respond empathetically to a far greater range of situations and vulnerabilities. We respond to not only vulnerable young but also vulnerable adults we know, vulnerable adults we do not know, entirely different species (discussed in Chapter 6) and even apparently vulnerable objects that seem to need our help and nurturance (discussed in Chapter 7).

We are also far more socially astute. We identify others' motivations with remarkable accuracy from the slightest of facial expressions, and are finely tuned to others' distress (Grossmann, Missana, and Krol 2018; Marsh 2019). This astuteness combines with empathy and an understanding of others' minds to produce many apparently uniquely human feelings, such as gratitude or awe, guilt, pride or shame. Gratitude, for example, plays a key role in inspiring generous behaviour, which cascades along networks of social interactions and, moreover, makes people more emotionally resilient. Gratitude seems to be a uniquely human emotion, depending on sufficient cognitive empathy to accurately interpret whether someone has selflessly acted on our behalf. It is only late in childhood (around 11 years old) that we start to feel and express gratitude (Emmons and McCullough 2004). Gratitude is influenced by our biology (vanOyen Witvliet et al. 2018) but also profoundly affected by our sense of attachment to our caregivers (discussed in Part 2), as well our culture, experience and deliberate choices (Mendonça et al. 2018). Other complex human emotions, such as awe, are equally dependent on both emotional and cognitive capacities.

Psychological experiments have illustrated that important differences between ourselves and other apes emerge in early human childhood. Of course, we do not all develop at the same rate, and differences in our heritable sensitivities to others' distress make up the very variability on which evolutionary changes work (Marsh 2019). Nonetheless, general developmental changes are common to most of us. At only seven months old we will show attention to fearful faces, with altruistic tendencies emerging by around 14 months (Grossmann, Missana, and Krol 2018). By only two years old, we will already show strong motivations towards altruism and a willingness to help others, and, moreover, more sophisticated helping behaviour than any adult ape (Tomasello 2014; Warneken and Tomasello 2007); see Table 1.2.

How these marked differences in helping behaviours emerge through our infancy and childhood gives us some particularly useful insights into the complex relationship between social thinking skills, and emotional motivations and the potential stages through which our ancestors may have passed en route to being human. As humans, we have exceptional capacities for anticipating others' needs. Even as young infants, we are more willing to help others and far better able to anticipate the needs and goals of someone whom we wish to help. Indeed, the most obvious difference in helping that we might notice between human infants and non-human apes is that infants can give unsolicited help (without explicit cues or demands). Unsolicited help (i.e. help in response to a need but without a cue being provided) is extremely rare in apes. Apes will typically help someone reaching for an object (Warneken 2016; Warneken 2018) and chimpanzees can even, in some situations, understand another's goal and adapt their helping towards it (such as selecting the appropriate tool an individual needs for a task to give to them; Yamamoto, Humle, and Tanaka 2012). However, even chimpanzees tend to only specifically act on a cue that help is needed (Warneken 2016). Chimpanzees will, for example, (sometimes) respond to another's hunger or desire for food when they overtly beg, such as by reaching out towards the food, but not foresee that an individual may need food or give them food because they are aware that they do not have any. Human infants will, in contrast, infer what help is needed unsolicited. If someone loses something to a bully, yet remains stoic and shows no sign of distress, for example, we will want to comfort them from around 18-24 months of age, appreciating that the situation is one in which we ourselves will be likely to be upset (Vaish, Carpenter, and Tomasello 2009). By two years old, we will tend to give something to someone who is 'empty-handed' without any cue or request (Warneken 2018). Unsolicited helping of this kind demands affective empathy (an emotional response to another's situation) as well as a sophisticated level of perspective-taking. Debates exist over the extent to which non-human apes, and chimpanzees in particular, possess theory of mind (the ability to understand what another individual is thinking) (Call and Tomasello 2008). However, whether non-human apes possess a true theory of mind or not, it is clear that at one and a half to two years old we show a more sophisticated mental model than any adult ape of what others think and believe, and use this when helping others.

A further significant difference is that, even as young infants, we can direct our help *towards long-term goals, rather than immediate desires*, something not seen in any other animal. If adults wanting a cup of water ask for a cup that an infant knows will leak, then three-year-olds will pass the adult *not* the cup they ask for but one without a hole in order that they can drink

Helping	Primate species	Example	Human	Example
behaviour			develop-	
			ment	
Consolation	Apes, monkeys	Adult chim-	Infants in	Touching
	and some highly	panzees	their first	or hugging
	social mammals	hugging the	year	someone in
		loser of a fight		distress
Targeted/	Apes, some	Adult chim-	Infants	Passing an
situational	monkeys and	panzees pass-	from one to	object that
helping	some highly social	ing someone	two years	has been
	mammals	an object that	old	dropped
		is out of reach		
Unsolicited	Rare – bonobos in	Helping	Infants	Giving a toy
helping	an experimental	another	from two	to some-
	setting	individual gain	years old	one who
		food without		is 'empty-
		an explicit clue		handed'
Helping	Rare – potentially	Hunting in Taï	Infants	Passing a cup
towards	seen rarely in	chimpanzees,	from three	without a
long-term	some types of	where certain	years old	leak to drink
needs or	collaborative	individuals		water, even
goals	hunting	assume par-		when asked
		ticular roles		for a leaky
				cup
Morally	Not recorded –	—	Infants	Helping a
discriminate	(though apes		from two to	'nice' adult in
helping	preferentially help		three years	preference to
	allies according		old	a 'mean' one
	to remembered			
	favours)			

Table 1.2: Stages in empathetically motivated helping seen in apes and human infants.

effectively from it (Martin and Olson 2013). Making a distinction between what is requested and what is actually needed is cognitively complex, but particularly significant in terms of *being able to act in the best interest of others*. In this case, infants have identified the ultimate long-term goal and what

will achieve that goal, they have also been motivated to help and, moreover, they have overridden a direct request, putting the best interests of another above pleasing them. Even as infants, we show sophisticated abilities to *coordinate different actions towards an end goal*, such as when one individual performs one task and another does something else, both contributing to the shared goal (Warneken 2018). To do this we use both a mental representation of the end goal and one of how different activities contribute to it, combined with our notable emotional motivations to help.

Both *unsolicited helping* and *helping towards long-term goals* might appear simple but they require both affective concern for others, and complex cognitive abilities, and both types of helping influence the type of collaboration which can take place. Without unsolicited helping, someone who is ill or injured and may not be able to make an explicit request for help is likely to perish, for example. Likewise, helping towards an end goal through different activities opens up possibilities for new types of collaboration.

It might seem a little bizarre to compare human infants with fully adult chimpanzees. However, the distinctions that we see between helping behaviours in fully developed adult chimpanzees and those of young human infants give us some important insights into potential stages in the human evolutionary past. Our own development of children does not, of course, in any way replicate the way in which we have evolved, but it does give us some insights into the possible sequence of changes in emotional and cognitive capacities that might have taken place in the past and how they may have influenced social relationships and communities.

Actively helping others depends on both social understanding and emotional motivations (or social cognition and affective cognition).

Cognitive empathy

It is our social thinking skills or cognitive empathy (broadly speaking, 'theory of mind' abilities; Dunbar 2003) that has attracted the most research attention. Though our understanding of others' thoughts and that of others' feelings inform each other, they are distinct, and are related to different brain functions (Eres et al. 2015; Stietz et al. 2019; Watanabe et al. 2014). Cognitive empathy helps us to understand others' beliefs about us (for example, our

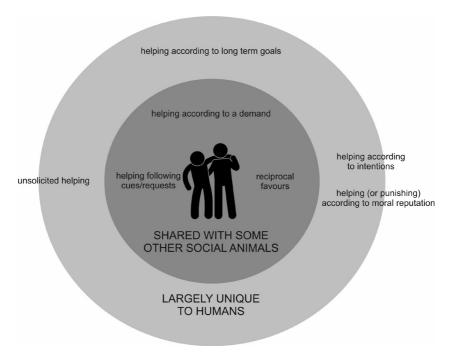


Figure 1.5: Increasingly complex cognitive empathy seen in humans compared to some other social animals. Penny Spikins, CC BY-NC 4.0.

reputation in their eyes), whilst affective empathy helps us to emotionally relate to how they feel.

In simple terms, comparisons between other apes and human infants illustrate that, in our development, we increasingly outsmart other apes in terms of our abilities to help using our cognitive empathy, that is, by taking others' perspectives and using our complex executive functions to better understand others' needs, as well as how we can help. Certain key stages seem to be evident (see Table 1.2 and Figure 1.5).

Affective empathy

The evolution of our emotional cognition through affective empathy (or emotional empathetic response) has received far less research attention than our social thinking skills. This is perhaps, at least in part, because emotional motivations are often seen as 'woolly' and difficult to research. Moreover, it is hard to ignore the possibility that we also feel rather more ambiguous about whether our emotional capacities are 'something to be proud of' or something more of a weakness (as discussed in the introduction to this book).

There is a more complex issue, however. A further complexity is the lack of a clear link towards our nearest relatives. Considering potential stages in the evolution of our emotional motivations to help others presents us with a rather difficult and surprising paradox. Chimpanzees are remarkably self-focused and it is other far more distantly related animals who show a much more human-like ability and tendency to connect to others' feelings, respond to others' needs and to help when required. This seems counterintuitive. Chimpanzees and bonobos are the animals that are most closely related to us. Yet other, much more distantly related species behave in more human-like ways where altruism towards members of the group are concerned. These include species such as distantly related primates (as discussed in the introduction to this chapter) and even more distantly related animals such as social carnivores. Capacities that link more to wolves, hyenas or squirrel-like monkeys seem not to be so elevated as are more analytically social thinking skills.

This paradox tends to receive little attention (it is inconvenient, after all).

Rather than our nearest relatives, we find that some of the most distantly related primate species to ourselves, New World monkeys of the family Callitrichidae, are those who seem to connect most deeply to those around them and are the most affectionate and altruistic to their peers. As we have seen in the Introduction, these monkeys, including marmosets and tamarins, are tiny, and remind us more of squirrels than chimpanzees. However, they are pair-bonded, and collaborate to raise offspring, with infants cared for not only by parents but also by other helpers (Rapaport 2011). As a result of this close interdependence, they respond much more widely to others' needs and show a much greater affective empathy than do most other primates. Marmosets and tamarins, for example, show not only a concern for fairness (Yasue et al. 2018) and capacities to share but also loyalty to their mate and great investments in efforts in shared care of offspring. Certain brain areas in males are active when recognising their mate (Bales et al. 2007), associated with pleasurable hormonal responses due to the release of the hormones oxytocin and dopamine, as we also see in humans (Abraham and Feldman 2018; Feldman 2017). Many argue that, in their willingness to be generous and in the sharing of care, they are a better analogy for early humans than are much more closely related chimpanzees (Burkart and Finkenwirth 2015; Erb and Porter 2017).

Pair bonding has arisen in many very distantly related species, and there may be different selection pressures and ecological and social situations which make mutual investments in offspring worthwhile. Amongst New World monkeys, the wide distribution of females, and threats to the survival of offspring looked after by only one parent, may have been particular factors in selection pressures on males, in particular to be much more emotionally invested in their mate and offspring. Cooperative breeding increases in harsher environments (Smaldino et al. 2013). Human pair bonds and, moreover, collaborative infant care may have been a response to ecological demands of challenging environments, though responses to particular social structures may also have been important (Rooker and Gavrilets 2016). Pair bonding and collaborative parenting are likely to have played a significant role in changes in emotional dispositions in humans, as well as allowing increasingly vulnerable young with a larger brain size to be raised successfully (Burkart, Hrdy, and van Schaik 2009; Hrdy 2011).

Collaborative defence also plays a role in increasing emotional investments in others' wellbeing and willingness to take risks on behalf of the whole group in some, more distantly related, mammals. Meerkats, for example, collaborate to raise offspring and defend their group, and to teach valuable skills to the next generation (Rilling 2011). Many argue that collaborative defence evolved after the split with other apes, as early humans moved into more open environments with many predators (Hart and Sussman 2011).

However, even more distantly related animals seem even more similar to humans in terms of their motivations to help others in their group, to share what they have and to respond to their needs.

Though we are apes, there is good reason, in terms of our emotional motivations, to see similarities between ourselves and more distantly related mammals – social carnivores such as wolves and lions (Thompson 1975). Social carnivores help others within their group much more extensively than do apes – as we have seen above, highly social mammals collaborate to look after their offspring, hunt together, share food and even in some cases provision those who are sick or injured. Social carnivores are highly interdependent, depending on each other for their basic food necessities, and sharing infant care, as well as showing each other frequent gestures of warmth and affiliation. From modern hunter-gatherers to people in modern industrialised societies, like social carnivores (and unlike apes), we look after others' offspring, depend on shared food and care for the ill and injured.

Wolves and hyenas may have a bad reputation for being fierce and aggressive, but their willingness to be generous and emotional motivations towards altruism within their own group are remarkable (Jouventin, Christen, and Dobson 2016). Groups of hyenas may operate in ways that share similarities with highly collaborative early humans. Spotted hyenas collaborate between kin and non-kin to hunt and to defend their group from competitors or predators, for example (Smith et al. 2012). Despite their far greater separation from humans in phylogenetic terms, they can potentially contribute to our understanding of the evolution of human generosity and compassion (Schaller and Lowther 1969; Smith et al. 2012).

Wolves are also a particularly good example of highly intelligent mammals who have strong emotional connections to others in their living group and help each other in remarkably costly ways (Smith et al. 2012). As social carnivores, wolves hunt together, risk their own lives to defend others, willingly share food, care for each other's offspring and can also care for the sick and injured, regurgitating food as they would for pups. Thus, empathetically motivated helping within any group of wolves is far more costly than that seen within groups of chimpanzees. Like humans, wolves also thrive on frequent gestures of care and affiliation between each other (Figure 1.6). They have evolved to be highly sensitive and responsive to each other's emotions, displaying their own facial and body expressions (Bekoff 2002), and some traits of a theory of mind (Horowitz 2011). Like other apes, and humans, they also display yawn contagion, a response related to empathising (Romero et al. 2014). They also have large brains, low levels of sexual dimorphism and a sophisticated social cognition that exceeds that of their near relatives who do not need to collaborate to survive (Borrego and Gaines 2016). As we shall



Figure 1.6: Wolf photographed at Polar Zoo, Norway. Wolves show remarkable generosity to others in their pack – taking risks on others' behalves, sharing food, and displaying strong, affectionate and often playful affiliative emotions to each other. Johannes Jansson/norden.org, CC BY 2.5 DK, via Wikimedia Commons: https://commons.wikimedia.org/wiki/File: Varg _fotograferad_pa_Polar_Zoo_Norge_(15).jpg.

see in Chapter 7, it may be no surprise that the animals that we choose to share our lives with are descendants of wolves, rather than closer primate relatives. Social carnivores are far happier to share our social rules, form close attachments with us, and see us as part of their close-knit social group.

Perhaps surprisingly, wolves are not even the most social of canids and their relatives. African painted wolves (*Lycaon pictus*) are even more strongly collaborative and interdependent. They are even more hyper-carnivorous, and so more dependent on collaborative hunting, than wolves, and routinely support and provision their ill or injured pack members. African painted wolves often attract less interest or attention than other canids because they have less expressive facial expressions, yet they are no less expressive of their feelings or attentive to those of others. It is simply that, on their particular evolutionary branch, emotional communication occurs more through vocalisations, body postures and ear positions (Creel and Creel

2002). Their level of interdependence can bring disadvantages, with African wild dogs being threatened with extinction since their highly collaborative care for young means that they depend on more than a single breeding pair to successfully bring up offspring. This issue of different types of communication, and the effects of high levels of interdependence on vulnerability to extinction, is also relevant within our own evolutionary past, particularly in contrast with Neanderthals (Chapter 8).

No one would suggest that we are *just like wild canids such as wolves*; however, these highly social and interdependent species may give us a far better insight than our closest relatives into how human generosity, compassion and empathy evolved. It goes without saying that humans show additional extended capacities in responding altruistically in more extensive ways to non-kin and strangers, to other animals, and even to inanimate objects (Figure 1.7). However, highly collaborative species and those that parent

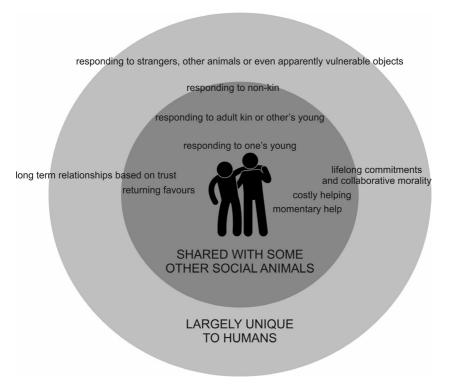


Figure 1.7: Increasingly extensive affective empathy seen in humans compared to some other social animals. Penny Spikins, CC BY-NC 4.0.

collaboratively and appear bonded tend to give us a better indication of intermediate stages in the evolution of human social emotions.

Evolutionary pressures on emotional motivations

How could distantly related social mammals be more similar to us in terms of emotional motivations than those that are far more closely related?

One answer may lie in a combination of the influence of ecology on selection pressures acting on social behaviours and the speed with which tendencies to particular hormonal responses can change in evolutionary time.

The relationship between hormones and behaviours is complex, and caring behaviour, for example, is influenced not only by inherited genetics but also by factors that influence the expression of particular genes (epigenetics), personality, experience and culture (see Figure 1.8; for a more detailed discussion, see Marsh 2019). However, subtle evolutionary changes in hormone systems can have far-reaching effects on emotional motivations and behaviour (discussed in more detail in Chapter 7). Moreover, there are

context

eg identification as 'us' or 'them' emotional closeness their distress their vulnerability

neurobiology

eg inherited genetics (eg oxytocin responses) functions of brain structures (eg amygdala)



unique individual factors

eg personality cultural influences emotional sensitivity developmental experience

social ecology of species

eg level of maternal investment in infants levels of collaborative parenting

Figure 1.8: Some of the factors associated with variations in caring motivations and behaviours. Penny Spikins, CC BY-NC 4.0. common patterns across species in factors influencing care, and how these influence neuroendocrine function.

Heritable changes that influence the production of particular hormones have a key role to play in directing different types of social behaviours. Evolutionary changes in bonding hormones such as between different species have far-reaching effects on emotional responses and caring behaviours (Carter et al. 2008).

Changes in genes that affect oxytocin production or uptake is one example. As we have seen, mammals all share a nurturing response to our young that is mediated by oxytocin. This means that mammalian mothers feel a similar sense of warmth when nurturing their young, as we do. Their empathetic responses to their infant's needs are rewarded by oxytocin release (Decety et al. 2012). Oxytocin is also key to pair bonding across a range of social mammals. It mediates the feel-good response many men feel on seeing their partner's face (Scheele et al. 2013), and pair bonding in a wide range of species such as marmosets (Smith et al. 2010) and prairie voles (Carter et al. 2008). Oxytocin also has an important role to play in collaboration beyond maternal/paternal and pair bonds. Oxytocin is implicated in peaceful group associations within mammals in general (Romero, Onishi, and Hasegawa 2016) and is part of hormonal systems, also including hormones such as testosterone (discussed in Chapter 6), which promote collaboration in primates and humans (Trumble, Jaeggi, and Gurven 2015). Sharing food, including with non-kin, is mediated by oxytocin in wild chimpanzees, for example (Wittig et al. 2014).

Artificially changing levels of oxytocin has particularly interesting effects on social behaviour. In dogs, elevated levels of oxytocin increase social play (Romero et al. 2015), for example, and, in meerkats, elevated levels of oxytocin increased social teaching behaviours (Madden and Clutton-Brock 2011). Many social behaviours in mammals, beyond nurturance such as play (Romero et al. 2015) and social learning (Madden and Clutton-Brock 2011), are also influenced by oxytocin-mediated social bonds. In humans, oxytocin also plays an important role across many different human social bonds, from close romantic relationships to family bonds (Ten Velden, Daughters, and De Dreu 2017). Artificially increasing oxytocin increases interpersonal trust (Baumgartner et al. 2008; Kosfeld et al. 2005), generosity (Zak, Stanton, and Ahmadi 2007) and gratitude (Algoe and Way 2014), and oxytocin is also implicated in empathy for strangers (Barraza and Zak 2009). Mutual gazing increases oxytocin levels between humans and dogs (Nagasawa et al. 2015). Even quite subtle changes in these hormones have far-reaching effects on emotional responses and social behaviours, including caring behaviours.

The effects of evolutionary changes in hormonal responses can be complex. There is, for example, a darker side to the group altruism brought by oxytocin, once dubbed the 'cuddle hormone'. Elevated levels of oxytocin can also enhance motivations towards defending an in-group against out-groups that appear threatening (De Dreu et al. 2011). For this reason, oxytocin has been seen as a hormone that makes people more sensitive to social clues, rather than more prosocial per se. It is associated with stimulating motivations to 'tend and defend' one's loved ones, even where the defence may involve aggression (Ne'eman et al. 2016). In many ways, oxytocin is more about emotional commitments, and support of particular loved ones, rather than being friendlier or simply more altruistic. There is some evidence that, for females, oxytocin can promote more of a 'tend and befriend' response than 'tend and defend', promoting motivations to reach out to develop stronger relationships and so strengthening, rather than disrupting, networks of relationships (Taylor et al. 2000). Whether these responses are cultural or genetic remains to be resolved but, evidently, feelings of warmth towards certain others, stimulated by oxytocin, can affect how we actually behave in differing ways. As we shall see in Chapter 6, the impact of changes in testosterone are equally complex.

Subtle changes in inherited genetics that influence hormones like oxytocin (such as oxytocin receptor densities in the brain) can have quick and farreaching effects on emotional responses and social behaviours. Many speculate, for example, that hormonal changes in oxytocin and in vasopressin are likely to have been key to changes in the role of fathers in infant development in human evolution (Abraham and Feldman 2018; Feldman 2017) and other changes in these hormones, later in human evolution, may have been important in changes in intergroup tolerance (discussed in Part 2).

We can be confident that changes in hormonal responses to particular situations played a key role in changes in human emotional responses.

However, in the absence of directly identifying genetic signatures related to particular hormones (discussed for later human evolution in Chapter 7), precisely which hormones, and how they may have changed, remains an area of debate. Recent research suggests a related opioid β -endorphin may be important in maintaining long-term relationships through feelings of trust, calmness and relaxation in the presence of long-term mates, kin and allies, for example (Pearce et al. 2017). Crosstalk or an intimate relationship between oxytocin and dopamine in striatum, combining motivation and vigour with reward-seeking social focus, may also be important (Feldman 2017: 80). Whilst oxytocin provides the soothing and tranguillity necessary for bond formation via its effects on the hypothalamic-pituitary-adrenal (HPA) axis, dopamine provides a sense of anticipated reward and pleasure, and influences drives to reconnect and act to maintain long-term bonds, potentially important in early human origins (DeLouize et al. 2017). Changes in other hormone systems are also implicated in increasing collaboration. Pair-bonded mammals, for example, typically show a reduction in testosterone, as efforts in competition for mates become less worthwhile (Trumble, Jaeggi, and Gurven 2015). However, much as oxytocin plays several roles, testosterone can play a role in in-group collaboration 'against' out-groups or in defence. The precise nature of hormonal changes promoting greater collaboration in different species is likely to have been subtly different.

Ecological changes putting selective pressures on increased collaboration, whether this be due to a need to defend against predators, to collaborate to exploit resources (such as collaborative hunting in social carnivores) or to collaborate in childcare, can exert selection pressures on hormonal responses and, in turn, influence changes in typical emotional responses to vulnerable infants or other group members.

Social carnivores illustrate this effect. They need to work together in order to survive. This is because social carnivores typically have to hunt collaboratively to be able to tackle prey that would be impossible for individuals alone, collaborate to defend themselves from predators that might otherwise overcome any individual in isolation, share food and share the care of vulnerable young to give their offspring the best chance of survival. All of these behaviours involve extended caring responses beyond maternal infant bonds and group affiliations. As a result, selection pressures have acted on existing mammalian empathy and other traits present in the ancestors of

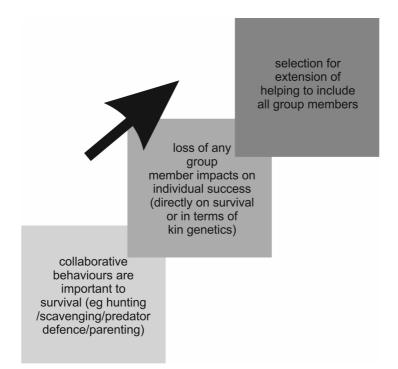


Figure 1.9: Selection pressures acting in highly collaborative social mammals, and particularly social carnivores, towards the extension of empathy to all group members. Penny Spikins, CC BY-NC 4.0.

social carnivores to create neurological and hormonal responses, not only to one's own young but also to other adults in the group, and other offspring (Decety et al. 2016). Emotional motivations to help others in the group 'pay off' because, over the long term, such efforts improve evolutionary success. This is most obviously the case where group members are predominantly kin who carry shared genes; however, altruism towards group members can pay off even in groups including or made up of non-kin where each individual is important to group survival (and helping them improves one's own survival chances) (Frank and Linsenmair 2017); see Figure 1.9.

Selection pressures act most particularly on neuroendocrine responses, which may change relatively rapidly, often responding far more quickly than changes in hard skeletal morphology or more complex areas of cognition. Where sharing behaviours, caring or generosity pays off, therefore, we expect brain and communal responses to favour individuals more prone to be generous or compassionate to other group members. For this reason, in ecological situations in which individuals are highly dependent on other members of the group for their own survival, responding to others' needs and being prepared to give generously and to share start to feel pleasurable. This mechanism is likely to have been as significant for early humans as for any other social collaborative animal. As Allen explains, 'generosity produced pleasurable feelings in certain humans – and thus made those humans more likely to be generous again – they thereby became the ones who are more likely to survive' (Allen 2018: 11).

Implications for the evolution of human empathy, compassion and generosity

Pulling the above together, we can see that comparisons both with our nearest living relatives, chimpanzees and bonobos, and with more distantly related species that share human emotional motivations towards vulnerable infants and group members, suggest that certain key distinctive transformations in human empathy, compassion and generosity, and the strength of our emotional connections, took place during the last 7 to 8 million years of human evolution.

In very simple terms, we can imagine these changes as additional 'shells' of particularly human cognitive empathy and affective empathy (Figure 1.10). These particularly human capacities are not widely seen in our nearest relatives, so are likely to have emerged after our split with other apes around 7 to 8 million years ago. These are, however, likely to have been influenced by contexts we share with other highly social animals, which place pressures on

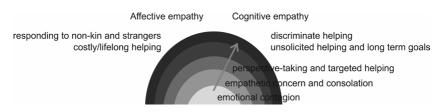


Figure 1.10: Additional levels of uniquely human developments in affective and cognitive empathy building on capacities shared with some social animals. Penny Spikins, CC BY-NC 4.0.

collaboration, as well as probably uniquely human selection pressures operating through culture, complex cognition or reputation (discussed in Chapters 2 and 3). Ecological changes, or movements into new ecological niches in which survival is based on group interdependence (e.g. for defence against predators or when hunting dangerous animals), would have placed selective evolutionary pressures on emotional responses to others' needs, for example.

Of course, this characterisation is bound to be an oversimplification. Moreover, no one would pretend that we can summarise the complexities of what makes being human distinctive, such as the depths of how we feel about each other or our love or emotional connection, in such simple terms. Nonetheless, an abstract model such as this may help us to understand some of the potentially key stages to how our particularly human emotional connections and caring motivations evolved.

Relatively subtle changes affective or cognitive empathy can have farreaching effects on social relationships and communities. Caring behaviours directed towards others' infants or vulnerable adults have a significant impact on both infant survival and recovery from illness and injury, for example. Abilities to think through helping towards long-term goals or without particular requests also have significant impacts on the complexity of resource-seeking behaviours and sharing. Furthermore, concerns over fairness and justice, and willingness to punish antisocial behaviour, provide the basis for a transformation from competitive hierarchies in which the strongest survive to egalitarian collaborative social systems based on interdependence and give and take.

There is, nonetheless, a catch to any simplification such as this. It is always tempting to see evolutionary changes and adaptations, particularly those in humans, as a progression towards something better. However, we should be wary of seeing ourselves as some pinnacle of progress (as discussed in the introduction to this volume). We are simply just another unique species, no matter how remarkable our caring responses and emotional connections to others may be. We have to remember, firstly, that adaptations are always compromises. There is a cost to complex cognitive processing in terms of the costs of brain enlargement of the energetics of brain development, and to emotional responses to care for others in terms of the individual energetics of such care, as well as the emotional costs of responding to others' distress. As we discussed in the Introduction, our tendencies to care deeply about our loved ones make us vulnerable, even as they make our close group stronger. Our affective and cognitive empathy comes at a price. Secondly, there will be options and branches even in our own evolution, and different options of emotional responses that were neither better nor worse (discussed in Chapters 8 and 9), many of which have failed to leave traces visible today through often chance processes, rather than any simple line to ourselves. If we want to get away from the idea that there was some predetermined process that elevated humans, we have to better understand these compromises and options.

Many questions remain.

It is difficult to explain the in-depth and extensive nature of human altruism. Why might we, unlike other animals, be motivated to help strangers and to respond to the distress of other species and even nurture inanimate possessions? Moreover, we cannot help but wonder when key transformations took place and what happened. How far back can we trace distinctively human motivations to connect emotionally to others and respond to their needs? How significant were these motivations in our evolutionary history? And what types of selection pressures were particularly important in driving the evolution of our unique emotional capacities?

Only by turning to the material record to provide clues to how human behaviour has changed over the last few million years, in Chapter 2, can we begin to better understand why and how our most human emotions emerged.

Conclusions

Our gut feelings and emotional reactions play a key role when we react with compassion or generosity to others' needs, from giving blood to everyday acts of kindness. We rarely consider this biological basis to our emotional connections, perhaps preferring to see ourselves as purely rational beings, yet it is genuine emotional connections that form the basis for our strongest bonds. This biological basis has emerged because of the complex selection pressures acting on our ancestors, from long-distant early forms of social mammals to more recent ape ancestors. Because of this, our nearest living relatives, chimpanzees and bonobos, share many emotional and social characteristics with humans, and give us important clues as to the emotional capacities of our last shared ancestor. However, neurobiological changes can occur quickly in an evolutionary context, and subtle changes can have far-reaching effects. Other social mammals who are more dependent on each other for survival, and who share food, share infant care or collaborate to defend themselves from predators or find food, can sometimes be more human-like in their willingness to help each other. Some of the most significant changes in human social relationships and societies over the last few million years may derive from subtle but important changes in emotional motivations (affective empathy) and social thinking abilities (cognitive empathy), some of which we see in other animals and some of which are unique to humans.

Perhaps surprisingly, it is distantly related primates such as the marmosets, discussed at the start of this chapter, or even social carnivores such as hyenas or wolves who can give us important insights into the evolution of our close emotional relationships to those around us. Whilst we may identify changes in affective and cognitive empathy since our separation from other apes, we would be wrong to conclude that such changes brought a certain superiority over other species. Many of the changes taking place bring us closer to other animals such as these rather than further away. Our social lives within highly collaborative groups, the willingness to defend our kin, share care for our offspring and look after the vulnerable, make us more similar to many social carnivores, for example (explored further in Part 2).

By considering the material record for human behaviours (in Chapter 2), we might begin to understand why and how these important transformations took place in human emotional motivations after the split with other apes.

Key points

- There is a significant biological basis to the building blocks of our emotional connections in human empathy, compassion and generosity.
- Individual social behaviours are influenced not only by our biological responses but by other factors including our cognitive appraisal of particular situations, personal experience and beliefs, social relationships and culture as well as by specific circumstances.

- Selection pressures towards altruistic motivations lead to several different forms, including kin-based altruism, mutualistic altruism, reciprocal altruism and generalised reciprocal altruism. All of these, as well as uniquely human selection pressures, such as pressures to develop a positive social reputation or specific mate selection pressures, are likely to have been influential in our evolutionary past.
- Comparisons with our nearest living relatives, chimpanzees and bonobos, can provide insights into the emotional and social capacities of our last shared ancestor around 7 to 8 million years ago. They also provide insights into key changes in affective and cognitive empathy that have taken place during human evolution.
- More distant relatives of social mammals who depend on collaboration for survival can provide us with analogies for human altruistic motivations towards vulnerable infants, vulnerable adults and mates. Our emotional connections are in some ways more similar to these far more distantly related social mammals than to our nearest relatives.
- Subtle but important changes in human emotional responses to vulnerable infants, adults and mates and in abilities to make long-term commitments and be concerned with fairness and justice are likely to have had far-reaching effects on the character of human social relationships in the evolutionary past.

References

- Abraham, Eyal, and Ruth Feldman. 2018. 'The Neurobiology of Human Allomaternal Care; Implications for Fathering, Coparenting, and Children's Social Development'. *Physiology & Behavior* 193 (Pt A): 25–34.
- Algoe, Sara B., and Baldwin M. Way. 2014. 'Evidence for a Role of the Oxytocin System, Indexed by Genetic Variation in CD38, in the Social Bonding Effects of Expressed Gratitude.' Social Cognitive and Affective Neuroscience 9 (12): 1855–61.
- Allen, Summer. 2018. 'The Science of Gratitude.' Available at: https://ggsc .berkeley.edu/images/uploads/GGSC-JTF_White_Paper-Gratitude -FINAL.pdf?_ga=2.217126422.1217948920.1544632649-1208319986 .1540629117. Accessed 01/06/21.
- Anderson, James R., Alasdair Gillies, and Louise C. Lock. 2010. 'Pan Thanatology.' *Current Biology: CB* 20 (8): R349–51.
- Appleby, Rob, Bradley Smith, and Darryl Jones. 2013. 'Observations of a Free-Ranging Adult Female Dingo (Canis Dingo) and Littermates' Responses to the Death of a Pup.' *Behavioural Processes* 96 (June): 42–46.
- Aureli, F., S. D. Preston, and F. B. De Waal. 1999. 'Heart Rate Responses to Social Interactions in Free-Moving Rhesus Macaques (Macaca Mulatta): A Pilot Study'. *Journal of Comparative Psychology* 113 (1): 59–65.
- Bales, Karen L., William A. Mason, Ciprian Catana, Simon R. Cherry, and Sally
 P. Mendoza. 2007. 'Neural Correlates of Pair-Bonding in a Monogamous
 Primate'. Brain Research 1184 (December): 245–53.
- Barber-Meyer, Shannon M., L. David Mech, Wesley E. Newton, and Bridget L.
 Borg. 2016. 'Differential Wolf-Pack-Size Persistence and the Role of Risk
 When Hunting Dangerous Prey'. *Behaviour* 153 (12): 1473–87.
- Barraza, Jorge A., and Paul J. Zak. 2009. 'Empathy toward Strangers Triggers Oxytocin Release and Subsequent Generosity.' *Annals of the New York Academy of Sciences* 1167 (June): 182–89.
- Bartal, Inbal Ben-Ami, Jean Decety, and Peggy Mason. 2011. 'Empathy and Pro-Social Behavior in Rats.' *Science* 334 (6061): 1427–30.
- Baumgartner, Thomas, Markus Heinrichs, Aline Vonlanthen, Urs Fischbacher, and Ernst Fehr. 2008. 'Oxytocin Shapes the Neural Circuitry of Trust and Trust Adaptation in Humans'. *Neuron* 58 (4): 639–50.
- Bearzi, Giovanni, Dan Kerem, Nathan B. Furey, Robert L. Pitman, Luke Rendell, and Randall R. Reeves. 2018. 'Whale and Dolphin Behavioural Responses to Dead Conspecifics'. *Zoology* 128 (June): 1–15.

- Becker, Julia C., Lea Hartwich, and S. Alexander Haslam. 2021. 'Neoliberalism Can Reduce Well-Being by Promoting a Sense of Social Disconnection, Competition, and Loneliness.' *The British Journal of Social Psychology* 60 (3): 947–65.
- Bekoff, Marc. 2002. 'Empathy: Common Sense, Science Sense, Wolves, and Well-Being'. *The Behavioral and Brain Sciences* 25 (1): 26–27.
- Biro, Dora, Tatyana Humle, Kathelijne Koops, Claudia Sousa, Misato Hayashi, and Tetsuro Matsuzawa. 2010. 'Chimpanzee Mothers at Bossou, Guinea Carry the Mummified Remains of Their Dead Infants.' *Current Biology: CB* 20 (8): R351–52.
- Boehm, Christopher. 2000. 'Conflict and the Evolution of Social Control.' Journal of Consciousness Studies 7 (1–2): 79–101.
- Boesch, Christophe. 1992. 'New Elements of a Theory of Mind in Wild Chimpanzees'. *The Behavioral and Brain Sciences* 15 (1): 149–50.
- Boesch, Christophe, Camille Bolé, Nadin Eckhardt, and Hedwige Boesch. 2010. 'Altruism in Forest Chimpanzees: The Case of Adoption'. *PLoS One* 5 (1): e8901.
- Borrego, Natalia, and Michael Gaines. 2016. 'Social Carnivores Outperform Asocial Carnivores on an Innovative Problem.' *Animal Behaviour* 114 (April): 21–26.
- Brethel-Haurwitz, Kristin M., Katherine O'Connell, Elise M. Cardinale, Maria Stoianova, Sarah A. Stoycos, Leah M. Lozier, John W. VanMeter, and Abigail A. Marsh. 2017. 'Amygdala–Midbrain Connectivity Indicates a Role for the Mammalian Parental Care System in Human Altruism.' Proceedings. Biological Sciences/The Royal Society 284 (1865): 20171731.
- Burkart, J. M., S. B. Hrdy, and C. P. Van Schaik. 2009. 'Cooperative Breeding and Human Cognitive Evolution.' *Evolutionary Anthropology* 18 (5): 175–86.
- Call, Josep, and Michael Tomasello. 2008. 'Does the Chimpanzee Have a Theory of Mind? 30 Years Later.' *Trends in Cognitive Sciences* 12 (5): 187–92.
- Carter, C. Sue, Angela J. Grippo, Hossein Pournajafi-Nazarloo, Michael G. Ruscio, and Stephen W. Porges. 2008. 'Oxytocin, Vasopressin and Sociality.' *Progress in Brain Research* 170: 331–36.
- Carter, Gerald G., and Gerald S. Wilkinson. 2015. 'Social Benefits of Non-Kin Food Sharing by Female Vampire Bats.'*Proceedings.BiologicalSciences/The Royal Society* 282 (1819). DOI: https://doi.org/10.1098/rspb.2015.2524.
- Cassidy, Kira A., and Richard T. McIntyre. 2016. 'Do Gray Wolves (Canis Lupus) Support Pack Mates during Aggressive Inter-Pack Interactions?' *Animal Cognition* 19 (5): 939–47.

- Clay, Zanna, and Frans B. M. De Waal. 2013. 'Bonobos Respond to Distress in Others: Consolation across the Age Spectrum.' *PLoS One* 8 (1): e55206.
- Clay, Zanna, Elisabetta Palagi, and Frans B. M. De Waal. 2018. 'Chapter 5 -Ethological Approaches to Empathy in Primates.' In: Ksenia Z. Meyza and Ewelina Knapska (eds.) *Neuronal Correlates of Empathy*: 53–66. Academic Press.
- Creel, Scott, and Nancy Marusha Creel. 2002. *The African Wild Dog: Behavior, Ecology, and Conservation*. Princeton University Press.
- Davenport, Lisa C. 2010. 'Aid to a Declining Matriarch in the Giant Otter (Pteronura Brasiliensis).' *PLoS One* 5 (6): e11385.
- Decety, Jean. 2015. 'The Neural Pathways, Development and Functions of Empathy.' *Current Opinion in Behavioral Sciences* 3 (Supplement C): 1–6.
- Decety, Jean, Inbal Ben-Ami Bartal, Florina Uzefovsky, and Ariel Knafo-Noam. 2016. 'Empathy as a Driver of Prosocial Behaviour: Highly Conserved Neurobehavioural Mechanisms across Species.' *Philosophical Transactions of the Royal Society of London. Series B, Biological Sciences* 371 (1686): 20150077.
- Decety, Jean, Greg J. Norman, Gary G. Berntson, and John T. Cacioppo. 2012.
 'A Neurobehavioral Evolutionary Perspective on the Mechanisms Underlying Empathy.' *Progress in Neurobiology* 98 (1): 38–48.
- De Dreu, Carsten K. W., Lindred L. Greer, Gerben A. Van Kleef, Shaul Shalvi, and Michel J. J. Handgraaf. 2011. 'Oxytocin Promotes Human Ethnocentrism'. *Proceedings of the National Academy of Sciences of the United States* of America 108 (4): 1262–66.
- de Waal, Frans. 1998. *Chimpanzee Politics*. Revised Edition. Baltimore, MD: Johns Hopkins Press.
- de Waal, Frans B. M. 2008. 'Putting the Altruism Back into Altruism: The Evolution of Empathy.' *Annual Review of Psychology* 59: 279–300.
- de Waal, Frans B. M., and Stephanie D. Preston. 2017. 'Mammalian Empathy: Behavioural Manifestations and Neural Basis.' *Nature Reviews. Neuroscience* 18 (8): 498–509.
- Dolivo, Vassilissa, Claudia Rutte, and Michael Taborsky. 2016. 'Ultimate and Proximate Mechanisms of Reciprocal Altruism in Rats.' *Learning & Behavior* 44 (3): 223–26.
- DeLouize, Alicia M., Frederick L. Coolidge, and Thomas Wynn. 2017. 'Dopaminergic Systems Expansion and the Advent of Homo Erectus.' *Quaternary International* 427: 245–52.

- Douglas-Hamilton, Iain, Shivani Bhalla, George Wittemyer, and Fritz Vollrath. 2006. 'Behavioural Reactions of Elephants towards a Dying and Deceased Matriarch.' *Applied Animal Behaviour Science* 100 (1): 87–102.
- Dunbar, Robin. I. M. 2003. 'The Social Brain: Mind, Language, and Society in Evolutionary Perspective.' Annual Review of Anthropology 32 (October): 163–81.
- Dunfield, Kristen A., and Valerie A. Kuhlmeier. 2010. 'Intention-Mediated Selective Helping in Infancy.' *Psychological Science* 21 (4): 523–27.
- Egas, Martijn, and Arno Riedl. 2008. 'The Economics of Altruistic Punishment and the Maintenance of Cooperation.' *Proceedings of the Royal Society of London B: Biological Sciences* 275 (1637): 871–78.
- Emmons, Robert A., and Michael E. McCullough. 2004. *The Psychology of Gratitude*. Oxford University Press.
- Engelmann, Jan M., Esther Herrmann, and Michael Tomasello. 2015. 'Chimpanzees Trust Conspecifics to Engage in Low-Cost Reciprocity.' *Proceedings. Biological Sciences/The Royal Society* 282 (1801): 20142803.
- Erb, Wendy M., and Leila M. Porter. 2017. 'Mother's Little Helpers: What We Know (and Don't Know) about Cooperative Infant Care in Callitrichines.' *Evolutionary Anthropology* 26 (1): 25–37.
- Eres, Robert, Jean Decety, Winnifred R. Louis, and Pascal Molenberghs. 2015. 'Individual Differences in Local Gray Matter Density Are Associated with Differences in Affective and Cognitive Empathy.' *NeuroImage* 117: 305–10.
- Eriksson, Kimmo, Irina Vartanova, Pontus Strimling, and Brent Simpson. 2018. 'Generosity Pays: Selfish People Have Fewer Children and Earn Less Money.' Journal of Personality and Social Psychology 118 (3): 532–44.
- Fashing, Peter J., and Nga Nguyen. 2011. 'Behavior toward the Dying, Diseased, or Disabled among Animals and Its Relevance to Paleopathology.' *International Journal of Paleopathology* 1 (3–4): 128–29.
- Fashing, Peter J., Nga Nguyen, Tyler S. Barry, C. Barret Goodale, Ryan J. Burke, Sorrel C. Z. Jones, Jeffrey T. Kerby, Laura M. Lee, Niina O. Nurmi, and Vivek V. Venkataraman. 2011. 'Death among Geladas (Theropithecus Gelada): A Broader Perspective on Mummified Infants and Primate Thanatology.' *American Journal of Primatology* 73 (5): 405–9.
- Fehr, Ernst, and Simon Gächter. 2002. 'Altruistic Punishment in Humans.' *Nature* 415 (6868): 137–40.
- Feldman, Ruth. 2017. 'The Neurobiology of Human Attachments.' *Trends in Cognitive Sciences* 21 (2): 80–99.

- Frank, Erik T., and K. Eduard Linsenmair. 2017. 'Saving the Injured: Evolution and Mechanisms.' *Communicative & Integrative Biology* 10 (5–6): e1356516.
- Fraser, Orlaith N., Daniel Stahl, and Filippo Aureli. 2008. 'Stress Reduction through Consolation in Chimpanzees.' *Proceedings of the National Academy of Sciences of the United States of America* 105 (25): 8557–62.
- Gfrerer, Nastassja, and Michael Taborsky. 2017. 'Working Dogs Cooperate among One Another by Generalised Reciprocity.' *Scientific Reports* 7 (March): 43867.
- Gilbert, Paul. 2015. 'The Evolution and Social Dynamics of Compassion.' *Social and Personality Psychology Compass* 9 (6): 239–54.
- Goetz, Jennifer L., Dacher Keltner, and Emiliana Simon-Thomas. 2010. 'Compassion: An Evolutionary Analysis and Empirical Review.' *Psychological Bulletin* 136 (3): 351–74.
- Gonçalves, André, and Dora Biro. 2018. 'Comparative Thanatology, an Integrative Approach: Exploring Sensory/Cognitive Aspects of Death Recognition in Vertebrates and Invertebrates.' *Philosophical Transactions of the Royal Society of London. Series B, Biological Sciences* 373 (1754). DOI: https://doi.org/10.1098/rstb.2017.0263.
- Gouin, Jean-Philippe, C. Sue Carter, Hossein Pournajafi-Nazarloo, Ronald Glaser, William B. Malarkey, Timothy J. Loving, Jeffrey Stowell, and Janice K. Kiecolt-Glaser. 2010. 'Marital Behavior, Oxytocin, Vasopressin, and Wound Healing' *Psychoneuroendocrinology* 35 (7): 1082–90.
- Grossmann, Tobias, Manuela Missana, and Kathleen M. Krol. 2018. 'The Neurodevelopmental Precursors of Altruistic Behavior in Infancy.' *PLoS Biology* 16 (9): e2005281.
- Hart, Benjamin L. 2011. 'Behavioural Defences in Animals against Pathogens and Parasites: Parallels with the Pillars of Medicine in Humans.' *Philosophical Transactions of the Royal Society of London. Series B, Biological Sciences* 366 (1583): 3406–17.
- Hart, Donna, and Robert W. Sussman. 2011. 'The Influence of Predation on Primate and Early Human Evolution: Impetus for Cooperation.' In: Robert W. Sussman and C. Robert Cloninger (eds.) Origins of Altruism and Cooperation: 19–40. New York: Springer.
- Heyes, Cecilia. 2020. 'Culture'. Current Biology: CB 30 (20): R1246-50.
- Horowitz, Alexandra. 2011. 'Theory of Mind in Dogs? Examining Method and Concept'. *Learning & Behavior* 39: 314–17.

House, Bailey, Joseph Henrich, Barbara Sarnecka, and Joan B. Silk. 2013. 'The Development of Contingent Reciprocity in Children.' *Evolution and Human Behavior: Official Journal of the Human Behavior and Evolution Society* 34 (2): 86–93.

Hrdy, Sarah B. 2011. Mothers and Others. Harvard University Press.

- Jouventin, Pierre, Yves Christen, and F. Stephen Dobson. 2016. 'Altruism in Wolves Explains the Coevolution of Dogs and Humans.' *Ideas in Ecology and Evolution* 9 (1). DOI: https://doi.org/10.4033/iee.2016.9.2.n.
- Kokko, Hanna, Rufus A. Johnstone, and J. Wright. 2002. 'The Evolution of Parental and Alloparental Effort in Cooperatively Breeding Groups: When Should Helpers Pay to Stay?' *Behavioral Ecology: Official Journal of the International Society for Behavioral Ecology* 13 (3): 291–300.

Kosfeld, Michael, Markus Heinrichs, Paul J. Zak, Urs Fischbacher, and Ernst Fehr. 2005. 'Oxytocin Increases Trust in Humans'. *Nature* 435 (7042): 673–76.

- Lonsdorf, Elizabeth V., Michael L. Wilson, Emily Boehm, Josephine Delaney-Soesman, Tessa Grebey, Carson Murray, Kaitlin Wellens, and Anne E. Pusey. 2020. 'Why Chimpanzees Carry Dead Infants: An Empirical Assessment of Existing Hypotheses'. *Royal Society Open Science* 7 (7): 200931.
- Madden, Joah R., and Tim H. Clutton-Brock. 2011. 'Experimental Peripheral Administration of Oxytocin Elevates a Suite of Cooperative Behaviours in a Wild Social Mammal'. *Proceedings. Biological Sciences/The Royal Society* 278 (1709): 1189–94.
- Maddin, Hillary C., Arjan Mann, and Brian Hebert. 2019. 'Varanopid from the Carboniferous of Nova Scotia Reveals Evidence of Parental Care in Amniotes.' *Nature Ecology & Evolution* 4 (1): 50–56.
- Marsh, Abigail A. 2019. 'The Caring Continuum: Evolved Hormonal and Proximal Mechanisms Explain Prosocial and Antisocial Extremes.' *Annual Review of Psychology* 70 (January): 347–71.
- Martin, Alia, and Kristina R. Olson. 2013. 'When Kids Know Better: Paternalistic Helping in 3-Year-Old Children.' *Developmental Psychology* 49 (11): 2071–81.
- Melis, Alicia P., and Michael Tomasello. 2013. 'Chimpanzees' (Pan Troglodytes) Strategic Helping in a Collaborative Task.' *Biology Letters* 9 (2): 20130009.
- Mendonça, Sara Etz, Elisa A. Merçon-Vargas, Ayse Payir, and Jonathan R.
 H. Tudge. 2018. 'The Development of Gratitude in Seven Societies: Cross-Cultural Highlights.' Cross-Cultural Research: Official Journal of the Society for Cross-Cultural Research 52 (1): 135–50.

- Mondanaro, Alessandro, Marina Melchionna, Mirko Di Febbraro, Silvia Castiglione, Philip B. Holden, Neil R. Edwards, Francesco Carotenuto, et al. 2020. 'A Major Change in Rate of Climate Niche Envelope Evolution during Hominid History.' *iScience* 23 (11): 101693.
- Nagasawa, Miho, Shouhei Mitsui, Shiori En, Nobuyo Ohtani, Mitsuaki Ohta, Yasuo Sakuma, Tatsushi Onaka, Kazutaka Mogi, and Takefumi Kikusui. 2015. 'Social Evolution. Oxytocin-Gaze Positive Loop and the Coevolution of Human-Dog Bonds.' *Science* 348 (6232): 333–36.
- Ne'eman, R., N. Perach-Barzilay, M. Fischer-Shofty, A. Atias, and S. G. Shamay-Tsoory. 2016. 'Intranasal Administration of Oxytocin Increases Human Aggressive Behavior.' *Hormones and Behavior* 80 (April): 125–31.
- Nesse, Randolph M. 2009. 'Runaway Social Selection for Displays of Partner Value and Altruism.' In: Jan Verplaetse, Jelle de Schrijver, Sven Vanneste, and Johan Braeckman (eds.) *The Moral Brain*: 211–31. Springer.
- Palagi, Elisabetta, and Giada Cordoni. 2009. 'Postconflict Third-Party Affiliation in Canis Lupus: Do Wolves Share Similarities with the Great Apes?' *Animal Behaviour* 78 (4): 979–86.
- Panksepp, Jaak, and Jules B. Panksepp. 2013. 'Toward a Cross-Species Understanding of Empathy.' *Trends in Neurosciences* 36 (8): 489–96.
- Pearce, Eiluned, Rafael Wlodarski, Anna Machin, and Robin I. M. Dunbar. 2017. 'Variation in the β-Endorphin, Oxytocin, and Dopamine Receptor Genes Is Associated with Different Dimensions of Human Sociality.' *Proceedings of the National Academy of Sciences of the United States of America* 114 (20): 5300–305.
- Pérez-Manrique, Ana, and Antoni Gomila. 2017. 'The Comparative Study of Empathy: Sympathetic Concern and Empathic Perspective-Taking in Non-Human Animals.' *Biological Reviews of the Cambridge Philosophical Society* 93 (1): 248–69.
- Plotnik, Joshua M., and Frans B. M. De Waal. 2014. 'Asian Elephants (Elephas Maximus) Reassure Others in Distress.' *PeerJ* 2 (February): e278.
- Pruetz, Jill Daphne. 2011. 'Targeted Helping by a Wild Adolescent Male Chimpanzee (Pan Troglodytes Verus): Evidence for Empathy?' *Journal of Ethology* 29 (2): 365–68.
- Rajhans, Purva, Nicole Altvater-Mackensen, Amrisha Vaish, and Tobias Grossmann. 2016. 'Children's Altruistic Behavior in Context: The Role of Emotional Responsiveness and Culture.' *Scientific Reports* 6 (May): 24089.
- Rapaport, Lisa G. 2011. 'Progressive Parenting Behavior in Wild Golden Lion Tamarins'. *Behavioral Ecology: Official Journal of the International Society for Behavioral Ecology* 22 (4): 745–54.

- Rasa, O. Anne E. 1983. 'A Case of Invalid Care in Wild Dwarf Mongooses.' *Zeitschrift Für Tierpsychologie* 62 (3): 235–40.
- Reggente, Melissa A. L., Filipe Alves, Cátia Nicolau, Luís Freitas, Daniele Cagnazzi, Robin W. Baird, and Paolo Galli. 2016. 'Nurturant Behavior toward Dead Conspecifics in Free-Ranging Mammals: New Records for Odontocetes and a General Review.' *Journal of Mammalogy* 97 (5): 1428–34.
- Richards, Evelleen. 2017. *Darwin and the Making of Sexual Selection*. University of Chicago Press.
- Rilling, James K. 2011. 'The Neurobiology of Cooperation and Altruism.' In: Robert W. Sussman and C. Robert Cloninger (eds.) *Origins of Altruism and Cooperation*: 295–306. New York: Springer.
- Romero, Teresa, and Filippo Aureli. 2008. 'Reciprocity of Support in Coatis (Nasua Nasua).' *Journal of Comparative Psychology* 122 (1): 19–25.
- Romero, Teresa, Miguel A. Castellanos, and Frans B. M. De Waal. 2010. 'Consolation as Possible Expression of Sympathetic Concern among Chimpanzees.' *Proceedings of the National Academy of Sciences of the United States of America* 107 (27): 12110–15.
- Romero, Teresa, Marie Ito, Atsuko Saito, and Toshikazu Hasegawa. 2014. 'Social Modulation of Contagious Yawning in Wolves'. *PLoS One* 9 (8): e105963.
- Romero, Teresa, Miho Nagasawa, Kazutaka Mogi, Toshikazu Hasegawa, and Takefumi Kikusui. 2015. 'Intranasal Administration of Oxytocin Promotes Social Play in Domestic Dogs.' *Communicative & Integrative Biology* 8 (3): e1017157.
- Romero, Teresa, Kenji Onishi, and Toshikazu Hasegawa. 2016. 'The Role of Oxytocin on Peaceful Associations and Sociality in Mammals.' *Behaviour* 153 (9–11): 1053–71.
- Rooker, Kelly, and Sergey Gavrilets. 2016. 'Evolution of Long-Term Pair-Bonding in Humans.' In: Todd K. Shackelford and Viviana A. Weekes-Shackelford (eds.) *Encyclopedia of Evolutionary Psychological Science*: 1–14. Cham: Springer International Publishing.
- Schaller, George B. 2009. *The Serengeti Lion: A Study of Predator-Prey Relations*. University of Chicago Press.
- Schaller, George B., and Gordon R. Lowther. 1969. 'The Relevance of Carnivore Behavior to the Study of Early Hominids.' *Southwestern Journal of Anthropology* 25 (4): 307–41.
- Scheele, Dirk, Andrea Wille, Keith M. Kendrick, Birgit Stoffel-Wagner, Benjamin Becker, Onur Güntürkün, Wolfgang Maier, and René Hurlemann.
 2013. 'Oxytocin Enhances Brain Reward System Responses in Men V

iewing the Face of Their Female Partner.' *Proceedings of the National Academy of Sciences of the United States of America* 110 (50): 20308–13.

- Schino, Gabriele, and Filippo Aureli. 2010. 'Primate Reciprocity and Its Cognitive Requirements'. *Evolutionary Anthropology* 19 (4): 130–35.
- Smaldino, Paul E., Lesley Newson, Jeffrey C. Schank, and Peter J. Richerson. 2013. 'Simulating the Evolution of the Human Family: Cooperative Breeding Increases in Harsh Environments.' *PLoS One* 8 (11): e80753.
- Smith, Adam S., Anders Agmo, Andrew K. Birnie, and Jeffrey A. French. 2010. 'Manipulation of the Oxytocin System Alters Social Behavior and Attraction in Pair-Bonding Primates, Callithrix Penicillata'. *Hormones and Behavior* 57 (2): 255–62.
- Smith, Jennifer E., Eli M. Swanson, Daphna Reed, and Kay E. Holekamp. 2012. 'Evolution of Cooperation among Mammalian Carnivores and Its Relevance to Hominin Evolution.' *Current Anthropology* 53 (S6): S436–52.
- Snowdon, Charles T. 2011. 'Behavioral and Neuroendocrine Interactions in Affiliation.' In: Robert W. Sussman and C. Robert Cloninger (eds.) *Origins of Altruism and Cooperation*: 307–31. New York: Springer.
- Stietz, Julia, Emanuel Jauk, Sören Krach, and Philipp Kanske. 2019. 'Dissociating Empathy from Perspective-Taking: Evidence from Intra- and Inter-Individual Differences Research.' *Frontiers in Psychiatry* 10: 126.
- Suvilehto, Juulia T., Lauri Nummenmaa, Tokiko Harada, Robin I. M. Dunbar, Riitta Hari, Robert Turner, Norihiro Sadato, and Ryo Kitada. 2019. 'Cross-Cultural Similarity in Relationship-Specific Social Touching.' *Proceedings. Biological Sciences/The Royal Society* 286 (1901): 20190467.
- Taborsky, Michael, Joachim G. Frommen, and Christina Riehl. 2016. 'Correlated Pay-Offs Are Key to Cooperation.' Philosophical Transactions of the Royal Society of London. Series B, Biological Sciences 371 (1687): 20150084.
- Taylor, S. E., L. C. Klein, B. P. Lewis, T. L. Gruenewald, R. A. Gurung, and J. A. Updegraff. 2000. 'Biobehavioral Responses to Stress in Females: Tendand-Befriend, Not Fight-or-Flight.' *Psychological Review* 107 (3): 411–29.
- Ten Velden, Femke S., Katie Daughters, and Carsten K. W. De Dreu. 2017. 'Oxytocin Promotes Intuitive rather than Deliberated Cooperation with the in-Group.' *Hormones and Behavior* 92 (June): 164–71.
- Thompson, Philip R. 1975. 'A Cross-Species Analysis of Carnivore, Primate, and Hominid Behaviour.' *Journal of Human Evolution* 4 (2): 113–24.
- Tomasello, Michael. 2014. 'The Ultra-Social Animal'. *European Journal of Social Psychology* 44 (3): 187–94.

- Tousignant, Béatrice, Fanny Eugène, and Philip L. Jackson. 2017. 'A Developmental Perspective on the Neural Bases of Human Empathy.' *Infant Behavior & Development* 48 (Pt A): 5–12.
- Trumble, Benjamin C., Adrian V. Jaeggi, and Michael Gurven. 2015. 'Evolving the Neuroendocrine Physiology of Human and Primate Cooperation and Collective Action.' *Philosophical Transactions of the Royal Society of London. Series B, Biological Sciences* 370 (1683): 20150014.
- Vaidyanathan, Gayathri. 2011. 'Apes in Africa: The Cultured Chimpanzees.' *Nature* 476 (7360): 266–69.
- Vaish, Amrisha, Malinda Carpenter, and Michael Tomasello. 2009. 'Sympathy through Affective Perspective Taking and Its Relation to Prosocial Behavior in Toddlers'. *Developmental Psychology* 45 (2): 534–43.
- Vaish, Amrisha, Malinda Carpenter, and Michael Tomasello. 2010. 'Young Children Selectively Avoid Helping People with Harmful Intentions.' *Child Development* 81 (6): 1661–69.
- vanOyen Witvliet, Charlotte, Lindsey Root Luna, Jill V. VanderStoep, Robert D. Vlisides-Henry, Trechaun Gonzalez, and Gerald D. Griffin. 2018. 'OXTR rs53576 Genotype and Gender Predict Trait Gratitude.' *The Journal of Positive Psychology* 14 (4) 417–26.
- Warneken, Felix. 2016. 'Insights into the Biological Foundation of Human Altruistic Sentiments.' *Current Opinion in Psychology* 7 (Supplement C): 51–56.
- Warneken, Felix. 2018. 'How Children Solve the Two Challenges of Cooperation.' *Annual Review of Psychology* 69: 205–29. Available at: http://www .annualreviews.org/doi/abs/10.1146/annurev-psych-122216-011813.
- Warneken, Felix, Brian Hare, Alicia P. Melis, Daniel Hanus, and Michael Tomasello. 2007. 'Spontaneous Altruism by Chimpanzees and Young Children.' *PLoS Biology* 5 (7): e184.
- Warneken, Felix, and Michael Tomasello. 2007. 'Helping and Cooperation at 14 Months of Age.' *Infancy: The Official Journal of the International Society on Infant Studies* 11 (3): 271–94.
- Watanabe, Takamitsu, Masanori Takezawa, Yo Nakawake, Akira Kunimatsu, Hidenori Yamasue, Mitsuhiro Nakamura, Yasushi Miyashita, and Naoki Masuda. 2014. 'Two Distinct Neural Mechanisms Underlying Indirect Reciprocity.' Proceedings of the National Academy of Sciences of the United States of America 111 (11): 3990–95.
- Whiten, A., J. Goodall, W. C. McGrew, T. Nishida, V. Reynolds, Y. Sugiyama, C. E. Tutin, R. W. Wrangham, and C. Boesch. 1999. 'Cultures in Chimpanzees.' *Nature* 399 (6737): 682–85.

- Wittig, Roman M., Catherine Crockford, Tobias Deschner, Kevin E. Langergraber, Toni E. Ziegler, and Klaus Zuberbühler. 2014. 'Food Sharing Is Linked to Urinary Oxytocin Levels and Bonding in Related and Unrelated Wild Chimpanzees.' *Proceedings. Biological Sciences/The Royal Society* 281 (1778): 20133096.
- Yamamoto, Shinya, Tatyana Humle, and Masayuki Tanaka. 2012. 'Chimpanzees' Flexible Targeted Helping Based on an Understanding of Conspecifics' Goals.' *Proceedings of the National Academy of Sciences of the United States of America* 109 (9): 3588–92.
- Yasue, Miyuki, Akiko Nakagami, Keiko Nakagaki, Noritaka Ichinohe, and Nobuyuki Kawai. 2018. 'Inequity Aversion Is Observed in Common Marmosets but Not in Marmoset Models of Autism Induced by Prenatal Exposure to Valproic Acid.' *Behavioural Brain Research* 343 (May): 36–40.
- Zak, Paul J., Angela A. Stanton, and Sheila Ahmadi. 2007. 'Oxytocin Increases Generosity in Humans'. *PLoS One* 2 (11): e1128.
- Zhang, Yan, Fanchang Kong, Yanli Zhong, and Hui Kou. 2014. 'Personality Manipulations: Do They Modulate Facial Attractiveness Ratings?' *Personality and Individual Differences* 70 (November): 80–84.

CHAPTER 2

Material Evidence: caring for adult vulnerabilities

Abstract

What can archaeological evidence contribute to our understanding of the origins of human empathy, compassion and generosity?

We have seen in Chapter 1 that our human capacity for compassion and our tendencies to help others have an important evolved biological basis. Here, we focus on what the preserved material evidence of early humans and their behaviours can contribute to our understanding of how our emotional motivations to help others emerged. We particularly consider often-overlooked archaeological evidence for care for adults made vulnerable by illness or injury. This evidence demonstrates a deep past to human emotional motivations to help those around them. Furthermore, changing emotional motivations are a response to wider context and selective pressures, similar to those also seen in some other social mammals. A critical appraisal of evidence for responses to illness and injury suggest that significant changes in helping behaviour and responses to vulnerability may

(Abstract continued on next page)

How to cite this book chapter:

Spikins, P., 2022. *Hidden Depths: the origins of human connection*. Pp. 71–127. York: White Rose University Press. DOI: https://doi.org/10.22599/HiddenDepths.c. License: CC BY-NC 4.0

(Abstract continued from previous page)

have taken place around 2 million to 1.5 million years ago – around the time of key ecological changes and a transition to a new hunting niche. Responses to vulnerability and motivations to help may have been a central element to cognitive-emotional changes that set humans on a track that is distinctive and much more interdependent than that of other apes. Considering the archaeological evidence for care allows us to add a time depth and an explanation for the model of changes in cognitive and affective empathy outlined in Chapter 1.

An understanding of the potential significance of care prompts further questions, such as around different evolutionary pathways in emotional motivations, the relationship between biology and culture in care for illness and injury, the extent of human dependence on such care, and its significance in terms of extended lifespans. Nonetheless, it is clear that an extension of human empathy, compassion and generosity from at least 2 million years ago played a much more significant role in our evolutionary origins than is usually accepted, prompting us to reconsider the driving factors leading to human evolutionary success.

Following on from the significance of interdependence, we consider the formation of relationships based on emotional commitments and trust, and the increasing importance of social reputation, in Chapter 3.





Figure 2.1: Left: Shanidar 1. Osama Shukir Muhammed Amin FRCP(Glasg), CC BY-SA 4.0, via Wikimedia Commons: https://en.wikipedia.org/wiki /Shanidar_Cave#/media/File:Shanidar_I_skull_and_skeleton,_c._60,000 _to_45,000_BCE._Iraq_Museum.jpg. Right: Reconstruction of a Neander thal male. Neanderthal Museum, Mettmann, CC BY-SA 4.0, via Wikimedia Commons: https://commons.wikimedia.org/wiki/File:Homo_sapiens _neanderthalensis-Mr._N.jpg.

Introduction

Our image of our distant past often tends to be rather a brutish one. Even if we no longer imagine thuggish cavemen wielding clubs and surrounded by dinosaurs, we certainly assume that our distant past was a battle for survival in which there was no time for ill health, and few people were in any way kind.

The archaeological evidence does not support this image. In fact, it paints a very different picture. Whilst the infectious diseases that plague large and settled communities were rare, people throughout the Palaeolithic period (from the time of the earliest recovered stone tools, over 3 million years ago, to the end of the last ice age around 10,000 years ago) frequently suffered general wear and tear on bones and muscles, as well as injuries sustained hunting and gathering resources. Most skeletal material from that period shows signs that people were commonly living with the effects of illness and injuries. However, recovery from even severe injuries or illness, or at least survival despite them, was common, suggesting willing care from others for adults who could not care for themselves. This different picture may help to reframe our ancestors as interdependent, and often vulnerable, people whose emotional connections to each other were key to their shared survival.

One famous skeleton, found in Shanidar cave in Iraq, illustrates particularly well the extent to which evidence for caring behaviours has changed our assumptions about the character of our ancestors. This particular skeleton, Shanidar 1, or 'Ned', has been the subject of much debate about the emotional dispositions of Neanderthals (*Homo sapiens neanderthalensis*) and the extent to which they were kind or callous (see Figure 2.1).

Ned had certainly had a very rough life. He lived around 45,000–70,000 years ago and survived a remarkable level of injury and impairment. His bones were excavated between 1957 and 1961, and demonstrated many different injuries. Probably, as a young adult, he had suffered a blow to the left side of his face, resulting in blindness or only partial sight in one eye. He also had a hearing impairment; a withered right arm, the lower part of which had been lost after a fracture, and possible paralysis; deformities in his foot and leg, leading to a painful limp; and advanced degenerative joint disease (Crubézy and Trinkaus 1992: 411–12; Kent 2017; Trinkaus 1983; Trinkaus and Villotte 2017; Trinkaus and Zimmerman 1982: 61–62). How he suffered his eye-watering range of injuries is not entirely clear, though there has been speculation that he may have been injured in a rock fall.

What was remarkable about this individual was not his injuries themselves but the length of time over which he had survived despite them. He had been injured at least 10 to 15 years before his death, with the curvature of his right leg compensating for injuries to the left (Trinkaus and Zimmerman 1982: 67–68). Yet Ned lived until he was aged between 35 and 50, relatively old for a Neanderthal, despite his range of debilitating impairments. These restricted mobility, ability to perform manual tasks, and perception (Spikins et al. 2018). Solecki (1971), and later Trinkaus and Shipman (1993), argued that he could not have survived without daily provision of food and assistance. Trinkaus and Zimmerman even commented (1982: 75) that Neanderthals 'had achieved a level of societal development in which disabled individuals were well cared for by other members of the social group'. Aside



from Ned himself, there are many other cases suggesting care against the odds. We now have a wealth of evidence for Neanderthal care, with more than 20 cases of probable care for illness or injury recorded (Spikins et al. 2019). In many, it is clear from the severity of illness or injury and evident lack of possibility of recovery that only genuine caring motivations rather than any calculated reasons explain the help the injured received (Spikins et al. 2018).

After his treatment in life, Ned was also carefully buried after death. He was one of many Neanderthals who were either buried or given a specific mortuary treatment (such as disposal in pits or clefts) at death (Pettitt 2013), the meaning of which remains a topic of much debate (Pomeroy et al. 2020).

Ned seems to provide almost incontrovertible evidence for the emotional motivations of Neanderthals, who seem to have cared deeply for their group members. His care must have been guite extensive, possibly requiring help beyond simple provision of food and water, and perhaps also including aid to keep up with the highly mobile lifestyle of his fellows. The combination of our image of Neanderthals as thuggish with our assumptions about a competitive and individualistic past constrained academic willingness to accept the evidence from Ned, and from other examples, of apparently extensive care, however. His extensive care seemed to contrast with every assumption about our human past as being individualistic and competitive. Davies and Underdown (2006: 148–49) commented that 'the extensive intragroup care needed to sustain such infirm members is surprising unless they provided some valuable service'. Such evidence, portraying Neanderthals in a very different light from traditional tendencies to see them as some kind of brutish 'other' (Madison 2020; Wragg Sykes 2020), has only recently been widely accepted. As we shall see in this chapter, its implications for our evolutionary origins have not yet been fully discussed.

Building on Chapter 1, in which we identified important transformations in human emotional connections, and in compassion and generosity, in the last few million years of human evolution, here we consider what the material record might contribute to our understanding of when and how these changes took place. Further, we consider the implications of these changes for our understanding of the role of care for the vulnerable in our human origins.

Archaeological evidence for the emergence of human compassion and generosity

The material record of past behaviour, and the chronology it provides about changes in human behaviours, emotions and motivations, rarely plays much of a role in discussions about how our emotional minds evolved. It is common to simply draw an imagined line between our nearest relatives, chimpanzees, and ourselves and imagine that the emotional and cognitive abilities of hominins must have lain somewhere along a path between the two. This can be misleading, giving a false impression of human evolution as a progressive advancement rather than a series of pathways and options (as we discussed in the introduction to the volume), and preventing us from appreciating some of the similarities in emotional connections that we share with often distantly related animals.

The archaeological record may provide important insights into the key changes taking place in compassion, generosity and helping behaviours in the 7 to 8 million years that separate our common ancestor from ourselves. The most useful source of evidence is, perhaps, the skeletal evidence of survival from illness and injury, like that demonstrated by Ned (described above), and what this implies about the changing nature of care individuals received from others. However, making sense of this record is not necessarily straightforward and demands critically appraising alternative explanations for recovery from illness and injury, developing an understanding not from any one single case but from the pattern of cases, and considering the ecological and social context and other evidence for responses to vulnerability.

Taking these provisos on board, we nonetheless see a more extensive care for others than we may have imagined. Moreover, this material record is important, as it gives us an opportunity to better understand changes that have taken place since our last common ancestor with other apes, and how these changes relate to distinctively human capacities for affective and cognitive empathy we considered in Chapter 1. At the simplest level, the material record suggests a progression through time from the earliest possible cases of care for the vulnerable, which represent early developments in cognitive and affective empathy, to both a greater frequency of care and a more complex relationship between intuitive responses, long-term planning and Ŵ

cultural traditions. Care for illness and injury may have been both more economically and more socially significant then we tend to imagine.

These developments are reviewed and discussed from the earliest stages of the earliest beginnings of care to evidence for care around the time of the emergence of 'humans' (early members of the genus *Homo*) to later periods of human evolution incorporating archaic and modern humans.

Before two million years ago: earliest beginnings?

Some of the earliest evidence for possible care for illness and injury come from pre-human contexts over 2 million years ago. Evidence from our hominin ancestors (members of 'tribe' Hominini, or extinct and modern species of humans and pre-human ancestors) suggests that, even as early as 3 to 4 million years ago, australopithecines were already becoming notably social in their orientation compared to their nearest relatives. Canine size, often an indication of the extent of male aggression, is much reduced in *Ardipithecus*, for example (Hare 2017). There is also some evidence, albeit contentious, that sexual dimorphism, another measure of male aggression, had also reduced (Plavcan 2012; Plavcan et al. 2005). An increasing need to collaborate to defend against predators may have been a key selection pressure, making it more advantageous to help others than to hinder them (discussed in Chapter 1).

The earliest potential example of helping behaviour for injured or diseased individuals comes from skeletal remains of two australopithecines found in South Africa. The first case is that of a probable *Australopithecus africanus* from Sterkfontein in South Africa (Stw 363), dated to around 2 to 2.5 million years ago (Pickering and Kramers 2010). Remains of the foot bones of this hominin show damage to the foot (compression fracture of the calcaneus, with the talus driven into the upper surface of the calcaneus), which is likely to have led to severely impaired mobility for at least six weeks after the break (Fisk and Macho 1992). The second case, an *Australopithecus sediba* boy (around 12 to 13 years old) from Malapa (MH1), dating to around 2 million years ago, showed evidence of a bony tumour of the spine (a primary osteogenic tumour, which affected the right lamina of the sixth thoracic vertebra). This tumour is likely to have limited movement of the shoulder and upper right part of the back, as well as causing chronic pain



Figure 2.2: *Australopithecus sediba*. Reconstruction of Australopithecus sediba. Copyright Neanderthal Museum, Holger Neumann.

and muscle spasm (Randolph-Quinney et al. 2016). Given the continued arboreal component of mobility in *Australopithecus sediba*, this is likely to have limited mobility. Both cases may suggest some element of at least food provision given continued survival with the conditions. Figure 2.2 shows a reconstruction of this hominin.

These earliest cases of potential evidence for helping the ill or injured individuals suggest a notable survival despite injury that would affect mobility for at least several weeks if not months. Clearly, severe injuries and illnesses that affect mobility make it difficult not only to move to find food but also to find water, and to defend oneself or escape from predators.

There are, however, debates over how to interpret such finds. The extent to which survival despite injury or impairment can *confidently* be interpreted as implying help from others rests on the *implications* of impairments for assistance from others or, conversely, whether these individuals could have survived independently (for a detailed discussion, see Tilley 2015b). In many ways, in making inferences about the likelihood that any individual would have been cared for, we are dealing with a balance of probabilities with



different factors to take into account. The injuries themselves are implied from skeletal material, with a certain degree of uncertainty, and their implications for impairment can vary according to the individual, and within a context in which our understanding of the physiology and anatomy of past hominins is far less developed than it is for modern humans. Their interpretation demands a fuller consideration than it might get if we were dealing with modern peoples.

Doubts about implications?

An important part of the debate over how to interpret the significance of injuries in past hominins in terms of helping from others has been analogies with injuries in other primates. In cases of limb and spine injuries, such as those of the australopithecines described above, it has been argued that even serious injury may not necessarily imply care, since there are cases of modern primates who appear to have been able to survive severe injuries unaided (Dettwyler 1991). If the australopithecines were able to survive unaided, despite injuries that we would usually expect to demand care, then the potential evidence for helping behaviour would be cast into doubt.

Certainly, modern primate populations can often include individuals with limb impairments still managing to forage independently (Munn 2006). Turner et al. (2012) noted, for example, that female Japanese macaques with limb deformities at Awajishima Monkey Centre, Japan, were equally able to climb trees or groom others through compensating with posture or use of other limbs. Individual accounts, such as that of a one-armed gibbon still able to brachiate (swing between the trees) effectively (Sayer, Whitham, and Margulis 2007), also point to remarkable abilities to adapt to limb impairments.

The existence of primates surviving limb injuries may appear to suggest remarkable individual resilience without care. However, there are several reasons why such studies of non-human primates may not be relevant analogies for the impact of past hominin injury on survival.

Perhaps the first, and most obvious, is that non-human primates have a far greater resilience to limb (and back) injury than do our own bipedal ancestors, as their hands and feet can be co-opted to support mobility or manipulation, depending on which limb is damaged. The one-armed gibbon

(above), who was able to brachiate effectively, did so by using their lower limb 'instead of' one arm. There are cases of chimpanzee populations, for example, where up to 20% of individuals have survived a serious injury and manage to cope with injured limbs (Munn 2006). However, these are unusual extremes. Moreover, their use of a hind limb to compensate for loss of use of a forelimb, or vice versa, plays a key role in their adaptations, a luxury not available to bipedal hominins.

The types and rates of injury in modern primates are not a good analogy for early hominins either. Particularly high rates of injury typically relate to unusually high rates of intra group violence in common chimpanzees, which are unknown in other primates, as well as being much higher than in modern hunter-gatherers (Wrangham, Wilson, and Muller 2006). Thirteen of 20 individuals from chimpanzee populations at Kanyawara and Ngogo showed healed trauma, for example. However, this is largely due to bites from intraspecific aggression (Carter et al. 2008). Anthropogenically induced injuries through traps and snares are also common in non-human primates (Stokes and Byrne 2006), as well as those caused by introduced diseases. In wild primates in general, injury rates of around 1% are more typical (Turner et al. 2012).

A further confounding factor is that many primate comparisons come from zoos or provisioned wild populations. Turner, for example, documented notable survival despite disability in a provisioned population of macaques (Turner et al. 2014). However, whilst these individuals may cope despite disabilities, impairments in populations who are *not* provisioned by humans are known to have a notable effect on their risk of mortality. Disabilities that slow foraging can reduce food intake at times of resource stress and affect time available for social grooming (Turner et al. 2014). Deformations affecting symmetry can alter the pace of injured animals. Furthermore, general deformations potentially increase mortality risk from climbing (Turner et al. 2012), added to which, predators will actively target injured individuals who are less able to escape.

Trinkaus and Villotte (2017) concluded that comparisons with the level of independence, despite injury of primates such as those in zoos and those who are provisioned by humans, underestimates the impact of injury and impairment on survival unaided in the wild. An image from modern primates of common, severe injury being survived without care in early



hominis is not supportable. Focusing on adaptations to impairments in otherwise healthy individuals also overlooks the issue that perhaps the most significant effect of injury is in the risk of mortality during a period of incapacitation, rather than how individuals cope *after* healing has taken place. For hominins, being incapacitated for a notable period, under a threat of predation and unable to find food and water, would have been likely to be life-threatening without help. Even severe restrictions on mobility are likely to have brought considerable risk of mortality in a context of high predation and limited adaptability of forelimbs to improve mobility.

The nature of helping in australopithecines

Given the injuries, it is *probable* that some level of helping, at least with food resources and potentially protection from predation, seems likely in the case of Stw 363, who would have had difficulty walking for at least six weeks, and quite possibly also in the case of MH1.

There are a number of reasons why it may have begun to make sense for australopithecines to be motivated to help each other. Though there were various different species of australopithecines, they all were small (around 1.2 to 1.5 m high) and bipedal, making them rather defenceless, living in a more open habitat than their ancestral forest-dwelling relatives. Though bipedal, they still retained a capacity to hang from trees (as shown by their curved fingers). The earliest stone tools, dating to around 3.3 million years ago (Harmand et al. 2015), as well as cut-marked bones from a similar time period (McPherron et al. 2010), show that australopithecines probably used such tools to scavenge meat, sinews or marrow from animal carcasses. Exploiting carcasses would have put them in confrontation with dangerous predators, placing selective pressures on means to defend themselves as a group, and thus on collaboration, communication and prosociality (Bickerton and Szathmáry 2011).

The *cognitive complexity* of helping implied by either of the australopithecine cases need not necessarily have exceeded the complexity seen in other apes, however. Neither of the australopithecines was fully incapacitated and they were thus likely to be capable of reaching a water source unaided (even if more slowly). Most significantly, they were capable of requesting food. Food begged from others, or provisioning by kin, could have been enough



Figure 2.3: Possible implications of the material evidence for care for levels of cognitive and affective empathy shown in australopithecines. Penny Spikins, CC BY-NC 4.0.

to keep these hominins alive for some time. Nonetheless, willingness to undertake more costly helping behaviour than we have seen in non-human primates by around 2 million years ago may nonetheless be an indication of changes in affective empathy to include adult group members, and have been important in how empathy and social relationships developed in later hominins; see Figure 2.3.

After two million years ago: the emergence of 'humans'

Ecological contexts may have been playing a role in increasing interdependence and, with it, probable selection pressures on affective empathy (described in Chapter 1), around the time when the earliest 'humans' emerged.

As environments became increasingly variable and heterogenous, between about 3 million and 1.8 million years ago (Potts 2012; Potts 2013; Potts and Faith 2015), an opening up of new opportunities, as well as new constraints, seems to have led to a proliferation of different hominin forms. These included the earliest members of the genus *Homo* or 'human' species, with at least three species contemporaneous around 2 to 1.5 million years ago (Antón, Potts, and Aiello 2014), as well as other contemporary non-*Homo* species. It is difficult to know how the adaptations of any of these different species differ from each other. Nonetheless, many argue that a selection for flexibility and adaptability in response to highly variable environments seems to have been a significant factor in the emergence of a distinct early human cooperative adaptation (Antón, Potts, and Aiello 2014;



Domínguez-Rodrigo et al. 2014; Grove 2011). Environmental variability, resulting in year-to-year, monthly or even shorter-term changes in the types and quantities of resources available, places a particular challenge on survival. As shortfalls in resources become more frequent, increasing any individual's risk of mortality or of failing to reproduce, it makes more and more sense to share resources according to needs (Barkai et al. 2017; Domínguez-Rodrigo et al. 2014; Smith et al. 2012). Seen as one of the most significant periods of transformation in human evolution, biological changes include marked brain expansion, slower maturation and changes in body form that have been interpreted as a response to changes in ecological niche involving a greater dependence on meat eating (Balter et al. 2012; Foley 2016; Roach et al. 2018; Schroeder et al. 2014).

The precise changes and pressures at these key points of transition in human evolution remain debated. Whether ecological changes were *the key prime mover* encouraging hominins to move into an increasingly meat-eating niche, or whether increasing reliance on hunting was in any case a progressive change already taking place within the *Pan*/hominin lineage, or whether it was a rather unique combination of pressures towards interdependence from predation alongside an existing ape social intelligence that led to new types of hominin collaboration, remains unclear. However, there is general agreement that hunting, risk-taking and sharing food underlies this transformation in early members of the genus *Homo*. Changes in emotional relationships, rather than simply cognitive capacities to plan or come to agreements, seem to lie at the heart of these transformations (Hrdy and Burkart 2020; Spikins 2015).

Although attention tends to focus on what are seen as our ancestors, within the earliest members of the genus *Homo* there were other alternative trajectories or other journeys along which alternative ancestors may have travelled. Alternative forms were also around during this period. The robust australopithecines seem, particularly, to have responded to ecological changes by specialising increasingly on the exploitation of plant food, in potentially less risky and more wooded environments (Cerling et al. 2011; Towle, Irish, and De Groote 2017). Their rough diets led robust australopithecines to develop a bony crest to support jaw muscle, huge strongly built jaws and large teeth to process tough vegetation. We can certainly imagine that relying for subsistence on plant materials is likely to have been much less demanding of social or emotional understanding than relying on meat (the exploitation of which would require working together whether confronting predators or hunting). The buttressing of robust australopithecine faces has even been suggested to be an adaptation to violent confrontations using fists (Carrier and Morgan 2015), though other explanations more rooted in supporting large jaws suggests that this maybe goes a little too far.

As far as early members of the genus Homo, or true 'humans', are concerned there is clear material evidence for greater interdependence. The earliest evidence for stone tool use comes from around 3.3 million years ago (Harmand et al. 2015), when stone tools seem to have been used for scavenging meat from bones left by higher-level predators. However, stone tool marks on large animal bones are found from around 2.6 million years ago (Domínguez-Rodrigo et al. 2005) and provide clearer evidence of being used in early access to carcasses. The butchering of small antelopes at Kanjera South in Kenya, around 2 million years ago, has been interpreted as evidence of active hunting (Plummer and Bishop 2016). This hunting of animals larger than the hominins themselves has been seen as good evidence for collaborative hunting and, in turn, the sharing of hunted meat (Domínguez-Rodrigo et al. 2014). By 1.3 million years ago, faunal assemblages at BK at Olduvai suggest active hunting of not only small and medium-sized prey but also large ungulates (Domínguez-Rodrigo et al. 2014). Early humans even hunted extremely dangerous giant gelada baboons at Olorgesailie by around half a million years ago (Isaac and Isaac 1977; Shipman et al. 1981). Thus, regular consumption of meat from large mammals has particularly been associated with the emergence of Homo (Balter et al. 2012; Pante et al. 2018). Physiological adaptations to increased meat eating were apparent from at least 1.5 million years ago, at least on the basis of the appearance of hyperostosis, indicating anaemia through lack of iron, in a child 1.5 million years old (Domínguez-Rodrigo et al. 2012). Longer periods of infant dependency point to increasingly collaborative childcare alongside other major changes such as brain expansion (Burkart et al. 2014; Hrdy and Burkart 2020).

Evidence for care of the ill and injured

Within this broader picture of sharing, not only of meat but of risks in hunting and time and effort in childcare, we also see emerging evidence for care



for the ill and injured. The earliest potential evidence for extended care in early Homo occurs at around 1.8 million years ago. This evidence comes from the survival of a near toothless hominin from Dmanisi in Georgia (D3444/D3900) (Lordkipanidze et al. 2005). The individual had lost all but one tooth (the left canine) several years before death, identifiable through bone resorption. Soft animal foods, such as brain, may have been easier for this individual to eat, and it is thus plausible that others provisioned or even processed (chewed) their food for them. The excavators interpreted this specimen as evidence of care for those who were ill (Lordkipanidze et al. 2005). DeGusta (2002; 2003), however, argued that toothless hominins could have survived by finding their own foods, drawing on evidence for survival in similar cases seen in primates. Certainly, primates with quite severe tooth loss have been recorded surviving, such as a surviving toothless bonobo (Surbeck 2020) or a healthy baboon from Kibale National Park who was missing the premaxilla and most of the maxilla and nasal bones (Struhsaker et al. 2011). This individual, however, possessed third molars, which will have at least made cutting and chewing of food possible. No surviving primate is recorded with the extent of tooth loss seen in the Dmanisi specimen, nor for this lengthy a period (Thorpe 2016). Trinkaus and Villotte (2017) noted that, in several cases, including the Dmanisi individual, tooth loss is accompanied by severe inflammation and periodontal disease. Whilst managing to find sufficient soft food without help for several years despite being unable to chew may have been possible, on the basis of analogies with living primates, surviving a period of this type of systemic illness is a more reliable indicator of care from others. Individuals in this state will have felt extremely ill and would have been in pain. Toothlessness remains a difficult issue to interpret in terms of care (Gilmore and Weaver 2016); however, the Dmanisi evidence, with systemic infection, can be cautiously interpreted as likely evidence of care from others.

Two particularly convincing examples of care that clearly go beyond that recorded in non-human primates also emerge after 1.8 million years ago, however. Both are from East Africa – an adult female *Homo ergaster* (1808) from Koobi Fora, and a young male *Homo ergaster/Homo erectus* (WT1500) from Nariokotome.

The *Homo ergaster* female from Koobi Fora (Lake Turkana, Kenya) is by far the most famous. Dating to around 1.6 million years ago, this partial skeleton of

a probable Homo ergaster was recovered in 1974. The most notable feature of her skeletal remains is a build-up (as much as 7mm in places) of coarse woven bone in the limb bones, with sub-spheral lacunae within this bone accumulation (Walker, Zimmerman, and Leakey 1982: 248). The cause of this pathology has been debated. The effect on the bones is, however, typical of hypervitaminosis. One possibility is that of an excessive consumption of carnivore livers (something experienced by Arctic explorers who resorted to eating their sled dogs) (Walker, Zimmerman, and Leakey 1982), another being an overconsumption of bee brood larvae (Skinner 1991). Hypervitaminosis would have caused this individual to have suffered from health implications including peeling skin, vomiting, diarrhoea, headache, convulsion, oedema, inflammation of the optic nerve, muscular stiffness, itchy rash, and inflammation of the nail beds, as well as periods of unconsciousness and severe pain for several weeks or, perhaps more likely, even months before her death (Skinner 1991; Walker, Zimmerman, and Leakey 1982). She will have been extremely vulnerable throughout this time.

What is clear is that 1808 was unable to find food for herself or defend herself from predators for a substantial period and, for at least some of the time while she was ill, was unlikely to have been able to give clear cues as to her needs. She would, however, have needed providing with food and water and to be protected from predation (Walker, Zimmerman, and Leakey 1982). In cognitive terms, her care is likely to have demanded instrumental helping (of providing a safe place to rest), proactive sharing (of food), as well as responses to unsolicited cues (such as for food and water despite any severe pain, lack of consciousness etc.). Help in this case would have been not only *unsolicited* but also *extensive and costly*, suggesting both more extensive affective empathy (emotional response) and more complex cognitive empathy (higher-level functioning) to infer what help would be needed to keep this individual alive than is seen in any non-human primate.

Care for a young male *Homo erectus/Homo ergaster* (WT 15000 or 'Nariokotome Boy'), dated to 1.6 million years ago from Nariokotome, would also have necessitated complex cognitive and affective empathy. This individual, who was around eight years old at death (Graves et al. 2010), had a herniated disc and suffered extensive remodelling of part of the spine (the articular processes of L4 and L5) several months before their death (Schiess et al. 2014). As a result, he would have suffered from disabling backache





Figure 2.4: *Turkana Boy* (detail). Reconstruction of Nariokotome (Turkana) Boy, typical of a *Homo erectus/Homo ergaster*. Copyright Neanderthal Museum, Holger Neuman.

and recurrent sciatica, which would have restricted walking, bending and other daily activities. It is difficult to see how he could have foraged successfully or kept up with a mobile group. Hausler et al. argued that this case also provides evidence for advanced social care and nursing at this time (Haeusler, Schiess, and Boeni 2013: 3). Figure 2.4 shows a reconstruction of this individual. An example of possible dental treatment in a further *Homo erectus* individual from Swartkrans in South Africa has also been seen as possible evidence for care from others (Ripamonti et al. 2020).

Extended provisioning of the ill and injured, and unsolicited help, would have been an important element in keeping small collaborative groups of *Homo erectus* viable in conditions with high injury risk, and may even have been a key factor making the colonisation of northern temperate zones possible (Spikins et al. 2019). Control of infectious diseases is unlikely to have been a key factor in the emergence of healthcare practices, given evidence that early hominins lived in small inward-focused social groups (discussed in Chapter 4) and the prevalence of injuries and degenerative rather than infectious diseases in the palaeopathological record. Nonetheless, at

COGNITIVE EMPATHY AFFECTIVE EMPATHY unsolicited helping and long term goals perspective-taking and targeted helping empathetic concern and consolation emotional contagion

Figure 2.5: Possible implications of the material evidence for care for levels of cognitive and affective empathy shown in early members of the genus *Homo*. Penny Spikins, CC BY-NC 4.0.

a later date, as populations became larger and more connected, care may also have been important in managing infectious diseases (see Kessler 2020; Kessler et al. 2017).

Whether this care represents as complex a level of cognitive or affective empathy as we identified as characteristic of humans today remains a question. We can be confident that early members of the genus *Homo* had some abilities to provide unsolicited help (such as for the female *Homo ergaster*, who will have spent some time unconscious and unable to request help but yet need protection) and towards long-term goals (such as through providing water), and helping is costly, though not lifelong. However, there is as yet little evidence for helping of non-kin or strangers or discriminate helping (Figure 2.5). Of course, such more emotionally extensive and cognitive complex care may have existed at this time but not leave any material evidence.

The significance of even intuitively motivated care, much like that for vulnerable young, is nonetheless clear. We can see how important simple provisioning and protection becomes to survival through considering modern hunting and gathering societies. For modern hunter-gatherers, even with the benefits of a modern mind, reduced risks of predation seen in early humans and complex technologies including projectiles, care for illness and injury is still essential to maintaining survival. Sugiyama (2004) reported that, amongst the Shiwiar hunter-gatherers, for example, around 50% of adults had been incapacitated and unable to forage for at least a month, and would not have survived without provisioning and care from others.



Care as part of increasing interdependence

Social transformations around this time have typically been viewed from the perspective of biological changes in the body, or as an example of increased intelligence overall, or social and collaborative intelligence. However, changes in emotional dispositions may have played a key role in how humans affected a transformation from being individuals within a loose group to highly collaborative bands. Individuals who had begun a journey to being more interdependent could now work like a 'single predatory organism' (Whiten and Erdal 2012).

Increased meat consumption provides direct fuel for brain expansion, but changes in emotional dispositions leading to cooperative breeding may also be critical to being able to support ever larger brains by reducing the energetic costs to mothers of raising large-brained infants (Hrdy 2011). This involvement of fathers and others in childcare may have been key to allowing humans to break through a 'grey ceiling' of limits to social and cognitive intelligence that affect other species (Isler and van Schaik 2012).

Through sharing risk, foodstuffs and care via tendencies to mutual generosity, humans will have reduced the risks of individual failure as well as being able to hunt larger game (see Figure 2.6). Moreover, modern foragers both hunt and gather, with the former giving higher returns but the latter being more reliable. Starchy foods, such as tubers, may have played an important complementary role, perhaps as fallback foods (Hardy et al. 2015; Marlowe and Berbesque 2009). A social carnivore-like level of collaboration also provides potential means of adapting to risk in other ways. Hyenas, for example, hunt food and collaborate to defend their group with non-relatives (Schaller and Lowther 1969; Smith et al. 2012), and group sizes can alter according to the season or ecological context. If early humans also lived in flexible groups, this could have been important to adapting to seasonal or longer-term ecological changes. This flexibility of community may have been particularly important as a means by which human communities adapted to ecological changes (Grove, Pearce, and Dunbar 2012).

The care for illness and injury described above is most probably the most archaeologically visible element of extensive emotional motivations to help

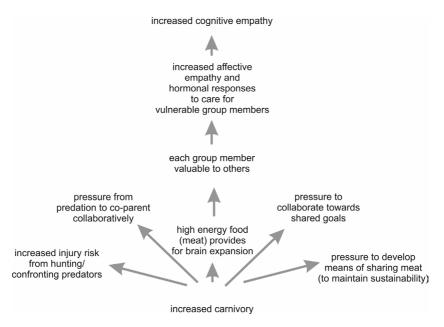


Figure 2.6: Selection pressures on affective and cognitive empathy driven by increased meat eating. Penny Spikins, CC BY-NC 4.0.

others within one's group (Hrdy and Burkart 2020; Spikins 2015). However, interdependence and increasingly strong emotional connections, supported by changes in particular brain regions as well as bonding hormones (discussed in Part 2), will have affected many different behaviours (including the sharing of food, shared care of offspring and collaborative defence and resource gathering; Feldman 2017), much like changes in the helping, sharing and affection that also developed in increasingly interdependent social carnivores.

Support for the primacy of emotional and social changes before other areas of cognition comes from one particularly notable alternative human adaptation. Studies of crania of *Homo naledi*, from the Rising Star Cave system in South Africa (Berger et al. 2015), demonstrate that this species had a complex forebrain, in common with other members of the genus *Homo*. Endocasts showed frontal parts of the brain associated with processing emotions and understanding social relationships such as the pars orbitalis, which involves Brodmann's area 47, associated with the recognition and production of social emotions, social inhibition, and emotional learning (Holloway



et al. 2018: 5741). However, Homo naledi had a very small overall brain size, similar to that of the australopithecines. Their emotion processing capacities seem to be ancestral to Homo and may explain behaviours such as the deliberate deposition of their dead in the Di Naledi chamber. Emotion processing, rather than brain size, seems to be key, not only to complex social practices such as these but also to some degree of adaptive success, with Homo naledi surviving alongside other large-brained hominins until at least 300,000 years ago. The late existence of this small-brained but socially and emotionally complex human is interesting, not only in demonstrating different evolutionary pathways and different ways of being human but also when we consider what it may mean about possible constraints. Whilst Homo naledi remained successful despite larger-brained contemporaries, there are, as yet, no known hominins making a living with a large brain but underdeveloped social and emotional processing areas. This may add additional support to the significance of emotional connections, rather than analytical processing capacities, to what made us human. Care for illness and injury may have had other consequences, aside from forming the basis for complex areas of cognition, particularly in its influence on human cultural evolution and our dependence on the cultural transmission of ideas.

After half a million years ago: later periods of human evolution

By around half a million years ago, we see diverse species of humans occupying northern latitudes, including Europe, as well as Africa and Asia. These species were quite different in form. One broad type included humans who were very robust with prominent brow ridges, such as the northern-latitude and Asian group including Neanderthals, Denisovans or *Homo longi*. Another broad type was of much smaller- and small-brained humans, such as *Homo floresiensis* or *Homo naledi*. A third type of humans, appearing in Africa from 300,000 years ago, were more gracile, with reduced brow ridges.Thelatter, graciletypeincludes the ancestors of our own species. Despite their differences, interbreeding occurred between these different forms and all are generically termed archaic or pre-archaic *Homo* or Middle Pleistocene *Homo*, though, as we shall see in Part 2, some differences between these types may be significant in terms of tolerance and emotional sensitivity. It is in this period that we see the earliest evidence for long-term commitments from the group as a whole, suggesting a sense of collaborative investment in care, as well as uncalculated care for even the most severe of injuries and illnesses.

At Sima de los Huesos in northern Spain, at least three of the around 28 individuals of pre-archaic/Neanderthal populations deposited in a mortuary pit appear to have been supported through particular pathologies (Carbonell and Mosquera 2006). The best-known of these cases of extended care, that of an eight-year-old child with craniosynostosis, a torsioning of the crania, is perhaps not particularly surprising (Gracia et al. 2009). Maternal care for infants, even those who are ill or different, is recorded in apes, such as an infant chimpanzee with Down's syndrome in Mahale Mountains National Park, who was carefully looked after by their mother (Matsumoto et al. 2016). Moreover, craniosynostosis does not always have noticeable cognitive implications. However, the continued survival for several years of a different individual, an elderly man with a deformed pelvis who would only have been able to walk with the aid of a stick (Bonmatí et al. 2010; Bonmatí et al. 2011), does point towards support of the vulnerable, regardless of whether they could contribute in an economic sense. A further hominin with possible hearing impairment (Trinkaus and Villotte 2017) is at least suggestive of a certain level of accommodation for difference.

It is, however, in descendants of the Sima de los Huesos populations that we see the most widespread evidence for extended care (see Figure 2.7). Neanderthal populations, the occupants of Europe from around 300,000 to 30,000 years ago, who are discussed in more depth in Chapter 8, provide us with many notable examples of care for the ill and injured.

Life was most certainly challenging for these populations. Famines were not uncommon and, in the often cold and arid environments in which they lived, finding food seems to have demanded high levels of mobility, with resultant stress on their bones. Though it is difficult to interpret injury rates precisely, given the nature of the archaeological record, it seems from the skeletal material available to us that illnesses and injuries appear to have been frequent, with most Neanderthals suffering a severe injury of some kind before they reach adulthood (Berger and Trinkaus 1995; Pettitt 2000). Healthcare may have been part of the adaptations that allowed occupation in such difficult conditions, particularly given a heavy reliance on hunted





Figure 2.7: *Homo sapiens neanderthalensis*. Reconstruction of a Neanderthal. Copyright Neanderthal Museum, Holger Neumann.

meat and small group sizes, all of which will have made the survival of each person significant to the whole group (Spikins et al. 2018).

Shanidar 1 was not alone in surviving severe injury and lasting impairment. An individual from La Chapelle-aux-Saints was also cared for despite a range of impairments and, perhaps most importantly, with no real hope of recovery (Bouyssonie, Bouyssonie, and Bardon 1908; Dawson and Trinkaus 1997; Trinkaus 1985), later being carefully buried (Dibble et al. 2015; Rendu et al. 2014; Rendu et al. 2016); see Figure 2.8. Tilley (2015a) described his pathologies in detail, including extensive tooth loss and severe, chronic periodontal disease; temporomandibular joint arthritis; severe osteoarthritis in lower cervical and upper thoracic vertebrae, and moderate to severe degeneration of lower thoracic vertebrae; osteoarthritis in both shoulder joints; a rib fracture in the mid-thoracic region; degeneration in the fifth proximal interphalangeal joint of the right foot; and severe degeneration and likely chronic osteomyelitis in the left hip (Tilley 2015b: 228). Most particularly, degenerative disease in the spine and shoulders would have affected his upper body movement, whilst his diseased left hip would have imposed



Figure 2.8: The La Chapelle-aux-Saints Neanderthal burial. Musée de La Chapelle-aux-Saints, Corrèze, France. 120/V. Mourre, CC BY-SA 3.0, via Wikimedia Commons: https://commons.wikimedia.org/wiki/File:Recon stitution_sepulture_Chapelle-aux-Saints.jpg.

significant pain and restricted the use of his left leg to bear weight. Underlying infection, both localised and systemic, would also have taken a progressive toll on his health and strength over the last year of his life. We can only imagine how ill and vulnerable he must have felt.

Both La Chapelle-aux-Saints 1 and Shanidar 1 would have been unlikely to have survived lengthy and severe impairments without involvement from the whole group in their care. Moreover, given that improvements would evidently have been unlikely, such care must have been uncalculated. Even provisioning a single individual who was immobile, or with severely impaired mobility, for a short time would have been difficult. However, the extended provisioning and care in place (which in the case of La Chapelle-aux-Saints 1 can best be described as nursing) would also have demanded a sharing of responsibility. That care was uncalculated, irrespective of whether these individuals would recover or ever return the investment in them, is evident, changing many of our preconceptions of Neanderthals.



Other cases of serious injury, such as fractures of weight bearing bones, are also likely to imply a period of provisioning. La Ferrassie 1 (Tilley 2015a) and Tabun 1 (Abbott, Trinkaus, and Burr 1996) have recovered from severe breaks to their main leg bones, for example, and Shanidar 3 a break or sprain of the right foot leading to marked osteoarthritis (Trinkaus 1983). La Ferrassie 2, a young female adult buried in close proximity to La Ferrassie 1, displayed evidence of a proximal fracture of the right fibula that is completely healed, although with significant distortion (Heim 1976). Wynn and Coolidge (2011) argued that those with lower leg injuries ought to have been too much of a burden to sustain and may have been abandoned, and Berger and Trinkaus (1995: 138) commented that 'abandonment of older individuals who could no longer move with the social group is likely to have been common. This would have occurred especially in cases of severe lower limb injury'. The healed injuries in these individuals point in contrast, however, to care despite immobility. It is possible that human populations routinely adapted their mobility patterns around the need to leave the vulnerable or young to be cared for in particular locations. It has been argued that Wonderwerk cave in South Africa could be one such location. This cave was apparently used extensively for shelter, with evidence for the use of fire without any intensive use of stone tools (Chazan 2021).

Might immobile individuals, or those with restricted mobility, have been able to contribute to tasks suitable to their abilities? This would have been unlikely in cases of severe pain or systemic infection. However, in other cases we might expect some activities to be possible. We do not know whether Neanderthals felt only certain people could perform particular tasks. Some authors have argued for a lack of gender-based division of labour in Neanderthals (Balme and Bowdler 2006; Kuhn et al. 2006). However, recent evidence from dental microwear suggests that at three sites, l'Hortus (France), Spy (Belgium), and El Sidrón (Spain), females were chewing different materials, perhaps indicating preparation of hides (Estalrrich and Rosas 2015). Even so, cold, arid and high-latitude environments demand substantial time investments in making all the kinds of things that are needed to survive (Bleed 1986), and, whether this is the manufacture of clothing or tools, there will have been sedentary occupations providing possibilities for those with limited mobility to contribute. Moreover, groups of Neanderthals will have included within them children, many of them vulnerable and with reduced mobility themselves due to their age. Neanderthal children did not reach adulthood until approximately similar ages to modern hunter-gatherers (Ponce de León et al. 2016), and at least half of any group was likely to consist of children (Shea 2006). As well as sedentary contributions by making things (such as clothing or tools), opportunities to contribute to childcare are likely to have existed for those who could not travel far. Further, the lengthy period of dependency of Neanderthal children carried other implications for care provision. Rather than any radical change to mobility or provisioning, healthcare for those with reduced mobility may have tapped into existing adaptations to care for vulnerable young.

Even where individuals remained *mobile*, many conditions may have required some care or accommodation. Individuals with breaks to major bones in the arms will also have needed at the very least an accommodation of suitable tasks, for example. The serious arm injuries of Neanderthal 1 (Feldhofer) (Schultz 2006), Krapina 180 (Eddie 2013) and La Quina 5 are likely to have affected their ability to forage independently, for example. As discussed, unlike other primates, humans cannot use either arm or leg as alternative limbs (for weight bearing or manipulation). Other injuries such as the projectile point injury to the ninth rib of Shanidar 3, speculated to be a result of interaction with modern humans (Churchill et al. 2009), will also have affected health and mobility. Furthermore, head injuries can also require care depending on severity. St Cesaire 1 (Zollikofer et al. 2002) and Krapina 37 (Russell 1987) suffered severe head wounds that had afterwards healed, in the case of the St Cesaire Neanderthal over a period of several weeks.

Toothlessness, as previously discussed, remains a rather more difficult case. Primates with quite severe tooth loss can survive unaided for some time. Nonetheless, Trinkaus argues that it is likely to have had more significant impact, with severe inflammation, as seen in Aubesier 11 and Guattari 1 (Trinkaus and Villotte 2017). Other conditions also had a lifelong effect, like that of an archaic human woman from Salé in Morocco with congenital torticollis who reached adulthood, despite the condition, which is associated with reduction mobility of the neck as well as other debilitating symptoms (Hublin 2009).

The level of care given to those in need, even where there will evidently be no direct 'pay off' (as is the case with Shanidar 1 and La Chapelle 1) argues that care was in no way calculated but a genuine immediate response to



vulnerability. These were likely to be societies with strong bonds based on empathy and high levels of trust, promoting the kind of social and emotional environments that foster a willingness to take risks and costs on others' behalves.

Care amongst Neanderthals also implies a sophisticated level of knowledge and planning. High rates of healing and low rates of infection (Trinkaus and Zimmerman 1982: 75) argue for planned care practices for the injured. Bitter-tasting plants with no nutritional value found in dental calculus provide evidence for possible medical consumption, for example (Hardy 2018; Hardy 2019; Hardy et al. 2012). Poplar in the dental calculus of a Neanderthal with a dental abscess from El Sidrón may have been used as a painkiller as it contains salicylic acid (which acts as a painkiller in aspirin) (Weyrich et al. 2017). Ochre may also have been used as an antiseptic (Velo 1984) and tar may also have been chewed for the same reason, as well as in maintaining the teeth (Aveling and Heron 1999). Toothpicks were also used, in the case of an individual from Cova Foradà in Spain to apparently attempt to treat periodontal disease (Lozano et al. 2013). Medicinal knowledge is likely to have been handed down over generations and culturally variable in different regions. Whilst particular practices of care tend to be culturally specific, a knowledgeable, organised and caring response is typical from archaic humans onwards. Though there is no direct evidence, we reasonably assume that birth assistance was widely practised - Neanderthal babies were born with a modern human pattern of head rotation at birth (Ponce de León et al. 2008), demanding assistance, and birth assistance has even been recorded in bonobos (Demuru, Ferrari, and Palagi 2018).

As we shall see in Part 2 of this volume, there are important differences between societies of archaic humans and the descendants of these populations who left Africa after 100,000 years ago – modern humans, anatomically and cognitively identical to ourselves. Care for the ill and injured, however, shows only subtle differences.

There continue to be examples of uncalculating care for those in need, regardless of any possible direct 'pay off', as well as care that must have been shared between many individuals. The Ohalo 2 individual, from the Upper Palaeolithic of south-west Asia dated to 23,000bp, for example suffered a thoracic injury causing ossification of the sternum and adjacent cartilage. He

would have struggled to have breathed actively, making anything more than very short bursts of activity impossible. Care from the rest of his group would have been likely to have been needed to support him (Trinkaus 2018a). Like other key Upper Palaeolithic examples in Europe, such as Barma Grande 2, Brno 2, Cro-Magnon 1, Dolní Věstonice 15, Rochereil 3, Romito 2, and Sunghir 2 and 3 (Trinkaus 2018a), his level of survival despite injury or impairment provides good evidence for empathetically motivated care from the small hunting and gathering groups of which these individuals were a part.

Where we see subtle differences is around a certain unusual attention to disability and impairment. Individuals with impairments were apparently selected for particular burial in Upper Palaeolithic Europe (around 30,000 to 10,000 years ago), for example (Formicola 2007). Examples include the Romito child, with dwarfism, buried under a depiction of an aurochs (Mallegni and Fabbri 1995), two juveniles at Sunghir in Russia, one with severely bowed legs and another with severe facial abnormality (prognathism), interred with elaborate burial goods, including 16 mammoth ivory spears (Trinkaus and Buzhilova 2018), the central individual of an elaborate triple burial at Dolní Věstonice who had severe limb abnormalities (Trinkaus et al. 2001) and a woman from the same site with a facial deformation (buried under the scapula of a mammoth, and covered with red ochre). In the latter case, a figurine with the same facial deformation as the woman was also found from the same site, suggesting that her facial difference made her in some way special.

We can see various types of accommodations for illness or injury in modern hunting and gathering populations. Amongst the modern-day Baka, individuals with severe mobility impairments take on important social roles (Toda 2011). Whilst the differentiation of individuals with disabilities remains enigmatic, it best represents in general terms the significance of *reputation*, with the determination of disabled individuals to overcome adversity gaining them a certain respect.

To some extent, some forms of social differentiation may be apparent in archaic populations, even if less visibly so. We may see a different treatment of different people in Neanderthal populations in mortuary practices, where older males with injuries may be more likely to be buried after death, and in distinctive practices around children, such as the burial of a child with possible grave goods at Dederiyeh in Syria (see Spikins et al. 2014).



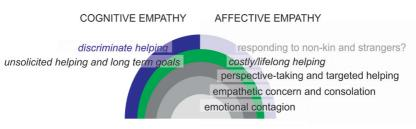


Figure 2.9: Possible implications of the material evidence for care for capacities in cognitive and affective empathy in archaic and modern humans. Penny Spikins, CC BY-NC 4.0.

It is clear that archaic and later humans were capable of complex planning around care, and had the emotional capacities which prompt us to costly and lifelong acts of care for those we love (see Figure 2.9). A different treatment of different people provides us with evidence of discriminate helping, one of the more complex features of cognitive empathy identified in Chapter 1. The question of an extended affective empathy, prompting an extension of helping to non-kin and strangers familiar to modern societies is, however, almost impossible to identify from survival from illness and injury and is a topic we turn to in Part 2.

It is not difficult to identify a broad pattern of changing responses to vulnerable, ill and injured individuals, from possible early examples, perhaps not dissimilar to those practices seen in other mammals and particular social carnivores, to more widespread, long-term and knowledgeable care later in human evolution. Interpretations of care, and of what behaviours mean in terms of the emotional motivations underlying such care, particularly if we try to focus on individual cases, are not without their issues, however. There have been a number of issues raised with interpretations of care that warrant discussion.

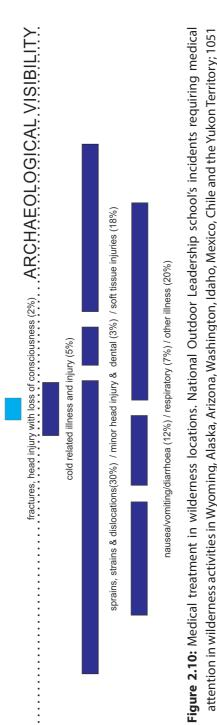
To what extent can archaeological evidence be used to infer key changes in emotional connections and capacities for compassion?

There are several key challenges to address in making inferences from skeletal records of recovery from illness and injury. Firstly, there are many biases affecting the archaeological record that may influence our interpretation. Secondly, there are a number of unknowns. Most particularly, it can be difficult to infer the extent to which any individual may have been able to survive alone or tolerate particular conditions, particularly when we are dealing with hominins who were anatomically and perhaps even physiologically different from ourselves. Lastly, evidence for helping, particularly in the complex societies of cognitively modern humans, is not always evidence of compassionate motivations – helping can be motivated by calculated intentions rather than genuine empathy or compassion.

The issue of bias is a pervasive one when dealing with archaeological evidence. Only certain types of materials are preserved, under particular conditions and in particular places. Human and animal bones can sometimes be preserved where the conditions are suitable for their preservation. Some of our best-preserved skeletal records come from particular contexts, most notably burial practices, which may not be a representative sample of the people at the time (Spikins et al. 2014; Spikins et al. 2018). Moreover, we can sometimes question the reliability of inferences from a small number of individuals spread out over large areas of time and space. Neither can modern biases be discounted: until recently, fragile infant bones were only rarely recovered on excavations, further biasing the record. Interpretations can never be entirely straightforward.

Inferring implications in terms of care is also difficult. We usually underestimate the prevalence of injuries and illnesses requiring treatment as even quite severe injuries and illnesses often leave no trace on the human bones. In fact, well over 90% treatments for illness or injury in wilderness locations, many of which would have contributed to saving lives, would leave no indications on skeletal evidence (Spikins et al. 2019); see Figure 2.10. Our evidence of illness and injury is thus only a tiny window onto the actual injuries, illnesses and impairments that people experienced in the past.

Whilst the restricted visibility of most pathologies requiring care means that our estimates of care are underestimated, other factors may elevate our impression of the care that was given to particular individuals. It is often difficult to infer exactly the nature of injury or illness. Few skeletal remains from the distant past are complete and most are missing many elements, which makes inferring the implications challenging. Alternative explanations for the pathologies seen in 1808 include yaws (*Treponema pertenue*) (Rothschild, Hershkovitz, and Rothschild 1995) and sickle cell anaemia (Jefferson



individuals (average age 22 years) 1998–2003. Data from McIntosh et al. 2007. Penny Spikins, CC BY-NC 4.0.



2004), for example, though hypervitaminosis best fits the bone pathology (Dolan 2011). We also have to bear in mind that our modern analogies may not be as relevant for early hominins as we might hope, and individuals in the past may have been more independent than we might give them credit for (Degusta 2002; Dettwyler 1991). Cowgill (Cowgill et al. 2015), for example, noted that a young female buried at Sunghir during the Upper Palaeolithic showed extensive evidence for sustained mobility despite notable bowing of her legs, demonstrating that she kept up with the group despite this impairment. Self-care and self-medication may also be a factor. A *Homo erectus* from Swartkrans with probable intentional removal of an M3 molar that is likely to have been infected and shows subsequent bone regrowth around the side might conceivably have removed this tooth by themselves rather than needing help from others, for example (Ripamonti et al. 2020). These issues mean that the less severe cases of pathology are more debatable in terms of care from others.

Making inferences about emotional motivations from past behaviours, themselves inferred from material evidence, is also subject to a number of challenges.

It is clear that were all born with *a capacity* for compassion, generosity and a whole range of helping behaviours (as we have seen in Chapter 1), and that helping and provisioning of group members is unsurprising given its appearance in highly independent mammals such as many social carnivores, African painted wolves being a particular case.

A broad capacity for compassion is not, however, enough to infer that this must have been a motivation in the past in any particular instance. A particular challenge to interpretations of archaeological evidence for helping in the past is, however, the *possibility* of particularly human motivations of deception, adherence to norms, or concerns with status rather than genuine empathy (Figure 2.11). Other animals do not deceptively help individuals that they do not care about, nor do they help because of a social or cultural norm, so we reasonably assume that *their* helping reflects an immediate emotional response. Modern humans and by implication potentially earlier species besides are much more complex in their decision-making, however. At one extreme, a response to distress that is *always calculated* (rather than genuine) would be considered a disorder in humans; nonetheless, in large

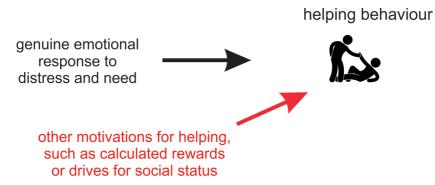


Figure 2.11: Alternative motivations for helping in response to others' needs or distress. Penny Spikins, CC BY-NC 4.0.

human societies where relationships of different kinds are formed with many different people, helping others on a day-to-day level can be motivated by all kinds of complex social factors. These can include motivations such as a desire to improve social standing, or for recognition, as well as calculated self-interest (Böckler, Tusche, and Singer 2016). Moreover, tendencies to compassion can be blocked by stress, depression or anxiety (Gilbert 2005).

In fairness, our experience in modern industrialised societies is not necessarily a good analogy for the past, as small-scale hunting and gathering societies operate far more intimate social relationships where deception or a lack of genuine motivations cannot be 'pulled off' for long (Boehm 2012). Even so, even in such highly intimate contexts there will be occasional deception or self-oriented motivations. Serious selfishness or exploitation is strongly resisted, even to the point of assassination (Boehm 2012). However, in modern hunter-gatherer contexts, many people can 'get away with' a low level of individualistic motivations or deception at certain times. Peterson described, for example, how the Australian Pintupi uphold the common hunter-gatherer ethic of food sharing, yet tolerate a certain level of hiding food to prevent others from asking for it (Peterson 1993). Likewise, Hadza men consume more food away from campsites, where they are not seen, rather than visibly eating something that might be shared (Berbesque et al. 2016). Equally, whilst people may not always feel like helping others' infants, sharing food or caring for the ill, unlike other animals we recognise that social reputation is affected by not seeming generous of time or effort. Moreover, even in the most collaborative of setting there will still be some people whose attachment insecurities will influence how genuinely they are about others' wellbeing. The modern Inuit, for example, acknowledge that orphans tend to be more competitive (and less genuinely motivated by others' needs) than those who have experienced a more secure upbringing (Briggs 1970).

These limitations mean that we can rarely place too much emphasis on any isolated example of helping behaviour. Broader patterns remain reliable, nonetheless. Genuine motivations are far more prevalent than calculated ones, and the most parsimonious (and simplest) explanation is that of an immediate uncalculated response, meaning it is reasonable to infer genuine compassion when we see widespread evidence for care of the injured (Flack and de Waal 2000). This does not mean that there are no exceptions. Capacities to be cunning, deceptive and calculated in response to others' needs clearly evolved in a constant and complex dynamic alongside those to convince others of genuine intentions, to detect deception and to punish cheats (de Quervain et al. 2004); see Chapter 3. These will certainly be present in cognitively modern humans and guite possibly much earlier. Sustained care for others, and other prosocial collaborative behaviours such as widespread food sharing, can only be sustained where the majority of individuals are genuinely altruistic, based on shared emotional responses to those in need (Egas and Riedl 2008). Nonetheless, a certain realism about human nature suggests that some will always be 'cheating' and no one is genuinely compassionate all of the time.

These potential complex variations imply that we should be careful not to make interpretations based on any single instance of probable care, though broad patterns occurring over long periods of time, as outlined above, withstand scrutiny. Moreover, these broad patterns of interdependence and response to vulnerability are reflected in other areas of the archaeological record.

Other realms of material evidence for helping those in need

We have focused here on evidence for care for illness and injury. However, whilst survival from injuries is the most obvious realm of evidence for care and compassion, it also fits within other realms of evidence.

In broad terms, evidence for extended helping of those with illnesses and injuries fits with other lines of evidence for key social changes. These include evidence for extended childhoods, implying collaborative infant care, as well as evidence for the hunting and sharing of large game, requiring collaborative effort. These different elements of responses to needs and vulnerabilities imply emotional attunement, sharing and generosity were emerging as a response to increasing interdependence from at least 2 million years ago (Smith et al. 2012; Whiten and Erdal 2012).

There are also more specific lines of evidence indicating closer emotional relationships and empathetic responses. The most obvious are mortuary practices. There is potentially some evidence of mortuary ritual as early as 3 million years ago, though evidence becomes more frequent after half a million years ago (Pettitt 2013). In some cases, it is hard to avoid the sense of emotional connection in life shown by the care afforded to the deceased. One example of such is the careful burial of a Neanderthal child at Dederiyeh Cave, Syria, with a flint flake carefully placed on their heart and stone above their head, likely as a collective response to a sense of loss (Spikins et al. 2014). As we have seen in Chapter 2, affective empathy for the living is often linked to particular grief-like attitudes at death, shown in species as widely separated as jays (Iglesias, McElreath, and Patricelli 2012), dingoes (Appleby, Smith, and Jones 2013) and chimpanzees (Biro et al. 2010).

A response to vulnerability is also evident beyond relationships with other people. Later in the archaeological record we see direct evidence for something we might see as animal companions, in the form of animals such as dogs buried with people or as if they were people (Morey 2010) (discussed in more detail in Chapter 6). However, even around the time of early *Homo* groups, animals were more than just an objectified food source. Handaxes made from elephant bone, found from about 1.4 million years ago, for example, are less practical than their stone counterparts and suggest that elephants had some particular meaning (Barkai 2021; Zutovski and Barkai 2015). Humans might even have recognised their empathy and capacity to care for others. By the time of archaic humans, such as Neander-thals, several different types of artefacts suggest a more complex relationship with animals, including the use of raptor talons and feathers presumably as decoration (Romandini et al. 2014).

It is also particularly notable that the earliest examples of what we term 'art' show the characteristic *infant-like* proportions that prompt empathetic responses today. The Makapansgat pebble, for example, not created by humans but carried several kilometres by an australopithecine to the site of Makapansgat in South Africa, has baby-like face proportions. Similarly, the Berekhat Ram figurine from Israel, dated to 250,000–700,000bp, has infant proportions, and the first construction of a human face, the Roche-Cotard mask, made by Neanderthals and dated to 33,000bp, also has infant-like proportions. This form suggests that, whatever their appeal as 'art', a response to vulnerability was also important in the creation and use of these objects (Spikins et al. 2014). These may be evidence of the sensitivity that is critical to human attachment and learning. Attachment processes and a drive to care for objects may even be an unrecognised part of how much handled items of Upper Palaeolithic portable art may have provided comfort, much like treasured jewellery today (Bell and Spikins 2018), discussed in Chapter 5.

The effects of a drive to care for things in the world around us can be felt in far more varied spheres than we might imagine.

Implications: a long evolutionary history of human vulnerability, compassion and interdependence

There are a number of implications arising from evidence for care for illness and injury and its association with other changes taking place during human origins.

Care for adults who are vulnerable, over either the short or the long term, affects the whole structure of communities (see Figure 2.12). On a biological level, care for injury and illness changes the parameters over which selection pressures operate. Assisted childbirth, for example, increases infant survival and changes pressures on female pelvis size and shape, whilst support to allow bone breakage can reduce selective pressures on robusticity (see, for example, Stieglitz et al. 2020). On an economic and ecological level, recovery from injury allows humans to move into niches with high injury risks, such as those involving hunting dangerous animals (Spikins et al. 2019). Socially, care for vulnerable adults leads to increasing life expectancy, generating older individuals able to provide extra care for infants or support parents, and able to pass on important knowledge and skills (Spikins

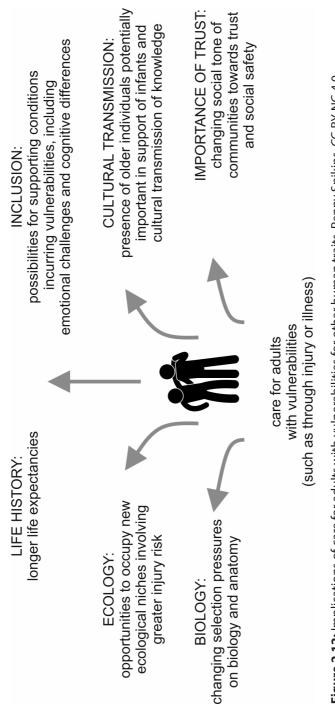


Figure 2.12: Implications of care for adults with vulnerabilities for other human traits. Penny Spikins, CC BY-NC 4.0.

et al. 2019). Older men amongst the Aché of Paraguay, for example, have a much higher rate of hunting efficiency, despite being less physically strong than their younger counterparts, as hunting requires much skill, learnt over many years or even decades (Koster et al. 2020; Walker et al. 2002). Being able to support occasional vulnerabilities also opens up possibilities of supporting individuals with conditions incurring occasional dependencies on others, including emotional challenges or cognitive differences (discussed in Chapter 3). Care also makes trust important to facilitate give and take, and opens up the possibility of developing communities with a sense of social safety (also discussed in Chapter 3).

Care for vulnerable adults also changes how we view our evolutionary past and suggests that we need to reappraise our narrative of human independence to one of interdependence, vulnerability and response. A fundamental interdependence, of which care for others' health and a reliance on others for our own is only part, seems to have been part of our evolutionary history from as far back as 2 million years ago. Much as we might like to portray an image of ourselves as physically invulnerable and independent, the average human from at least 2 million years ago onwards is likely to have suffered a range of illnesses and injuries, many of which required help from others. Almost all skeletal remains demonstrate a range of such pathologies (Trinkaus 2018b). Moreover, shared resilience comes with compromises in terms of individual emotional vulnerability – susceptibility to others distress and a desire to help, and a certain other-focused emotional sensitivity.

We can see these interdependencies and vulnerabilities today. A fundamental dependence on others for survival is evident in modern hunting and gathering societies. For these societies, survival itself depends on willing care from others at times of need. Amongst the Aché of Paraguay, adult males are typically provisioned or cared for by others for 21% of potential hunting days when unable to hunt due to injury or illness (Gurven et al. 2000; Hill and Hurtado 2009), for example, and similar rates have been recorded amongst the Efe of the Ituri forest (Bailey 1991). Seventy-five per cent of adults amongst the Tsimane were unable to get out of bed at least once in a three-month period, for example due to being incapacitated by illness or injury (Hill and Hurtado 2009), and this period of illness lasted more than three days in over 90% of cases (Gurven et al. 2012). It is also common to experience longer periods of incapacitation and care. Eightyfive per cent of men in the Arroya Bandera Aché had been ill or injured for at least a month over a seven-year period and would not have survived without care from others (Hill and Hurtado 2009). Willing care, regardless of the probability of survival, makes a significant difference to recovery. Healthcare provisioning significantly reduced juvenile mortality amongst the Shiwiar forager-horticulturalists, with half of the adults being incapacitated and unable to find food for themselves for at least a month (Sugiyama 2001; Sugiyama 2004).

Sharing health by caring and provisioning the ill and injured is only one aspect of a life fundamentally based on sharing in these societies. Sharing of food resources has a function for survival, minimising any individual's risk of starving themselves or being unable to provide for infants, and enhances survival of the whole group in similar ways (Ringen, Duda, and Jaeggi 2019). Most hunter-gatherers hunt collaboratively, and share the proceeds with other members of the group that they live with, and not just their kin, according to their needs. This means that, though some individuals tend to benefit more than others, overall everyone benefits from being buffered from days when they fail to bring home enough food for themselves or their family (Chapais 2013). The vulnerable consistently receive more food than the most able (Wood and Marlowe 2013). Meat, in particular, is shared both within families and between them, according to needs rather than previous contributions or status and despite how hungry the giver may be (Dyble et al. 2016; Wood and Marlowe 2013). Sharing food, however, is also about promoting harmony in social relationships (Lavi and Friesem 2019) and demonstrating self-control on others' behalves (Green and Spikins 2020).

A reliance on other people may not be as obvious in modern industrialised societies as it is in modern foragers but it is no less significant. We are all physically vulnerable at different stages of our lives, from infancy, pregnancy and childbirth, illness or injury and old age. More than this, we are also emotionally vulnerable (discussed in Part 2), and susceptible to loneliness, anxiety or the effects of unfairness or exclusion. The origin of these vulnerabilities lies in those societies that first depended on each other to survive. The more mutual survival depends on motivations to respond

to others' vulnerabilities and others' response to our own needs, the greater human sensitivities to others' welfare must become.

It might seem surprising that changes in emotional motivations seem to predate changes in complex cognition, particularly as we like to believe that our human intelligence sets us apart from other animals. As we have seen, it was after 2 million years ago that humans developed new and highly effective types of collaboration, effectively working 'like a single predatory organism' in their new hunting niche (Whiten and Erdal 2012). It is easy to assume, working from our own ideological norms, that this collaboration was built primarily on strategic goals, better communication or abilities to plan. However, in reality, moving into a new ecological niche was much more about sharing, mutual vulnerability and a human response to vulnerability.

That there is clearly no simple progression of more recognisably humanlike forms might also be surprising. Yet the anatomical record demonstrates alternative pathways, from those of the paranthropines to that of *Homo naledi*, and we cannot help but wonder what other branches of 'human' remain to be discovered or, indeed, perhaps might never be found.

Further, whilst it seems reasonable to conclude that a sensitivity to others and emotional motivations to help are perhaps the most significant development in our evolutionary past, does it follow, however, that this capacity elevates humans above other animals? Given that a widespread willingness to respond to vulnerable infants in the group, to share risks and food, and to care for the ill and injured is shared, at least with African wild dogs if not other social animals besides, this seems difficult to argue. Perhaps those traits such as complex language or cultural learning that mark us out as different are *less critical* to our origins than those that might be distinctive for an ape, but link us to other species rather than dividing us from them. Perhaps, as Anderson notes, "we" (or at least those of "us" of a Western cultural tradition) urgently need to overcome the still lingering idea that being human means rising above our worldly, and indeed our animal existence' (Anderson 2019: 66).

There are, of course, many questions remaining. It is difficult to determine how dependent the earliest societies were on care for vulnerable adults for their survival, for example. Certainly, such care may have been part of their abilities to confront predators and hunt dangerous animals whilst living with the consequences in terms of injury risks. Care for vulnerable adults almost certainly played a role at some point in our evolutionary past in allowing longer lifespans and the involvement of grandparents in infant care, as well as in the cultural transmission of knowledge, but whether this happened early in our evolutionary origins or rather later remains to be explored. We may imagine that care extended across a range of vulnerabilities, including not only physical vulnerabilities but also emotional or mental health issues. However, the latter typically leave no surviving trace in skeletal remains, making this difficult to determine. It also seems likely that care played a social role as well as a practical one, not only forging strong bonds but also promoting a sense of safety and trust that is essential to a human willingness to act in others' interests. This is, equally, a harder area to assess from the material record (discussed in Chapter 3). Care for adults made vulnerable through illness or injury is also likely to be intimately related to care of vulnerable young or vulnerable elderly, though how these types of care are related to each other remains to be understood. In modern hunting-gathering societies, bone fractures increase substantially with age. More elderly members of groups are less physically able to take on some foraging tasks, for example, but nonetheless bring important knowledge and skills in less physically demanding areas such as in tool making (Stieglitz et al. 2020). It is not only care for adults with temporary vulnerabilities but motivations to care for anyone who is vulnerable that will have transformed societies in important and, as yet, not fully understood ways.

Moreover, there is much to reflect on. We cannot help but wonder whether a new narrative of human 'success', as based not on individual performance or intellect but on emotional connection, human vulnerability and response, might cast some of our modern assumptions about human 'value' in terms of competition or intellectual merit in a new light.

Conclusions

That care for adults who were vulnerable through injury or illness was a significant feature of our evolutionary origins is rarely, if ever, mentioned in accounts of our human origins. Our own discomfort with vulnerability may partly explain this apparent paradox. In many modern industrialised cultures, a focus on being independent and competitive can make any

dependence on others feel deeply uncomfortable. However, extensive evidence for care for illness and injury, of which Shanidar 1 is only one example, suggests that our early ancestors were people who cared deeply for each other, and were prepared to go to great lengths on each other's behalf. These were populations for whom vulnerabilities and sharing responses from others were common.

As we have seen in Chapter 1, there are adaptive explanations for increasing significance of emotional dispositions towards helping others and responding to vulnerability. As well as being fundamental to being human, the archaeological record for an increasing prevalence and intensity of care suggests that changes in emotional dispositions were far more key to social transformation than has been assumed. An apparently simple response, to care for others in need or distress, becomes in humans an integral part of how societies work, the so-called 'glue' that holds us together. Rather than our intellectual capacity for language or technological skills making us human, our emotional connections to others and tendencies to respond to their vulnerabilities may have been more important.

Extended tendencies to focus on others, and be emotionally motivated to act on their behalf, did not come without costs. Collaboration based on emotional motivations comes at an individual cost of sensitivity to others' distress. Furthermore, in an evolutionary context, the more interdependent social communities became, and the greater investments made to helping others, the more important it will have been to know who one could trust – whose motivations were genuine, and whose were not. Here began our worries and anxieties about what others think about us, and who we can trust (explored in Chapter 3).

Key points

 After 2 million years ago, we see evidence for care for vulnerable adult humans who suffer illness or injury. This seems to be part of a critical process of transformation in emotional motivations within early members of the genus *Homo* and which includes motivations to help others in other realms such as hunting, food sharing and infant care.

- This significant transformation towards greater interdependence and emotional motivations to respond to vulnerability may represent a shift in response to ecological opportunities or changes, and shares similarities with the emotional responses to other group members seen in animals such as social carnivores.
- More extended periods of care, and more complex cognitive planning and knowledge involved in long-term care, appear later in human evolution, particularly in archaic humans. If any differences are apparent between care in archaic and modern humans, they are subtle and probably related to cultural context rather than emotional responses.
- Care for vulnerable adults has potentially significant implications for biology, subsistence practices, social relationships, cultures and the emotional connections within communities. The importance of such care also suggests a reappraisal of our assumptions about key driving factors in our evolutionary past.

References

- Abbott, S., Erik Trinkaus, and D. B. Burr. 1996. 'Dynamic Bone Remodeling in Later Pleistocene Fossil Hominids.' *American Journal of Physical Anthropology* 99 (4): 585–601.
- Anderson, Kay J. 2019. 'Modern Ontologies of the 'More-than-Animal' Human: Provincialising Humanism for the Present Day.' In: Martin Porr and Jacqueline Matthews (eds.) *Interrogating Human Origins: Decolonisation and the Deep Human Past*: 56–71. Routledge.
- Antón, Susan C., Richard Potts, and Leslie C. Aiello. 2014. 'Human Evolution. Evolution of Early Homo: An Integrated Biological Perspective.' *Science* 345 (6192): 1236828.
- Appleby, Rob, Bradley Smith, and Darryl Jones. 2013. 'Observations of a Free-Ranging Adult Female Dingo (Canis Dingo) and Littermates' Responses to the Death of a Pup.' *Behavioural Processes* 96 (June): 42–46.
- Aveling, E. M., and C. Heron. 1999. 'Chewing Tar in the Early Holocene: An Archaeological and Ethnographic Evaluation.' *Antiquity* 73 (281): 579–84.
- Bailey, Robert C. 1991. '*The Behavioral Ecology of Efe Pygmy Men in the Ituri Forest, Zaire*', Anthropological Papers, Museum of Anthropology, University of Michigan No. 86. Ann Arbor.
- Balme, Jane, and Sandra Bowdler. 2006. 'Spear and Digging Stick: The Origin of Gender and Its Implications for the Colonization of New Continents.' *Journal of Social Archaeology* 6 (3): 379–401.
- Balter, Vincent, José Braga, Philippe Télouk, and J. Francis Thackeray. 2012. 'Evidence for Dietary Change but Not Landscape Use in South African Early Hominins.' *Nature* 489 (7417): 558–60.
- Barkai, Ran. 2021. 'The Elephant in the Handaxe: Lower Palaeolithic Ontologies and Representations.' *Cambridge Archaeological Journal* 31 (2): 1–13.
- Barkai, Ran, Jordi Rosell, Ruth Blasco, and Avi Gopher. 2017. 'Fire for a Reason: Barbecue at Middle Pleistocene Qesem Cave, Israel.' *Current Anthropology* 58 (S16): S314–28.
- Bell, Taryn, and Penny Spikins. 2018. 'The Object of My Affection: The Material Culture of Attachment'. *Time and Mind* 11 (1): 23–39.
- Berbesque, J. Colette, Brian M. Wood, Alyssa N. Crittenden, Audax Mabulla, and Frank W. Marlowe. 2016. 'Eat First, Share Later: Hadza Hunter-Gatherer Men Consume More While Foraging than in Central Places.'

Evolution and Human Behavior: Official Journal of the Human Behavior and Evolution Society 37 (4): 281–86.

- Berger, Lee R., John Hawks, Darryl J. de Ruiter, Steven E. Churchill, Peter Schmid, Lucas K. Delezene, Tracy L. Kivell, et al. 2015. 'Homo Naledi, a New Species of the Genus Homo from the Dinaledi Chamber, South Africa.' *eLife* 4: e09560.
- Berger, Thomas D., and Erik Trinkaus. 1995. 'Patterns of Trauma among the Neandertals.' *Journal of Archaeological Science* 22 (6): 841–52.
- Bickerton, Derek, and Eörs Szathmáry. 2011. 'Confrontational Scavenging as a Possible Source for Language and Cooperation.' *BMC Evolutionary Biology* 11 (September): 261.
- Biro, Dora, Tatyana Humle, Kathelijne Koops, Claudia Sousa, Misato Hayashi, and Tetsuro Matsuzawa. 2010. 'Chimpanzee Mothers at Bossou, Guinea Carry the Mummified Remains of Their Dead Infants.' *Current Biology: CB* 20 (8): R351–52.
- Bleed, Peter. 1986. 'The Optimal Design of Hunting Weapons: Maintainability or Reliability'. *American Antiquity* 51 (4): 737–47.
- Böckler, Anne, Anita Tusche, and Tania Singer. 2016. 'The Structure of Human Prosociality: Differentiating Altruistically Motivated, Norm Motivated, Strategically Motivated, and Self-Reported Prosocial Behavior.' *Social Psychological and Personality Science* 7 (6): 530–41.
- Boehm, Christopher. 2012. *Moral Origins: The Evolution of Virtue, Altruism, and Shame*. Basic Books.
- Bonmatí, Alejandro, Asier Gómez-Olivencia, Juan Luis Arsuaga, José Miguel Carretero, Ana Gracia, Ignacio Martínez, Carlos Lorenzo, José María Bermúdez de Castro, and Eudald Carbonell. 2010. 'Middle Pleistocene Lower Back and Pelvis from an Aged Human Individual from the Sima de los Huesos Site, Spain.' *Proceedings of the National Academy of Sciences* 107 (43): 18386–91.
- Bonmatí, Alejandro, Asier Gómez-Olivencia, Juan Luis Arsuaga, José Miguel Carretero, Ana Gracia, Ignacio Martínez, and Carlos Lorenzo. 2011. 'El Caso de Elvis El Viejo de La Sima de los Huesos.' *Dendra Médica. Revista de Humanidades* 10 (2): 138–46.
- Bouyssonie, Amédée, Jean Bouyssonie, and Louis Bardon. 1908. 'Découverte D'un Squelette Humain Moustérien à La Bouffia de La Chapelle-Aux-Saints (Corrèze).' *L'Anthropologie* 19: 513–18.
- Briggs, Jean L. 1970. *Never in Anger: Portrait of an Eskimo Family*. Vol. 12. Harvard University Press.

- Burkart, J. M., O. Allon, F. Amici, C. Fichtel, C. Finkenwirth, A. Heschl, J. Huber, et al. 2014. 'The Evolutionary Origin of Human Hyper-Cooperation.' *Nature Communications* 5 (August): 4747.
- Carbonell, Eudald, and Marina Mosquera. 2006/1. 'The Emergence of a Symbolic Behaviour: The Sepulchral Pit of Sima de los Huesos, Sierra de Atapuerca, Burgos, Spain'. *Comptes Rendus. Palevol* 5 (1–2): 155–60.
- Carrier, David R., and Michael H. Morgan. 2015. 'Protective Buttressing of the Hominin Face.' *Biological Reviews of the Cambridge Philosophical Society* 90 (1): 330–46.
- Carter, Melinda L., Herman Pontzer, Richard W. Wrangham, and Julian Kerbis Peterhans. 2008. 'Skeletal Pathology in Pan Troglodytes Schweinfurthii in Kibale National Park, Uganda.' *American Journal of Physical Anthropology* 135 (4): 389–403.
- Cerling, Thure E., Emma Mbua, Francis M. Kirera, Fredrick Kyalo Manthi, Frederick E. Grine, Meave G. Leakey, Matt Sponheimer, and Kevin T. Uno. 2011. 'Diet of Paranthropus Boisei in the Early Pleistocene of East Africa.' *Proceedings of the National Academy of Sciences of the United States of America* 108 (23): 9337–41.
- Chapais, Bernard. 2013. 'Monogamy, Strongly Bonded Groups, and the Evolution of Human Social Structure'. *Evolutionary Anthropology* 22 (2): 52–65.
- Chazan, Michael. 2021 in press. Early hominin group size: A perspective from Bestwood 1, Northern Cape Province, South Africa, *Quaternary International*. Available at: https://doi.org/10.1016/j.quaint.2021.05.017. Accessed 27/06/21.
- Churchill, Steven E., Robert G. Franciscus, Hilary A. McKean-Peraza, Julie A. Daniel, and Brittany R. Warren. 2009. 'Shanidar 3 Neandertal Rib Puncture Wound and Paleolithic Weaponry'. *Journal of Human Evolution* 57 (2): 163–78.
- Cowgill, L. W., M. B. Mednikova, A. P. Buzhilova, and Erik Trinkaus. 2015. ' The Sunghir 3 Upper Paleolithic Juvenile: Pathology versus Persistence in the Paleolithic.' *International Journal of Osteoarchaeology* 25 (2): 176–87.
- Crubézy, E., and E. Trinkaus. 1992. 'Shanidar 1: A Case of Hyperostotic Disease (DISH) in the Middle Paleolithic.' *American Journal of Physical Anthropology* 89 (4): 411–20.
- Davies, Robert, and Simon Underdown. 2006. 'The Neanderthals: A Social Synthesis'. *Cambridge Archaeological Journal* 16 (2): 145–64.

- Dawson, James E., and Erik Trinkaus. 1997. 'Vertebral Osteoarthritis of the La Chapelle-Aux-Saints 1 Neanderthal'. *Journal of Archaeological Science* 24 (11): 1015–21.
- Degusta, David. 2002. 'Comparative Skeletal Pathology and the Case for Conspecific Care in Middle Pleistocene Hominids'. *Journal of Archaeological Science* 29 (12): 1435–38.
- DeGusta, David. 2003. 'Aubesier 11 Is Not Evidence of Neanderthal Conspecific Care'. *Journal of Human Evolution* 45 (1): 91–94.
- Demuru, Elisa, Pier Francesco Ferrari, and Elisabetta Palagi. 2018. 'Is Birth Attendance a Uniquely Human Feature? New Evidence Suggests That Bonobo Females Protect and Support the Parturient.' Evolution and Human Behavior: Official Journal of the Human Behavior and Evolution Society 39 (5): 502–10.
- de Quervain, Dominique J-F, Urs Fischbacher, Valerie Treyer, Melanie Schellhammer, Ulrich Schnyder, Alfred Buck, and Ernst Fehr. 2004. 'The Neural Basis of Altruistic Punishment'. *Science* 305 (5688): 1254–58.
- Dettwyler, Katherine A. 1991. 'Can Paleopathology Provide Evidence for "Compassion"?' American Journal of Physical Anthropology 84 (4): 375–84.
- Dibble, Harold L., Vera Aldeias, Paul Goldberg, Shannon P. McPherron, Dennis Sandgathe, and Teresa E. Steele. 2015. 'A Critical Look at Evidence from La Chapelle-Aux-Saints Supporting an Intentional Neandertal Burial'. *Journal of Archaeological Science* 53 (Supplement C): 649–57.
- Dolan, Sean Gregory. 2011. 'A Critical Examination of the Bone Pathology of KNM-ER 1808, a 1.6 Million Year Old Homo Erectus from Koobi Fora, Kenya.' Master's thesis, New Mexico State University.
- Domínguez-Rodrigo, Manuel, H. T. Bunn, A. Z. P. Mabulla, E. Baquedano, D. Uribelarrea, A. Pérez-González, A. Gidna, et al. 2014. 'On Meat Eating and Human Evolution: A Taphonomic Analysis of BK4b (Upper Bed II, Olduvai Gorge, Tanzania), and Its Bearing on Hominin Megafaunal Consumption.' *Quaternary International* 322–23 (February): 129–52.
- Domínguez-Rodrigo, Manuel, Travis Rayne Pickering, Fernando Diez-Martín, Audax Mabulla, Charles Musiba, Gonzalo Trancho, Enrique Baquedano, et al. 2012. 'Earliest Porotic Hyperostosis on a 1.5-Million-Year-Old Hominin, Olduvai Gorge, Tanzania'. *PLoS One* 7 (10): e46414.
- Domínguez-Rodrigo, Manuel, Travis Rayne Pickering, Sileshi Semaw, and Michael J. Rogers. 2005. 'Cutmarked Bones from Pliocene Archaeological Sites at Gona, Afar, Ethiopia: Implications for the Function of the World's Oldest Stone Tools.' *Journal of Human Evolution* 48 (2): 109–21.

- Dyble, Mark, James Thompson, Daniel Smith, Gul Deniz Salali, Nikhil Chaudhary, Abigail E. Page, Lucio Vinicuis, Ruth Mace, and Andrea Bamberg Migliano. 2016. 'Networks of Food Sharing Reveal the Functional Significance of Multilevel Sociality in Two Hunter-Gatherer Groups.' *Current Biology: CB* 26 (15): 2017–21.
- Eddie, Diane Marie. 2013. 'Examination of Trauma in a Neandertal Ulna.' Master's thesis, University of Kansas. Available at: https://kuscholarworks .ku.edu/handle/1808/12956. Accessed 27/06/21.
- Egas, Martijn, and Arno Riedl. 2008. 'The Economics of Altruistic Punishment and the Maintenance of Cooperation.' *Proceedings of the Royal Society of London B: Biological Sciences* 275 (1637): 871–78.
- Estalrrich, Almudena, and Antonio Rosas. 2015. 'Division of Labor by Sex and Age in Neandertals: An Approach through the Study of Activity-Related Dental Wear.' *Journal of Human Evolution* 80 (March): 51–63.
- Feldman, Ruth. 2017. 'The Neurobiology of Human Attachments.' *Trends in Cognitive Sciences* 21 (2): 80–99.
- Fisk, G. R., and G. A. Macho. 1992. 'Evidence of a Healed Compression Fracture in a Plio-Pleistocene Hominid Talus from Sterkfontein, South Africa.' *International Journal of Osteoarchaeology* 2 (4): 325–32.
- Flack, Jessica C., and Frans B. M. De Waal. 2000. "Any Animal Whatever". Darwinian Building Blocks of Morality in Monkeys and Apes.' Journal of Consciousness Studies 7 (1–2): 1–29.
- Foley, Robert. 2016. 'Mosaic Evolution and the Pattern of Transitions in the Hominin Lineage.' *Philosophical Transactions of the Royal Society of London. Series B, Biological Sciences* 371 (1698): 20150244.
- Formicola, V. 2007. 'From the Sunghir Children to the Romito Dwarf.' *Current Anthropology* 48 (3): 446–53.
- Gilbert, P. 2005. 'Compassion and Cruelty: A Biopsychosocial Approach.' In: P. Gilbert (ed.) *Compassion: Conceptualisations, Research and Use in Psychotherapy*: 9–74. Routledge.
- Gilmore, Cassandra C., and Timothy D. Weaver. 2016. 'Comparative Perspective on Antemortem Tooth Loss in Neandertals'. *Journal of Human Evolution* 92 (March): 80–90.
- Gracia, Ana, Juan Luis Arsuaga, Ignacio Martínez, Carlos Lorenzo, José Miguel Carretero, José María Bermúdez de Castro, and Eudald Carbonell. 2009. 'Craniosynostosis in the Middle Pleistocene Human Cranium 14 from the Sima de los Huesos, Atapuerca, Spain'. *Proceedings of the National Academy of Sciences of the United States of America* 106 (16): 6573–78.

- Graves, Ronda R., Amy C. Lupo, Robert C. McCarthy, Daniel J. Wescott, and Deborah L. Cunningham. 2010. 'Just How Strapping Was KNM-WT 15000?' *Journal of Human Evolution* 59 (5): 542–54.
- Green, James, and Penny Spikins. 2020. 'Not Just a Virtue: The Evolution of Self-Control.' *Time and Mind* 13 (2): 117–39.
- Grove, Matt. 2011. 'Speciation, Diversity, and Mode 1 Technologies: The Impact of Variability Selection'. *Journal of Human Evolution* 61 (3): 306–19.
- Grove, Matt, Eiluned Pearce, and R. I. M. Dunbar. 2012. 'Fission-Fusion and the Evolution of Hominin Social Systems.' *Journal of Human Evolution* 62 (2): 191–200.
- Gurven, Michael, W. Allen-Arave, K. Hill, and M. Hurtado. 2000. "It's a Wonderful Life". Signaling Generosity among the Aché of Paraguay. *Evolution and Human Behavior: Official Journal of the Human Behavior and Evolution Society* 21 (4): 263–82.
- Gurven, Michael, Jonathan Stieglitz, Paul L. Hooper, Cristina Gomes, and Hillard Kaplan. 2012. 'From the Womb to the Tomb: The Role of Transfers in Shaping the Evolved Human Life History'. *Experimental Gerontology* 47 (10): 807–13.
- Haeusler, Martin, Regula Schiess, and Thomas Boeni. 2013. 'Evidence for Juvenile Disc Herniation in a Homo Erectus Boy Skeleton'. *Spine* 38 (3): E123–28.
- Hardy, Karen. 2018. 'Plant Use in the Lower and Middle Palaeolithic: Food, Medicine and Raw Materials.' *Quaternary Science Reviews* 191 (July): 393–405.
- Hardy, Karen. 2019. 'Paleomedicine and the Use of Plant Secondary Compounds in the Paleolithic and Early Neolithic.' *Evolutionary Anthropology* 28 (2): 60–71.
- Hardy, Karen, Jennie Brand-Miller, Katherine D. Brown, Mark G. Thomas, and Les Copeland. 2015. 'The Importance of Dietary Carbohydrate in Human Evolution.' *The Quarterly Review of Biology* 90 (3): 251–68.
- Hardy, Karen, Stephen Buckley, Matthew J. Collins, Almudena Estalrrich, Don Brothwell, Les Copeland, Antonio García-Tabernero, et al. 2012. 'Neanderthal Medics? Evidence for Food, Cooking, and Medicinal Plants Entrapped in Dental Calculus.' *Die Naturwissenschaften* 99 (8): 617–26.
- Hare, B. 2017. 'Survival of the Friendliest: Homo Sapiens Evolved via Selection for Prosociality.' *Annual Review of Psychology* 68: 155–86.
- Harmand, Sonia, Jason E. Lewis, Craig S. Feibel, Christopher J. Lepre, Sandrine Prat, Arnaud Lenoble, Xavier Boës, et al. 2015. '3.3-Million-Year-Old Stone Tools from Lomekwi 3, West Turkana, Kenya.' *Nature* 521 (7552): 310–15.

- Heim, Jean-Louis. 1976. 'Les Hommes Fossiles de La Ferrassie, Tomo I.' Archives de l'Institut de Paléontologie Humaine 35. Paris: Masson.
- Hill, Kim, and A. Magdalena Hurtado. 2009. 'Cooperative Breeding in South American Hunter-Gatherers.' *Proceedings. Biological Sciences/The Royal Society* 276 (1674): 3863–70.
- Holloway, Ralph L., Shawn D. Hurst, Heather M. Garvin, P. Thomas Schoenemann, William B. Vanti, Lee R. Berger, and John Hawks. 2018. 'Endocast Morphology of Homo Naledi from the Dinaledi Chamber, South Africa.' *Proceedings of the National Academy of Sciences of the United States of America* 115 (22): 5738–43.

Hrdy, Sarah B. 2011. Mothers and Others. Harvard University Press.

- Hrdy, Sarah Blaffer, and Judith M. Burkart. 2020. 'The Emergence of Emotionally Modern Humans: Implications for Language and Learning.' *Phil*osophical Transactions of the Royal Society of London. Series B, Biological Sciences 375 (1803): 20190499.
- Hublin, Jean-Jacques. 2009. 'The Prehistory of Compassion'. *Proceedings of the National Academy of Sciences of the United States of America* 106 (16): 6429–30.
- Iglesias, T. L., R. McElreath, and G. L. Patricelli. 2012. 'Western Scrub-Jay Funerals: Cacophonous Aggregations in Response to Dead Conspecifics.' *Animal Behaviour* 84 (5): 1103–11.
- Isaac, Glynn Llywelyn, and Barbara Isaac. 1977. *Olorgesailie: Archeological Studies of a Middle Pleistocene Lake Basin in Kenya*. University of Chicago Press.
- Isler, Karin, and Carel P. van Schaik. 2012. 'How Our Ancestors Broke through the Gray Ceiling: Comparative Evidence for Cooperative Breeding in Early Homo.' *Current Anthropology* 53 (S6): S453–65.
- Jefferson, K. L. 2004. 'The Possible Selection of the Sickle Cell Trait in Early Homo.' Master's thesis, Florida State University.
- Kent, Laura. 2017. 'Health-Related Care for the Neanderthal Shanidar.' ANU Undergraduate Research Journal: 2016 8: 83–91.
- Kessler, Sharon. 2020. 'Why Care: Complex Evolutionary History of Human Healthcare Networks'. *Frontiers in Psychology* 11: 199.

Kessler, Sharon E., Tyler R. Bonnell, Richard W. Byrne, and Colin A. Chapman. 2017. 'Selection to Outsmart the Germs: The Evolution of Disease Recognition and Social Cognition.' *Journal of Human Evolution* 108 (July): 92–109.

Koster, Jeremy, Richard McElreath, Kim Hill, Douglas Yu, Glenn Shepard Jr, Nathalie van Vliet, Michael Gurven, et al. 2020. 'The Life History of Human Foraging: Cross-Cultural and Individual Variation.' *Science Advances* 6 (26): eaax9070.

- Kuhn, Steven L., Mary C. Stiner, Guy BarOz, Mina WeinsteinEvron, Jean-Pierre BocquetAppel, Erella Hovers, Katharine MacDonald, Wil Roebroeks, Kenneth Martnez, and John J. Shea. 2006. 'What's a Mother to Do? The Division of Labor among Neandertals and Modern Humans in Eurasia.' *Current Anthropology* 47 (6): 953–81.
- Lavi, Noa, and David E. Friesem. 2019. *Towards a Broader View of Hunter-Gatherer Sharing*. Cambridge: MacDonald Institute Monographs. DOI: https://doi.org/10.17863/CAM.47185.
- Lordkipanidze, David, Abesalom Vekua, Reid Ferring, G. Philip Rightmire, Jordi Agusti, Gocha Kiladze, Alexander Mouskhelishvili, et al. 2005. 'Anthropology: The Earliest Toothless Hominin Skull.' *Nature* 434 (7034): 717–18.
- Lozano, Marina, Maria Eulàlia Subirà, José Aparicio, Carlos Lorenzo, and Gala Gómez-Merino. 2013. 'Toothpicking and Periodontal Disease in a Neanderthal Specimen from Cova Foradà Site (Valencia, Spain).'*PLoS One* 8 (10): e76852.
- Madison, Paige. 2020. 'Characterized by Darkness: Reconsidering the Origins of the Brutish Neanderthal.' *Journal of the History of Biology* 53 (4): 493–519.
- Mallegni, Francesco, and Pier Francesco Fabbri. 1995. 'The Human Skeletal Remains from the Upper Paleolithic Burials Found in Romito Cave (Papasidero, Cosenza, Italy).' *Cahiers Du Centre de Recherches Anthropologiques* 3 (January): 99–137.
- Marlowe, Frank W., and Julia C. Berbesque. 2009. 'Tubers as Fallback Foods and Their Impact on Hadza Hunter-Gatherers.' *American Journal of Physical Anthropology* 140 (4): 751–58.
- Matsumoto, Takuya, Noriko Itoh, Sana Inoue, and Michio Nakamura. 2016. 'An Observation of a Severely Disabled Infant Chimpanzee in the Wild and Her Interactions with Her Mother.' *Primates; Journal of Primatology* 57 (1): 3–7.
- McIntosh, Scott E., Drew Leemon, Joshua Visitacion, Tod Schimelpfenig, and David Fosnocht. 2007. 'Medical Incidents and Evacuations on Wilderness Expeditions.' *Wilderness & Environmental Medicine* 18 (4): 298–304.
- McPherron, Shannon P., Zeresenay Alemseged, Curtis W. Marean, Jonathan G. Wynn, Denné Reed, Denis Geraads, René Bobe, and Hamdallah A. Béarat. 2010. 'Evidence for Stone-Tool-Assisted Consumption of Animal Tissues before 3.39 Million Years Ago at Dikika, Ethiopia.' *Nature* 466 (7308): 857–60.

- Morey, Darcy. 2010. *Dogs: Domestication and the Development of a Social Bond*. Cambridge University Press.
- Munn, Julie. 2006. 'Effects of Injury on the Locomotion of Free-Living Chimpanzees in the Budongo Forest Reserve, Uganda.' *Primates of Western Uganda*: 259–80.
- Pante, Michael C., Jackson K. Njau, Blaire Hensley-Marschand, Trevor L. Keevil, Carmen Martín-Ramos, Renata Franco Peters, and Ignacio de la Torre. 2018. 'The Carnivorous Feeding Behavior of Early Homo at HWK EE, Bed II, Olduvai Gorge, Tanzania.' *Journal of Human Evolution* 120 (July): 215–35.
- Peterson, Nicolas. 1993. 'Demand Sharing: Reciprocity and the Pressure for Generosity among Foragers'. *American Anthropologist* 95 (4): 860–74.
- Pettitt, P. B. 2000. 'Neanderthal Lifecycles: Developmental and Social Phases in the Lives of the Last Archaics.' *World Archaeology* 31 (3): 351–66.

Pettitt, Paul. 2013. The Palaeolithic Origins of Human Burial. London: Routledge.

- Pickering, Robyn, and Jan D. Kramers. 2010. 'Re-Appraisal of the Stratigraphy and Determination of New U-Pb Dates for the Sterkfontein Hominin Site, South Africa.' *Journal of Human Evolution* 59 (1): 70–86.
- Plavcan, J. Michael. 2012. 'Sexual Size Dimorphism, Canine Dimorphism, and Male-Male Competition in Primates.' *Human Nature* 23 (1): 45–67.
- Plavcan, J. Michael, Charles A. Lockwood, William H. Kimbel, Michael R. Lague, and Elizabeth H. Harmon. 2005. 'Sexual Dimorphism in Australopithecus Afarensis Revisited: How Strong Is the Case for a Human-Like Pattern of Dimorphism?' *Journal of Human Evolution* 48 (3): 313–20.
- Plummer, Thomas, and Laura Bishop. 2016. 'Oldowan Hominin Behavior and Ecology at Kanjera South, Kenya.' Journal of Anthropological Sciences = Rivista Di Antropologia: JASS/Istituto Italiano Di Antropologia 94 (June): 29–40.
- Pomeroy, Emma, Chris O. Hunt, Tim Reynolds, Dlshad Abdulmutalb, Eleni Asouti, Paul Bennett, Marjolein Bosch, et al. 2020. 'Issues of Theory and Method in the Analysis of Paleolithic Mortuary Behavior: A View from Shanidar Cave.' *Evolutionary Anthropology* 29 (5): 263–79.
- Ponce de León, Marcia S., Thibaut Bienvenu, Takeru Akazawa, and Christoph
 P. E. Zollikofer. 2016. 'Brain Development Is Similar in Neanderthals and Modern Humans.' *Current Biology: CB* 26 (14): R665–66.
- Ponce de León, Marcia S., Lubov Golovanova, Vladimir Doronichev, Galina Romanova, Takeru Akazawa, Osamu Kondo, Hajime Ishida, and Christoph P. E. Zollikofer. 2008. 'Neanderthal Brain Size at Birth Provides Insights

into the Evolution of Human Life History'. *Proceedings of the National Academy of Sciences* 105 (37): 13764–68.

- Potts, Richard. 2012. 'Evolution and Environmental Change in Early Human Prehistory.' Annual Review of Anthropology 41: 151–67.
- Potts, Richard. 2013. 'Hominin Evolution in Settings of Strong Environmental Variability.' *Quaternary Science Reviews* 73 (August): 1–13.
- Potts, Richard, and J. Tyler Faith. 2015. 'Alternating High and Low Climate Variability: The Context of Natural Selection and Speciation in Plio-Pleistocene Hominin Evolution.' *Journal of Human Evolution* 87: 5–20.
- Randolph-Quinney, Patrick S., Scott A. Williams, Maryna Steyn, Marc R. Meyer, Jacqueline S. Smilg, Steven E. Churchill, Edward J. Odes, Tanya Augustine, Paul Tafforeau, and Lee R. Berger. 2016. 'Osteogenic Tumour in Australopithecus Sediba: Earliest Hominin Evidence for Neoplastic Disease.' South African Journal of Science 112 (7–8): 1–7.
- Rendu, William, Cédric Beauval, Isabelle Crevecoeur, Priscilla Bayle, Antoine Balzeau, Thierry Bismuth, Laurence Bourguignon, et al. 2014. 'Evidence Supporting an Intentional Neandertal Burial at La Chapelle-Aux-Saints.' Proceedings of the National Academy of Sciences of the United States of America 111 (1): 81–86.
- Rendu, William, Cédric Beauval, Isabelle Crevecoeur, Priscilla Bayle, Antoine Balzeau, Thierry Bismuth, Laurence Bourguignon, et al. 2016. 'Let the Dead Speak...comments on Dibble et al.'s Reply to "Evidence Supporting an Intentional Burial at La Chapelle-Aux-Saints". *Journal of Archaeological Science* 69 (Supplement C): 12–20.
- Ringen, Erik J., Pavel Duda, and Adrian V. Jaeggi. 2019. 'The Evolution of Daily Food Sharing: A Bayesian Phylogenetic Analysis.' Evolution and Human Behavior: Official Journal of the Human Behavior and Evolution Society 40 (4): 375–84.
- Ripamonti, U., J. W. Hoffman, C. Ferretti, and L. C. Roden. 2020. 'A Suggested Intentional Extraction of a Wisdom Tooth: Implies Capacity for Prosocial Behaviour in Homo Erectus.' *South African Dental Journal. Suid Afrikaanse Tandarts Tydskrif* 75 (3): 142–48.
- Roach, Neil T., Andrew Du, Kevin G. Hatala, Kelly R. Ostrofsky, Jonathan S. Reeves, David R. Braun, John W. K. Harris, Anna K. Behrensmeyer, and Brian G. Richmond. 2018. 'Pleistocene Animal Communities of a 1.5 Million-Year-Old Lake Margin Grassland and Their Relationship to Homo Erectus Paleo-ecology'. Journal of Human Evolution 122 (September): 70–83.

- Romandini, Matteo, Marco Peresani, Véronique Laroulandie, Laure Metz, Andreas Pastoors, Manuel Vaquero, and Ludovic Slimak. 2014. 'Convergent Evidence of Eagle Talons Used by Late Neanderthals in Europe: A Further Assessment on Symbolism'. *PLoS One* 9 (7): e101278.
- Rothschild, B. M., I. Hershkovitz, and C. Rothschild. 1995. 'Origin of Yaws in the Pleistocene'. *Nature* 378 (6555): 343–44.
- Russell, M. D. 1987. 'Bone Breakage in the Krapina Hominid Collection.' *American Journal of Physical Anthropology* 72 (3): 373–79.
- Sayer, Emily C., Jessica C. Whitham, and Susan W. Margulis. 2007. 'Who Needs a Forelimb Anyway? Locomotor, Postural and Manipulative Behavior in a One-Armed Gibbon'. *Zoo Biology* 26 (3): 215–22.
- Schaller, George B., and Gordon R. Lowther. 1969. 'The Relevance of Carnivore Behavior to the Study of Early Hominids.' *Southwestern Journal of Anthropology* 25 (4): 307–41.
- Schiess, Regula, Thomas Boeni, Frank Rühli, and Martin Haeusler. 2014. 'Revisiting Scoliosis in the KNM-WT 15000 Homo Erectus Skeleton.' *Journal of Human Evolution* 67 (February): 48–59.
- Schroeder, Lauren, Charles C. Roseman, James M. Cheverud, and Rebecca R. Ackermann. 2014. 'Characterizing the Evolutionary Path(s) to Early Homo'. *PLoS One* 9 (12): e114307.
- Schultz, M. 2006. 'Der Neandertaler Aus Der Kleinen Feldhofer Grotte—Versuch Eine Rekonstruktion Seines Geshundheitsstatus.' *Neanderthal* 2006: 277–318.
- Shea, John J. 2006. 'Child's Play: Reflections on the Invisibility of Children in the Paleolithic Record.' *Evolutionary Anthropology* 15 (6): 212–16.
- Shipman, Pat, Wendy Bosler, Karen Lee Davis, Anna K. Behrensmeyer, R. I. M. Dunbar, Colin P. Groves, Francis Thackeray, and Richard K. Stucky. 1981. 'Butchering of Giant Geladas at an Acheulian Site'. *Current Anthropology* 22 (3): 257–68.
- Skinner, Mark. 1991. 'Bee Brood Consumption: An Alternative Explanation for Hypervitaminosis A in KNM-ER 1808 (Homo Erectus) from Koobi Fora, Kenya'. Journal of Human Evolution 20 (6): 493–503.
- Smith, Jennifer E., Eli M. Swanson, Daphna Reed, and Kay E. Holekamp. 2012. 'Evolution of Cooperation among Mammalian Carnivores and Its Relevance to Hominin Evolution.' *Current Anthropology* 53 (S6): S436–52.

Solecki, Ralph S. 1971. Shanidar, the First Flower People. New York: Knopf.

Spikins, Penny. 2015. *How Compassion Made Us Human: The Evolutionary Origins of Tenderness, Trust and Morality*. Barnsley: Pen and Sword.

- Spikins, Penny. 2019. 'Sharing and Inclusion: Generosity, Trust and Response to Vulnerability in the Distant Past.' In: Noa Levi and David Friesen (eds.)
 Towards a Broader View of Hunter-Gatherer Sharing: 57–66. Cambridge: MacDonald Institute Monographs.
- Spikins, Penny, Gail Hitchens, Andy Needham, and Holly Rutherford. 2014. 'The Cradle of Thought: Growth, Learning, Play and Attachment in Neanderthal Children.' *Oxford Journal of Archaeology* 33 (2): 111–34.
- Spikins, Penny, Andy Needham, Lorna Tilley, and Gail Hitchens. 2018. 'Calculated or Caring? Neanderthal Healthcare in Social Context'. *World Archaeology* 50 (3): 384–403.
- Spikins, Penny, Andy Needham, Barry Wright, Calvin Dytham, Maurizio Gatta, and Gail Hitchens. 2019. 'Living to Fight Another Day: The Ecological and Evolutionary Significance of Neanderthal Healthcare'. *Quaternary Science Reviews* 217: 98–118.
- Stieglitz, Jonathan, Paul L. Hooper, Benjamin C. Trumble, Hillard Kaplan, and Michael D. Gurven. 2020. 'Productivity Loss Associated with Functional Disability in a Contemporary Small-Scale Subsistence Population.' *eLife* 9 (December). DOI: https://doi.org/10.7554/eLife .62883.
- Stokes, Emma, and Richard Byrne. 2006. 'Effect of Snare Injuries on the Fig-Feeding Behavior of Chimpanzees of the Budongo Forest, Uganda.' In: Nicholas E. Newton-Fisher, Hugh Notman, Vernon Reynolds, and James D. Paterson (eds.) *Primates of Western Uganda*: 281–97. New York: Springer.
- Struhsaker, Thomas T., Colin A. Chapman, Theresa R. Pope, and Jeffrey R. Marcus. 2011. 'Healthy Baboon with No Upper Jaw or Nose: An Extreme Case of Adaptability in the Kibale National Park, Uganda'. *Primates; Journal of Primatology* 52 (1): 15–18.
- Sugiyama, Lawrence S. 2001. 'Implications of Pathology Risk and Disability Care for Human Life History Evolution: Evidence from Shiwiar Forager-Horticulturalists.' *Institute of Cognitive and Decision Sciences, University of Oregon*. Available at: https://pdfs.semanticscholar.org/f8e3/00d9497204 a1b6e702ee00b9363f0a23aa07.pdf. Accessed 28/06/2021.
- Sugiyama, Lawrence S. 2004. 'Patterns of Shiwiar Health Insults Indicate that Provisioning during Health Crises Reduces Juvenile Mortality.' In: M. Alvard (ed.) Socioeconomic Aspects of Human Behavioral Ecology (Research in Economic Anthropology, Vol. 23): 379–402. Bingley: Emerald. DOI: https://doi.org/10.1016/S0190-1281(04)23016-5.

- Surbeck, Martin. 2020. 'A Toothless Bonobo Skull Challenges the Notion of Alternative Subsistence Strategies in Early Homo.' *Journal of Human Evolution* 147: 102871.
- Sykes, Rebecca Wragg. 2020. *Kindred: Neanderthal Life, Love, Death and Art*. Bloomsbury.
- Thorpe, Nick. 2016. 'The Palaeolithic Compassion Debate--Alternative Projections of Modern-Day Disability into the Distant Past.' *Care in the Past: Archaeological and Interdisciplinary Perspectives* 93.
- Tilley, Lorna. 2015a. 'Care among the Neandertals: La Chapelle-Aux-Saints 1 and La Ferrassie 1 (Case Study 2).' In: Lorna Tilley (ed.) *Theory and Practice in the Bioarchaeology of Care*: 219–57. Springer.
- Tilley, Lorna. 2015b. *Theory and Practice in the Bioarchaeology of Care.* Springer.
- Toda, Mikako. 2011. "Care" Embedded in Daily Practice: The Case of People with Physical Disabilities in South-Eastern Cameroon.' Asian and African Area Studies 10 (2): 176–219.
- Towle, Ian, Joel D. Irish, and Isabelle De Groote. 2017. 'Behavioral Inferences from the High Levels of Dental Chipping in Homo Naledi.' *American Journal of Physical Anthropology* 164 (1): 184–92.
- Trinkaus, Erik. 1983. The Shanidar Neandertals. New York: Academic Press.
- Trinkaus, Erik. 1985. 'Pathology and the Posture of the La Chapelle-Aux-Saints Neandertal.' *American Journal of Physical Anthropology* 67 (1): 19–41.
- Trinkaus, Erik. 2018a. 'The Palaeopathology of the Ohalo 2 Upper Paleolithic Human Remains: A Reassessment of Its Appendicular Robusticity, Humeral Asymmetry, Shoulder Degenerations, and Costal Lesion.' *International Journal of Osteoarchaeology* 28 (2): 143–52.
- Trinkaus, Erik. 2018b. 'An Abundance of Developmental Anomalies and Abnormalities in Pleistocene People.' *Proceedings of the National Academy of Sciences of the United States of America* 115 (47): 11941–46.
- Trinkaus, Erik, and Alexandra P. Buzhilova. 2018. 'Diversity and Differential Disposal of the Dead at Sunghir.' *Antiquity* 92 (361): 7–21.
- Trinkaus, Erik, Vincenzo Formicola, Jiří Svoboda, Simon W. Hillson, and Trenton W. Holliday. 2001. 'Dolní Věstonice 15: Pathology and Persistence in the Pavlovian'. *Journal of Archaeological Science* 28 (12): 1291–308.
- Trinkaus, Erik, and Pat Shipman. 1993. *The Neandertals: Changing the Image of Mankind*. London: Jonathan Cape.
- Trinkaus, Erik, and Sébastien Villotte. 2017. 'External Auditory Exostoses and Hearing Loss in the Shanidar 1 Neandertal.' *PLoS One* 12 (10): e0186684.

- Trinkaus, Erik, and M. R. Zimmerman. 1982. 'Trauma among the Shanidar Neandertals.' *American Journal of Physical Anthropology* 57 (1): 61–76.
- Turner, Sarah E., Linda M. Fedigan, H. Damon Matthews, and Masayuki Nakamichi. 2012. 'Disability, Compensatory Behavior, and Innovation in Free-Ranging Adult Female Japanese Macaques (Macaca Fuscata).' *American Journal of Primatology* 74 (9): 788–803.
- Turner, Sarah E., Linda M. Fedigan, H. Damon Matthews, and Masayuki Nakamichi. 2014. 'Social Consequences of Disability in a Nonhuman Primate'. *Journal of Human Evolution* 68 (March): 47–57.
- Velo, Joseph. 1984. 'Ochre as Medicine: A Suggestion for the Interpretation of the Archaeological Record.' *Current Anthropology* 25 (5): 674–674.
- Walker, Alan, Michael R. Zimmerman, and Richard E. Leakey. 1982. 'A Possible Case of Hypervitaminosis A in Homo Erectus.' *Nature* 296 (5854): 248–50.
- Walker, Robert, Kim Hill, Hillard Kaplan, and Garnett McMillan. 2002. 'Age-Dependency in Hunting Ability among the Aché of Eastern Paraguay.' *Journal of Human Evolution* 42 (6): 639–57.
- Weyrich, Laura S., Sebastian Duchene, Julien Soubrier, Luis Arriola, Bastien Llamas, James Breen, Alan G. Morris, et al. 2017. 'Neanderthal Behaviour, Diet, and Disease Inferred from Ancient DNA in Dental Calculus.' *Nature* 544: 357–61. DOI: https://doi.org/10.1038/nature21674.
- Whiten, Andrew, and David Erdal. 2012. 'The Human Socio-Cognitive Niche and Its Evolutionary Origins.' *Philosophical Transactions of the Royal Society of London. Series B, Biological Sciences* 367 (1599): 2119–29.
- Wood, Brian M., and Frank W. Marlowe. 2013. 'Household and Kin Provisioning by Hadza Men.' *Human Nature* 24 (3): 280–317.
- Wrangham, Richard W., Michael L. Wilson, and Martin N. Muller. 2006. 'Comparative Rates of Violence in Chimpanzees and Humans.' *Primates*; *Journal of Primatology* 47 (1): 14–26.
- Wynn, Thomas, and Frederick L. Coolidge. 2011. *How to Think Like a Neandertal*. Oxford University Press.
- Zollikofer, Christoph P. E., Marcia S. Ponce de León, Bernard Vandermeersch, and François Lévêque. 2002. 'Evidence for Interpersonal Violence in the St. Césaire Neanderthal.' *Proceedings of the National Academy of Sciences* 99 (9): 6444–48.
- Zutovski, Katia, and Ran Barkai. 2015. 'The Use of Elephant Bones for Making Acheulian Handaxes: A Fresh Look at Old Bones.' *Quaternary International* 406: 227–38.

CHAPTER 3

Trust, Emotional Commitments and Reputation

Abstract

How did our uniquely human commitments to our loved ones develop, and why are we so concerned about what feelings lie underneath what other people do? In this chapter, we consider the origins of our long-term emotional connections based on trust, and how they lead to uniquely human sensitivities to what motivates other people and how they feel about us.

As we have seen in Chapters 1 and 2, new types of emotional connections, and new ways of collaborating to survive, emerged in early humans after 2 million years ago. This was a time when changes in emotional dispositions led to a greater willingness to share with, and care for, a wider set of individuals. Archaeological evidence demonstrates care for vulnerable adults, within the contexts of both food sharing and of collaborative care for increasingly dependent offspring.

(Abstract continued on next page)

How to cite this book chapter:

Spikins, P., 2022. *Hidden Depths: the origins of human connection*. Pp. 129–167. York: White Rose University Press. DOI: https://doi.org/10.22599/HiddenDepths.d. License: CC BY-NC 4.0 The emergence of strong emotional bonds based on high levels of give and take at this time laid the basis for human trust, emotional commitments and love. Yet these long-term emotional connections also seem to have come at a price. The importance of knowing who to trust brought with it pressures to be acutely focused on displaying our genuine intentions (or hiding our less genuine ones), and on identifying the genuine emotional motivations of others. Considering the importance of relationships based on trust, and with this emotional astuteness about *who could be trusted*, may yield important insights into many debates about our origins. These include the cultural transmission of ideas, the explanations for an increasing concern with symmetry and the aesthetics of form in stone tools after 2 million years ago, and the mechanisms behind how people who thought differently may have been integrated into human populations.

Long-term relationships based on trust and a sensitivity to the emotional connections underlying people's words or actions may have been much more important in our distant past than we have previously recognised.




Figure 3.1: Our sensitivity to others' feelings and to who they are as a person prompts us to feel transported into the mind and feelings of the artist who created these lions from Chauvet cave, France, around 30,000 years ago. Image from replica at Brno Museum Anthropos (Czech Republic). Public domain, via Wikimedia Commons: https://commons.wikimedia .org/wiki/File:Lions_painting,_Chauvet_Cave_(museum_replica).jpg.

Introduction

Many highly evocative examples of European Ice Age art affect us emotionally. Simply experiencing the depictions of lions at Chauvet cave (Figure 3.1) seems to transport us to the time, place and mind of the artist who created them, for example. Realistic depictions like these appear after 50,000 years ago, not only in Europe but as far afield as Indonesia. Debates about the meaning of such depictions have continued for well over a hundred years. However, beyond the specific meaning of any one painting or artefact, such art also tells us about a uniquely human sensitivity to how others feel. Even though all we are looking at is stone and paint, or even, perhaps, just an image on the screen or paper, we feel intimately emotionally connected to the artist, despite the many thousands of years between us. We feel that we are in some way in the moment, and in the mind, of whoever painted this picture. We get a sense that the artist knew how we would feel in viewing this image, at least on some level, despite the thousands of years and widely different cultures and experiences between us. We also have some sense of how they themselves felt when remembering these lions.

Our emotional brains are finely attuned to identifying not just what people believe but how they feel and the *emotions behind why they do what they do*. Yet, despite the complexity of these judgements, we scarcely notice we make them. Every story, action and item of gossip is subject to our unthinking judgement about its implications in terms of what people feel, and what they might feel about us. We cannot help being driven to try to understand what they mean about whether people are trustworthy or not, whether they are on our side, and even what their emotional motivations mean about the world as a whole. Because of this sensitivity, we are also almost inescapably drawn to infer the emotions behind art, a topic we return to in more depth in Chapter 5.

Why should it matter to be so attuned to others' feelings and motivations?

Some of the explanations for our acute sensitivities to other people's feelings lie in changes in recent human evolution over the last 300,000 years (discussed in Part 2). However, the origins of our attention to what lies behind other people's actions seem to lie much further back in time. The interdependence within groups of early humans, as far back as 2 million years ago, reflected in their willingness to care for adults with vulnerabilities (discussed in Chapter 2), seems to have triggered important changes in emotional connections. We hardly imagine our distant ancestors as trustworthy. However, so much of what kept groups alive may have depended on trust, whether that was raising vulnerable offspring and protecting them from harm, finding food together or tackling dangerous animals (Spikins 2019). Only by caring deeply about others would early humans have been motivated to help them when they were ill, share food with them, or risk their own lives to defend them from predators. Such willingness to help risks exploitation, however, perhaps from an individual's ally or mate who might abandon them in a time of need. Abilities to make the right choices about *people* and to correctly judge others' motivations and emotional commitments towards us will have been increasingly important.

The significance of trust to our evolutionary history may tell us something important about why we are so acutely attuned to what other people feel about us, and why it is not just social connections that we need to thrive today but shared emotional commitments marked by genuine care and trust.

Trust and a sensitivity to emotional motivations in human evolutionary origins

Our human drive to understand the emotions behind other people's actions

When we consider how human minds and societies developed, we have traditionally paid a lot of attention to the significance of our strategic social thinking or cognitive empathy (see, for example, Dunbar 2003; Noonan et al. 2018), explained in Chapter 1. We often hear about the 'social brain' or theory of mind, how unusually adept we humans are at understanding what others believe and what they are rationally thinking, and how good we are at the social understanding needed to maintain many social contacts. However, the importance of our affective empathy, or emotional attunement to others' feelings, and how we use it to understand how they feel about us, is often forgotten. This attunement to how others feel and why they feel this, rather than simply to what they think or believe, may have been far more important in our evolutionary past than we have recognised.

Clues exist today. Looking around us we can see a surprisingly complex attention and attunement to the hidden depths of other people's emotional lives.

We are much more sensitive to the emotions of people around us than we often imagine. As we have discussed in Chapter 1, how others around us feel affects us deeply. We are acutely sensitive to heroism, cruelty or even everyday kindness or harshness, for example (Keltner and Haidt 2003; Piper, Saslow, and Saturn 2015). Even just hearing about acts of genuine compassion or heroism can influence how we treat others around us and what

we believe about the world. Acts of generosity tend to spread to people down the line, as people feel differently after hearing about or witnessing them and 'pay it forwards' (Fowler and Christakis 2010). Moreover, we have extraordinary levels of biological attunement to each other – the heart rate and gamma brain wave oscillations of mothers and babies and couples even coordinate in tune with each other, as well as their emotions and movements (Feldman 2017).

More than this sensitivity, however, we pay great attention to what other people feel *about us*, or even *might feel about us*, and what their feelings might mean. We have remarkable abilities to make highly accurate inferences about other people's intentions, even on the basis of the tiniest of facial expressions or slightest of other indications of what feelings are happening 'behind the scenes' in others' minds.

There have even been many changes to the human face since our split with other apes which reflect our need to display our feelings and identify the feelings of others. These include the emergence of blushing and crying as signs of genuine emotions (Evans 2002), as well as changes in face shape and appearance (Bastir 2018; Godinho, Spikins, and O'Higgins 2018; Lacruz et al. 2019). We share a distinctive ability to both express and identify in others subtle expressions of vulnerability, sympathy or recognition through movements of our eyebrows, for example, discussed in more detail in Part 2.

Often without realising it, we constantly track the feelings and intentions of the people around us, and how they might behave (Thornton, Weaverdyck, and Tamir 2019). We may think we pay attention to what people do but, in fact, the hidden world of their feelings is often more important to us. Research confirms that we are much less swayed by the outcomes of people's actions then we are by the emotional intentions behind them, for example (Yudkin, Prosser, and Crockett 2018). We may feel more positively inclined towards an elderly person who kindly gives sweets to a child than to someone wealthy who gives substantial funds to a major charity, even though the outcome in the former case may not be all that positive and, in the latter, may make a substantial contribution to people's lives. We even feel more comfortable talking to a stranger who displays their caring nature through owning a pet dog than we would if they were by themselves, for example (McNicholas and Collis 2000). By this small acknowledgement of their emotional need for a pet, they seem more trustworthy. Our complex pictures of the emotional motivations of other people even extends to how they treat not only other people or even animals but also inanimate things (discussed in Chapter 5).

The efforts our brains make, behind the scenes, to keep track of others' feelings and what they might mean extend into having profound effects on our long-term relationships. We may love our children unconditionally, or at least aspire to, but, in our adult relationships, how our friends, partners or other people important in our lives feel about us matters deeply. We keep extraordinary track of the motivations of people close to us through a constant set of mathematically founded assessments of their 'trust metric', or the extent to which we understand that they will act in our interests above theirs, for example (Gottman 2011). However much we value rationality in our business world, amongst our partners and friends we are unimpressed if they are not prepared to be irrationally driven to sometimes put our needs above their own when it matters for us (Jordan et al. 2016; Manapat, Nowak, and Rand 2013). Further, many micro judgements lie at the heart of longterm relationships. In these relationships, as we trust someone more, we become increasingly more willing to be generous, and more comfortable with giving to another person without expecting anything in return (Manapat, Nowak, and Rand 2013).

We start to make these judgements about what motivates other people from an early age, and they become so routine that we barely notice them. As we have seen in Chapter 1, these judgements begin in early childhood, when we are no longer duped by apparently kind acts but become much more aware of what feelings lie behind what other people do, and why they matter. This is the point when, even as young children, we help others *discriminately*, deciding how much effort to put in to help, or even whether to put in any at all, according to our estimate of the person needing help. From childhood, it is not sufficient just to track what others do. We also need to know what their underlying emotional motivations are. Even in the playground, we often make decisions to resist bullies and help those genuinely in need which may not be in our own immediate short-term interest. We cannot help but wonder why we should devote quite so much time and effort to understanding what emotions lie underneath others' behaviour, and what they might mean.

We do share a certain sensitivity to others' motivations with many highly social animals. Chimpanzees, for example, can remember favours that have been done to them for at least six months (Schino and Aureli 2010). Domestic dogs make judgements about people who have either helped or refused to help their owners, and will not accept food from the latter (Chijiiwa et al. 2015). Being a social animal involves being astute about how your fellows are behaving and how it might affect you. It also involves being able to handle emotions rather than immediately act on them, such as through overcoming the frustrations of having to share food, or controlling impulses to be aggressive (Green and Spikins 2020; Marshall-Pescini, Virányi, and Range 2015). However, our seeming obsession is different. Only humans build up a complex picture of the emotional motivations of people around us on the basis of a whole myriad of behaviours, not just those we see in front of us but also stretching into the past.

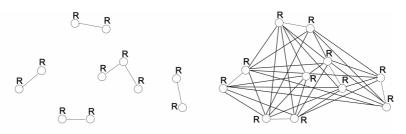
The unique problems faced by early humans may give us important insights into why trust became so important, and why we care so much about what lies behind what other people do and how they feel about us.

Why early human interdependence made a good reputation matter

As we have seen in Chapters 1 and 2, early humans from about 2 million years ago survived dangerous predators, brought up vulnerable young and found food because they *depended on each other*. Archaeological evidence demonstrates an increasing tendency to care for ill or injured adults as well as increasingly vulnerable and dependent children, alongside collaborative hunting of increasingly large and dangerous animals and sharing of food resources.

Early human groups at this point took a different pathway from other apes, as we discussed in Chapter 1. Non-human apes may be socially clever, but they are largely self-focused, with their main emotional bonds being between mothers and their offspring. However, early human communities needed to be far more collaborative to survive, and changes in emotional connections are likely to have played a key role in enabling this. By being willing to be generous to others in their group, and to depend on others' generosity in turn, they will have been able to reduce their individual risks at a time of increasing environmental unpredictability (Grove 2011). Sharing hunting risks, food, infant care and caring for the ill and injured made human groups far more resilient to the vagaries of resource shortfalls, injuries or individual misfortune (Gurven and Jaeggi 2015). It was also in these collaborative contexts, where caring for others was key to bringing up vulnerable young, to finding and sharing food, and to looking after vulnerable adults, that the strength of our human emotional connections, and even love, emerged.

Two key transformations had to take place. Firstly, collaboration had to happen across the whole group, rather than just with particular allies as we see with chimpanzees (Figure 3.2). This meant that being a valuable and trusted group member began to matter (Tomasello and Vaish 2013). Secondly, the depth of collaborations, and the extent of give and take anyone might expect from others, had to increase. From calculated exchanges typical of other apes, early humans had to develop much more in-depth commitments, such as in taking risks to find resources or to defend the group from predators, or in shared care for vulnerable young (Figure 3.3).

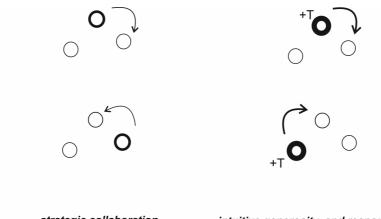


Individual alliances

Reputation (R) to allies influences strength of collaboration and support from ally Group alliances

Reputation (R) to the group influences strength of collaboration and support from group

Figure 3.2: Judgements of reputation within peer-to-peer alliances are relatively simple (left) whereas within collaborative groups judgements of reputation with regard to many potential allies or even the group as a whole are far more complex (right). Penny Spikins, CC BY-NC 4.0.



strategic collaboration

- response to potential for future benefits which are evident
- low levels of give and take (efforts only made where returns are evident)

intuitive generosity, and response to vulnerability

- response to vulnerability and need
- development of reputation for generosity (trust metric)
- collaborative group morality
- high levels of give and take buffer individual risks

Figure 3.3: Relationships based on strategic selfish motivations (left) show lower levels of give and take (denoted by thinner lines) and lack trust (denoted by T) than those based on genuine caring and mutual generosity (right). Penny Spikins, CC BY-NC 4.0.

These transformations brought new levels of collaboration but, also, new problems. As we have seen in Chapter 1, whilst it makes simple adaptive sense to help out members of one's family, helping out non-family members depends on mutual generosity and some kind of assurance that one's efforts will be repaid, if not by that person then by someone else. Ancestral apes would be fully capable of deception, opening up possibilities for exploitation. The more interdependent people became, and the more survival depended on extensive 'give and take', so the more serious would be the consequences of being exploited. There are many situations where a small amount of help from someone who genuinely cares can make a big difference to survival, of which temporary illness or injury is just one example. But how could such help be ensured? Without laws or formal repercussions, what would stop a friend, mate or ally from abandoning someone with a serious injury in time of need?

Emotional commitments, fuelled by trust and abilities to discern who is or is not genuine, solve this problem (Spikins 2019). Genuine emotions act like an insurance policy, forcing other people to pay a price in terms of emotional pain if they do not act in the best interests of someone they care about. In this sense, emotions handcuff people to act on others' behaviours before their own, and vice versa should the situation be reversed. We all experience this most acutely when we talk about the effects of love, or scientifically phrased 'strong emotional bonds'. Love motivates us to sacrifice ourselves for someone else, and when something bad happens to them or we let them down *love hurts*. The extremes of joy and pain through our emotional connection to people we love create strong bonds, resilience to life's challenges and high levels of give and take. However, our tendencies to care can also be exploited, and the more we care about other people the more we are willing to sacrifice and the more we might lose. The more attuned we can be to identifying genuine motivations from fake ones, and at displaying our own genuine intentions, the better we can be at developing relationships based on mutual trust and so the better we are protected from deception or cheating. For this reason, early human interdependence brought with it selective pressures on displaying and identifying genuine emotions and tracking others' reputations, with genuinely caring about others working almost like a type of currency to ensure willing generosity from them in turn (Hoffman, Yoeli, and Nowak 2015; Jordan et al. 2016; Rand and Nowak 2013; Spikins 2015a).

The more important collaboration became to survival, and the more interdependent human groups became, the more important relationships based on trust and long-term emotional commitments were. This, in turn, meant that having, displaying and being able to identify genuine kindness became more important also. The potential for exploitation also became greater, of course. The need to express and identify genuine motivations, and the possibility of cheating and exploitation, can almost be seen like the escalation of an arms race, to which we credit both our capacities for love and our all-too-present concerns with who to trust and what others feel about us.

We can see the role of reputation affecting other people's emotional willingness to help all around us even today. Examples abound in modern hunter-gatherers, as well as in our own society. Amongst the Martu of the Australian Western Desert, for example, the most genuinely generous hunters are the ones that are most favoured as hunting partners (Bird and Power 2015) and, amongst the Aché of Paraguay, the most genuinely generous hunters were most willingly looked after when ill or elderly (Gurven et al. 2000). It is easy to imagine that these judgements might simply be about actions but instead they rest on judgements of genuine feeling. Amongst the Jo'huansi of the northern Kalahari, for example, too large a gift is treated with suspicion - it might indicate that someone wishes to ingratiate themselves, rather than genuinely caring (Wiessner 2002). Our intuitive judgements about the feelings behind people's actions even affect who we find attractive. Even in Western industrialised societies, more altruistic men tend to be rated as more physically and sexually attractive and desirable as dates than those who are less altruistic (Jensen-Campbell, Graziano, and West 1995), and more genuinely altruistic people also have higher mating success over the long term (Arnocky et al. 2016). It is not what people do that matters in highly collaborative human groups but the hidden depths of the emotional motivations underlying why they do it.

We tend to imagine that early humans were cunning rather than kind but, perhaps surprisingly, in a climate of trust within small cohesive societies, genuinely caring about others can be a more successful strategy than just being socially clever. We may imagine that collaboration depended on being socially clever, but social astuteness alone does not foster effective collaboration. Strategic social thinking can add 'fuel to the fire' of competition, promoting unethical behaviour (Pierce et al. 2013) and enabling manipulation. Emotional motivations to care about others' wellbeing can be far more important to how people work together effectively than being socially clever (Smith et al. 2017; Stellar et al. 2017). Our willingness to punish those who cheat or who are exploitative also acts like a measure of policing' people who are manipulative or purely self-interested (discussed in Chapter 1). Moreover, it is not always an advantage to have more complex social thinking or theory of mind abilities. Higher levels of perspectivetaking contribute to anxiety about what others are thinking and have been associated with psychosis (Brosnan et al. 2010). Further, when it comes to making friends, we are often more willing to trust people who do not delve too deeply into what others are thinking about them (Jordan et al. 2016; Spikins, Wright, and Hodgson 2016). Being too socially intelligent can backfire if others are focused on your trustworthiness and suspicious

of social astuteness. We may imagine a 'successful' early human as rather a self-centred and even cutthroat type of person, successful perhaps through their Machiavellian tactics, but such ideas are purely our own assumptions (Winder and Winder 2015). The nature of collaboration argues that being kind may have mattered much more to success than being cunning.

Trust, emotional commitments and the price to pay for caring about reputation

Collaboration based on emotional commitments, rather than on simple agreements or loose alliances, may have been even more key to human evolutionary success than we imagine. Relationships based on trust meant that collaborative groups could hunt larger and more dangerous prey, as individuals would be willing to risk their lives for others and also to care for injured adults. It also meant that vulnerable young could take longer to reach adulthood, given the security of many adults to care for them, and so could learn more in the process.

However, there was a price to pay for a dependence on such relationships. Firstly, depending on the generosity of one's socially astute peers for one's own survival meant that the social and emotional world got a great deal more complicated. Secondly, an awareness of one's reputation in others' eyes brought with it emotional vulnerabilities that continue to plague us today.

There are costs in terms of brain power needed to keep track of who to trust. It takes a lot of cognitive effort to fully understand others' emotional motivations, or their emotional reputation, as this depends on building up a picture over many different moments, not just one individual instance. Without building up our understanding of someone else, we are easily duped by behaviours that appear to be helpful but may hide selfish or harmful intentions. Moreover, whilst chimpanzees only need to track peer-to-peer relationships (single sets of allies), people are also concerned with others' group morality, the extent to which they want to contribute to the wellbeing of the whole group (Tomasello and Vaish 2013). Understanding what someone's behaviour might mean about their intentions towards you is already complicated enough, but understanding what their behaviour means about their intentions and motivations with regard to the whole social group is even more complex. There is good reason to argue that it was the *heightening stakes* on making the right decisions about who to trust that prompted selective pressures on a better understanding of what other people think or feel, including about each other (Hoffman, Yoeli, and Nowak 2015; Rand and Nowak 2013; Spikins 2015a). Quite simply, early humans needed to understand a great deal about what others thought and felt, not only about them but about everyone else, and to get better at building up a picture of others' feelings and actions over many instances. Moreover, these kinds of pressures may have been key to driving accelerated human intelligence and, as we have noted in Chapter 2, it may not be so surprising that even the smallest brained species of early human add enlarged brain areas responsible for social and emotional processing.

These heightened stakes also set the scene for painful emotions such as guilt or shame, which prompt us to adhere to moral norms. After all, painful though such feelings may be, people tend to trust us more when we are visibly guilty or ashamed for our transgressions. Our emotional self-punishment is difficult to fake, and provides some reliable evidence to others that we would find it hard to exploit them. These feelings hardly make our own lives easier, though, and can often become debilitating. The importance of reputation within our social relationships means that we are left with deep-seated concerns and vulnerabilities around what people think about us, and who to trust, making us vulnerable to shame and depression. It may be a price worth paying for deep-seated connections, kindness and support in hard times, but it is not an easy one.

The significance of trust, emotional commitments and a concern with reputation to key issues in human origins

The importance of trust, emotional commitments and reputation to early human collaboration may give us new insights into some of the key questions about our early origins.

Being kind rather than being cunning

We often base our interpretations on the assumption that people who were socially clever were the most successful in our evolutionary past, rather than

those who were emotionally kind or good at forging relationships based on trust.

It is not difficult to see why we have made this assumption. Our preconceptions about what must have been important for success may have played a role (discussed in the introduction to this volume). Moreover, drawing a straight line between our nearest relatives, chimpanzees, and ourselves may be another influence. As we have seen in Chapter 1, imagining our ancestors as existing part way along a continuum between non-human ape and modern human easily prompts us to ignore the importance of interdependence, emotionally based collaboration, and response to vulnerability to how early humans survived.

There are also other reasons why being socially clever, rather than kind, has been emphasised in our evolutionary origins. Evidence from changes in the size and shape of the human brain through time seem to point in the direction of increasingly large, and so socially challenging, human groups rather than small and cohesive ones. Social understanding or theory of mind abilities are key to keeping track of many individuals within the type of large-scale social network such as we imagine characterised an early human past (Lewis et al. 2011; Noonan et al. 2018). Increases in prefrontal (neocortex) size through human evolution, alongside comparisons with other species, were taken to imply a progression towards increasingly large human social networks (Lehmann and Dunbar 2009). On this basis, it appeared that selection pressures on the 'social brain' and so our abilities to manage complex social situations, drove expansions in human intelligence.

There are problems with the idea of increasingly socially intelligent humans adapted to ever larger social networks, however. Whilst neocortex size does increase throughout human evolution, this may not be primarily indicative of increasing group sizes, and with this the need to negotiate relationships with many people, but rather of a need to forge closer and more trusting relationships with a few.

Firstly, the relationship between neocortex size and group sizes has been called into question, with clear correlations difficult to identify (Lindenfors,

Wartel, and Lind 2021; Miller, Barton, and Nunn 2019). Secondly, there is little archaeological evidence for either large groups or large social networks prior to 300,000 years ago, and archaeological and genetic evidence more clearly support small close-knit groups rather than large complex social communities, as discussed in Part 2. An increasing neocortex size may have more to do with emotional understanding and social emotional relationships than with simply being socially complex. Theory of mind (understanding what other people think) and emotional understanding (affective empathy) use somewhat different parts of the brain (Stietz et al. 2019) but both involve increasing activity in the neocortex.

Social networks and social intelligence, in terms of keeping track of many people, may be a much less significant factor in our evolutionary history than we imagine. We can 'keep track of' many different relationships without these relationships necessarily having any real depth or significance in our lives. Some 'relationships' that involve theory of mind and perspectivetaking do not involve any meaningful emotional interaction. For example, chimpanzees use their social abilities to pay close attention to the calls of neighbouring groups and what they mean about their politics (Sapolsky 2017), paying more attention to socially surprising sounds (such as submission by a dominant individual to a lower-ranking one) (Figure 3.4). Ravens use their social intelligence in the same way (Massen et al. 2014). In each case, this demands social cognitive complexity. In similar ways, in modern societies we use our social competence to keep track of relationships between pretend characters, which feel like they are real but are similarly not a meaningful part of an alliance network (Lather and Moyer-Guse 2011). None of these relationships provides allies who are there when needed.

If we redress the balance and take on board the significance of trust, emotional commitments and reputation to our human origins, we may contribute to several key debates – from early cultural transmission knowledge to the explanations for a concern with aesthetics to the mechanisms promoting inclusion of different minds into early societies.

Reflecting on the cultural transmission of knowledge

Most authors agree that the capacity to pass on knowledge from one generation to another, or cultural transmission, is a significant evolutionary step in our origins. However, in terms of explaining this important transformation,



Figure 3.4: A group of chimpanzees at Kibale National Park, Uganda, stop near the boundary between groups and listen carefully to the calls within their neighbouring group for several minutes before moving on. Photo copyright John Mitani, reproduced with permission.

we have tended to focus on the role of capacities for social communication, including language.

There has been a tendency to assume that teaching and learning are primarily about effective communication. From this perspective, passing on knowledge from one generation to another comes about through being able to communicate that knowledge effectively, both technically in terms of language and socially in terms of understanding of how others think. However, cultural transmission of important innovations and knowledge may be one example of the often-underestimated role of trust and emotional commitments. Emotional dispositions and abilities may be more critical to learning and teaching of skills than we imagine.

Abilities to teach new skills to others (particularly stone tool production) have been related to perspective-taking capacities (Shipton 2010). However, emotional motivations towards others' wellbeing may be as much, if not more important, in learning. There is good reason to suggest that

motivations to teach skills and a sense of safety needed to learn are most dependent on emotional connections, rather than cognitive skills. Those social species that are most collaborative and most emotionally motivated to care about offspring seem most disposed to teach skills to their young, rather than those that are most socially or cognitively clever. We might expect our nearest relatives, the chimpanzees, with the highest non-human theory of mind abilities, to be the most adept at teaching skills to the young. However, young chimpanzees typically learn only by copying adult behaviour rather than by being actively taught. It is amongst far more distantly related collaboratively breeding tamarins that we see evidence of teaching, including vocalisations, amending food transfers according to skills and sculpting of behaviours (Snowdon 2011). Cooperatively breeding meerkats may not technically be clever but they teach foraging skills to the young, such as by stunning scorpions to allow young to learn how to kill them (Thornton and McAuliffe 2006). Moreover, bonding hormones play a key role in this activity. Increasing levels of oxytocin in meerkats cause increased efforts to teach skills (Madden and Clutton-Brock 2011). On a phylogenetic level, teaching appears to be more associated with cooperative breeding and emotional motivations to care for other group members than theory of mind (Thornton and McAuliffe 2015).

Changes in emotional dispositions as early humans become more collaborative may have had a far greater impact on facilities to learn new skills and pass on cultures than we think. We have tended to assume that more complex technology associated with the origins of *Homo*, which must have been taught across generations, was a product of increasing social understanding, more complex theory of mind abilities, and so abilities to teach others, for example. Changing emotional dispositions, affecting motivations to share knowledge, may have been equally, if not more, important.

Reflecting on the influence of emotional reputation on attention to the aesthetics of artefact form

The importance of emotional commitments may also cast light on questions of the earliest concern with aesthetics and symmetry.

Of all artefacts, it is perhaps stone tools that we most tend to associate with being purely functional. However, even these artefacts may demonstrate

quite how sensitive our complex emotional brains were, even as far back as nearly 2 million years ago.

It is handaxes, or bifaces, in particular that have attracted attention for their potential to inform us about early human emotional capacities. Handaxes begin to appear in the archaeological record after 2 million years ago, alongside increased meat eating. They were almost certainly largely used to butcher meat, remaining in use for over a million years. Research into the form of handaxes or bifaces argues that these carefully formed stone tools may demonstrate a certain sensitivity to reputation in their construction (Green and Spikins 2020; Spikins 2012). Attention has been drawn to these artefacts as they demonstrate a concern with symmetry and the aesthetics of form in their construction, usually complying with what appears to be a mental template of what a finished tool ought to look like in terms of a typical teardrop symmetrical shape (Figure 3.5).



Figure 3.5: Photograph of a handaxe or biface from Olduvai, dated to around 1.2 million years ago, illustrating attention to symmetry and the pleasing aesthetic form of these artefacts (on display in the British Museum). Johnbod, CC BY-SA 3.0, via Wikimedia Commons: https://commons.wikimedia .org/wiki/File:Olduvai_handaxeDSCF6959.jpg.

Two particular characteristics of bifaces suggest that they may have played an important role as signals of genuine emotional motivation. Firstly, by imposing an aesthetically pleasing symmetry on an artefact that may be used by others, early humans may have been demonstrating their otherfocus – the extent to which the feelings and wellbeing of those around them demonstrably mattered to them. Secondly, early humans may also have been signalling their abilities at inhibitory control, or overcoming frustration (Green and Spikins 2020; Spikins 2012). Certainly, it is far more difficult to impose a preconceived form on a stone tool than simply to create a sharp edge. Imposing the classic teardrop shape of a biface a flint core demands considerable inhibitory control (or what we might more prosaically call patience or self-control).

Both of these capacities are plausibly important to collaborative social relationships and liable to others' judgements. Any species that becomes more socially collaborative also needs to develop increased inhibitory control – the capacity to withstand motivations to act, particularly in one's own interests. We use inhibitory control, or patience, when we share food rather than 'giving in' to the temptation to eat it all ourselves. Being able to act prosocially in response to others' needs demands not only empathy but also inhibitory control – our capacity to handle emotions. When we see someone in pain, for example, we feel an empathetic response, particularly if we care about them. Without being able to exert some self-control over our emotions, our own empathetic feelings can be overwhelming. Feeling empathy only leads to compassionate helping behaviour if we can handle difficult emotions and overcome tendencies to simply act impulsively.

Evolved capacities for impulse control (self-control/inhibitory control), or more prosaically patience, vary between different species, as well as according to any animal's experiences. Sometimes, evolved selective pressures to handle emotional impulses arise simply from the type of resources different animals exploit. Predators need inhibitory control to resist temptations to 'pounce' until the right moment, for example. There can also be subtle pressures that influence differences between closely related species. Amongst New World monkeys, for example, common marmosets depend on exploiting sap that oozes slowly from trees and are more 'patient' than cotton top tamarins, which more predominantly exploit quick-moving insects, requiring greater impulsivity (Stevens, Hallinan, and Hauser 2005).

For highly social animals, getting along with others often demands a need to withstand immediate impulses, such as desires to snatch food from others, to hit back or even to run away. Social-living primates, such as our nearest relatives, chimpanzees and bonobos, typically show high levels of self-control, for example. Chimpanzees and bonobos are able to wait for a greater food reward rather than impulsively take what is immediately on offer, suggesting comparable abilities in our shared ancestor (Rosati et al. 2007). Social carnivores are particularly adept at impulse control as they depend so intimately on high levels of collaboration for survival (Marshall-Pescini, Virányi, and Range 2015). Wolves are able to share food, which entails withstanding the frustrations of being hungry themselves in order that those they care about can eat (Dale et al. 2017). Moreover, although conflicts erupt often in wolf packs, actual violence is rare, with impulse control allowing wolves to focus more on a reprimand and typically stop short of actual serious harm (Marshall-Pescini et al. 2017). In social mammals, play performs an important function in fostering emotional regulation, providing an arena to safely practise frustrations (Bekoff 2001; Linsey and Colwell 2003; Palagi et al. 2016). In chimpanzees and bonobos (Palagi 2006) and wolves (Cordoni 2009), as well as in humans, social play extends into adulthood.

Self-control in humans shares similar features to that in other animals (Miller et al. 2010). However, we also have extra levels of emotional regulation. We can also draw on our conscious self-awareness of how we feel, and our capacities to label (or 'tame') our feelings, as well as being able to use conscious strategies to resist temptation (Hobson 2002). By bringing our emotions into awareness, sharing them with others, and rationalising and reframing our emotional experience, we can use our gut feelings as well as our rational thinking to make decisions (Damasio and Dolan 1999).

Capacities for self-control and emotional regulation have far-reaching influences on human lives, affecting social relationships, achievement, and propensity to anxiety and depression (de Ridder et al. 2012; Joormann and Gotlib 2010; Tangney, Baumeister, and Boone 2004), and predicting academic performance better than IQ (Duckworth and Seligman 2005). Higher-level controls on impulses also make it possible to delay gratification over considerable timescales, for example saving money today for a pension many decades in the future. More than this, however, our abilities to withstand being carried away by our emotions allow us to translate the intensity of feelings we have for those we love to help them in pain, loss and grief. Though it takes extra effort and inhibitory control to overcome the frustrations involved in imposing symmetry on the form of a biface, given the significance of demonstrating one's genuine motivations, this 'costly signalling' would almost certainly pay off in terms of fostering stronger social bonds (Spikins 2012). In modern, highly collaborative societies, material displays of genuine generosity and inhibitory control in giving away food even when hungry have been shown to have rewards in later life through the willingness of others to help at times of illness or infirmity (Gurven et al. 2000). Conversely, material displays of impulsivity, at least in adults, are typically treated with a certain disdain and loss of status, as seen amongst the Inuit (Briggs 1970). Almost everything we do betrays how we feel, and the way in which we create and use objects around us is no different. Whilst we tend to focus on how more complex stone tools, such as handaxes, gave early humans who used them a technological advantage over other hominins, their ability to display subtle messages about generosity or trust may have been equally if not more important. Not only can subtle messages in the creation and use of material things send signals about positive reputation; they may also perform a role as signs of comfort, safety and familiarity that might promote physiological safeness and increase confidence to explore (discussed in Chapter 7).

Of course, there may be far more to handaxe symmetry than simply displaying positive emotional capacities to others who were sensitive to such indicators. Certainly, an irrational concern with the aesthetic form of bifaces has been a source of much debate (Gowlett 2011; Gowlett 2020; Hayden and Villeneuve 2009; Hodgson 2015; Kohn and Mithen 1999; Lycett 2008; McNabb and Cole 2015; Nowell and Chang 2009; Wynn and Gowlett 2018). Nonetheless, much like cave art many thousands of years later, it is clear that these subtle signs of inner emotions can have powerful influence.

A sensitivity to moral reputation may also be part of social processes that fostered the inclusion of diverse cognitive styles in the evolutionary past.

Reflecting on a sensitivity to emotional motivations and the integration of different minds

An understanding of the significance of relationships based on trust and of judgements of reputation may also contribute to our understanding of the mechanisms driving inclusion of people with different minds within societies.

As we discussed in the introduction to this volume, all too often we impose an idea on the past of there being a simple progression in human evolution from one individual being to another, when the real story is far more complex. We know that human populations are not really many examples of a single 'ideal' mind but are made up of many different minds that work together, but we easily forget this when we discuss our evolutionary past. The concept of a progressively better individual through time tends to easily suppress our understanding of the significance of diversity to human evolutionary success.

One particularly important example of how the interaction between different minds may have contributed to our evolutionary history comes from research on autism. Few people fit into the mould of having what we might think of as a 'normal' mind, and the differences associated with autism present us with one of the most interesting, important and hotly debated areas of cognitive difference.

Definitions of autism have changed over the years. Nonetheless, there is a general consensus that people who we say have an autism spectrum condition (ASC) tend to display a constellation of traits related to how they perceive the world and their social perception. Individuals with ASC tend to lie at the extreme of perceiving and thinking in terms of high levels of detail (Happé and Frith 2006), and in terms of rules and systems rather than intuitive understandings (Baron-Cohen and Lombardo 2017). Their strategic social thinking is limited, and they tend to have only low levels of theory of mind (being more likely to fail at the level of second-order theory of mind, i.e. 'Y believes that X believes this'; Baron-Cohen 1989). Whilst, in the earliest cases of autism, the term implied a highly debilitating condition, today only about 30% of cases of ASCs are associated with intellectual impairment (lossifov et al. 2014). Autism without intellectual impairment is more common, and is often seen as more of a difference than a disability, bringing with it both talents and vulnerabilities (for a more detailed review, see Spikins 2009; Spikins, Scott, and Wright 2017; Spikins, Wright, and Hodgson 2016; Wright, Spikins, and Pearson 2020).

For many years, it was assumed that autism was simply a disorder, and that autistic individuals would not have survived in the societies of the fardistant past (Bednarik 2013; Bednarik 2016; Pickard, Pickard, and Bonsall 2011). However, relatively recently genetic evidence has proved that this assumption was wrong. Some of the variants of genes associated with traits related to autism are present across primates, being identified in macaques, for example (Yoshida et al. 2016). Autistic traits have also been recorded in chimpanzees (Faughn et al. 2015). Autism seems to be an essential part of that evolvability of the human gene, that is, its capacity to adapt. Moreover, autism has been subject to positive selection (Polimanti and Gelernter 2017) and there also seems to be a proliferation of genes associated with autism in relatively recent evolution (Nuttle et al. 2016). Not only were individuals with ASC present in the past, but there appears to sometimes have been certain advantages to the condition.

We will probably never identify any individual archaeological artefact made by someone who we would now identify with ASC. However, there are some clues as to the involvement in Palaeolithic societies.

How individuals with ASC interact with the material world around us today show subtle differences (Spikins, Scott, and Wright 2017; Spikins, Wright, and Scott 2017; Wright et al. 2021). A far greater percentage of individuals with ASC today have extraordinary talents in realistic depiction as a direct result of their enhanced detail focus, for example (Spikins, Scott, and Wright 2017). Extraordinarily talented autistic artists are well known; however, a tendency to show greater talent in realistic depiction is seen across the whole population of individuals with ASC. Furthermore, individuals with ASC tend to be drawn to creating and owning highly technological objects and ones made with a high degree of precision, a trait that enhances their abilities to produce highly specialised technology (Spikins and Wright 2016; Spikins, Wright, and Hodgson 2016).

A focus on technology and detail may have been particularly important to the ability of past hunting and gathering populations to survive in cold and highly risky environments. As we see in the modern Inuit today, complex technology is essential for survival in such situations. In these particular contexts, of which Ice Age Europe is a particularly good example, the skills associated with autism may have been particularly valued. Similarities between highly realistic depictions in European Upper Palaeolithic art and that of talented autistic artists today are probably explained by the involvement of autistic individuals in producing some of the art but also,

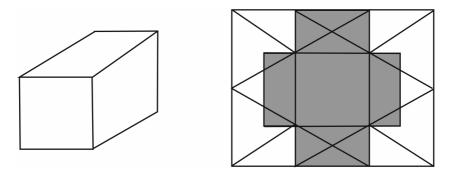


Figure 3.6: Example of an embedded figure test. Individuals with ASC have superior abilities at identifying the shape on the left within that on the right. Penny Spikins, CC BY-NC 4.0.

perhaps more importantly, influencing the style of art (Spikins, Scott, and Wright 2017).

Given that we know that autistic individuals were present in the Palaeolithic past, and able to make a contribution, the question then becomes: why and how were autistic individuals integrated into past societies?

There are many potential advantages to the inclusion of individuals with autistic talents. ASCs are associated with elevated abilities in various domains. These include visual perception (perception of detail, identifying hidden figures; see Figure 3.6), focus, pitch, smell and taste detection, as well as social skills such as an unemotional response to crisis and concern with fairness (see Spikins, Wright, and Hodgson 2016).

Many autistic people have remarkable talents in particular domains. In studies of over 250 autistic individuals, Meilleur, Jelenic and Mottron (2015) found that over 60% had some special skills. These 'savant talents' occur in several realms, including computational (listed as 'easily able to multiply two numbers in the millions together in head; can tell the elevation of both the sun and the moon at any time on any date without reference to any book'), calendrical ('could tell people what day of the week their birthday would occur and what day of the week they were born on'), memory ('a few years ago, he was bought a book which was read to him; this year we read it to him again after over a year – if we stopped he would finish the rest of the

sentence quite accurately') and visuospatial abilities ('successful in painting portraits of friends, friends' children and selling them') (Howlin et al. 2009).

Strategic social thinking is not always important to being successful. In a study of 840 Cambridge University students, around 2% scored in an autism quotient range suggestive of having ASC (Baron-Cohen et al. 2001). As Baron-Cohen comments,

None of those meeting criteria complained of any current unhappiness. Indeed, many of them reported that within a University setting their desire not to be sociable, together with their desire to pursue their narrow or repetitive interests (typically mathematics and computing) was not considered odd, and was even valued. (Baron-Cohen et al. 2001: 12)

Our own research has demonstrated the same pattern in students at York (Spikins, Wright, and Hodgson 2016), as well as how the different perception and skills of autistic individuals are reflected in unique forms of art (Spikins, Scott, and Wright 2017), particular preferences for cherished possessions (Spikins, Wright, and Scott 2017), and certain attributes of the built environment (Schofield et al. 2020). Rather than there being a single human mind, society is in reality a *balance of minds*.

Although there may be challenges to the integration of autistic individuals, it is not difficult to see that some of these abilities could be a real advantage in realms such as hunting, medicine or technology. Such advantages might even particularly be important in cases of environmental unpredictability, when being able to quickly develop new technologies or exploit new resources may have been vital to survival. Technological abilities may even have provided the potential for specialised roles, such as around the production of elaborate and highly detailed technologies.

Were autistic individuals integrated into prehistoric societies *because of* their talents? An understanding of the significance of emotional motivations adds a new perspective to this debate. As we have seen above, when we make judgements of others, we tend to focus on the emotional motivations behind their actions – whether they intended to help others or not. An explanation for the integration of autism should probably look beyond simply behaviours and abilities to emotional motivations, and the motivations of autistic individuals to make a contribution to group wellbeing, albeit perhaps in subtly different realms.

Motivations to help others are not affected by ASC per se (that is to say, individuals with ASC are as likely to be motivated to act for the common good as are individuals who are neurotypical). Whilst empathy for complex emotions may be impaired in autism, empathy for pain remains intact (Hadjikhani et al. 2014). Most autistic individuals are highly motivated to make a contribution, albeit often in particular realms such as law or medicine or justice (Spikins 2009; Spikins, Wright, and Hodgson 2016). For this reason, the emergence of group judgements based on genuine emotional motivations (collaborative morality) and around contributions to the group interests seem likely to have been an important part of the process whereby autistic individuals became an essential part of the balance of human societies.

Particular roles for autistic individuals may have been most evident in the later phases of human evolution (discussed in Part 2), potentially as part of a process that includes occupation of high latitudes, and larger group sizes in which specialised roles become more sustainable. However, the inclusion of autism is discussed here as the primary driver for this process seems not to be strategic skills that autistic individuals may possess, but rather their shared human capacity to think about the wellbeing of the group above their own.

There is almost certainly more to understand, and disentangling the mechanisms and reasons behind the inclusion of autism into human societies may continue well into the future. There are, after all, a number of complexities to this issue. It would be rather convenient for our understanding if genes simply mapped onto autism, and yet this quite clearly is not the case. The actual situation is frustratingly complex. Not only are there over a thousand genes that show some association with autism but also the relationship between gene variants and autistic traits is certainly not a simple one. Moreover, there are complex issues such as epigenetic factors, that is, the potential effects of environmental conditions on the expression of particular genes. Neither is the presence of any particular difference within populations necessarily any indication that it was selectively advantageous; simply not making a difference can be enough, as is often the case with hair or eye colour. As we shall see throughout this volume, we can construct a speculative explanation for why evolutionary changes took place, but may never entirely understand whether our perfectly plausible explanation is the right one. At best, we hope we are getting nearer to the truth.

We can be confident that autism is not outside of the human evolutionary story but is very much part of what makes us human. Certainly, the condition deserves to be seen in terms of its positive attributes, as well as the challenges it may impose (Wright, Spikins, and Pearson 2020).

Rethinking our societies of the past as ones in which feelings, motivations and sensitivities to others were centre stage may help us better understand the changes taking place.

Further questions

Many questions remain. We have seen through the three chapters in Part 1 of this volume that ecological changes after 2 million years ago, and opportunities to move into new niches involving greater meat eating and collaborative hunting, placed new selection pressures on human emotional responses. Increasing interdependence placed selective pressures on group members to care more deeply about each other, and in long-term ways.

As a result, we share emotional motivations to share with and care for others in our group with other highly social and collaborative animals. However, for all the similarities, our human emotional connections, in particular our long-term commitments and the importance of trust in our relationships, are markedly different to those of other animals. We can recognise that our human reliance on emotional commitments has its roots in the complex social brain of an ape placed under pressure to collaborate in more in-depth ways. Yet there is also much more to understand about the timing and mechanisms underlying the significance of trust and reputation to human emotional connections.

There is also more to understand about who is cared for, trusted and included. Here we have focused on the inclusion of different minds within close kin and living groups. But what about the inclusion of strangers or

people who are different or unfamiliar in other ways? To address this question, in Chapters 4 and 5 we turn our attention to the evolution of increasing tolerance towards those outside of our familiar living groups. Beyond the question of other people, however, lies that of other animals, or of even things with which we develop strong emotional connections. These are topics we turn to in Chapters 6 and 7.

What about competing pressures towards self-interest? It would be foolish to portray human societies as wholly driven by motivations of generosity and trust. Rather, there seems to be a balance, both at an individual and a social level, between pressures towards self-interest or exploitation of others, and those towards generosity, sharing or compassion. A complex dynamic exists between our emotional desires to share and care and those to hold and control (Gilbert 2021). In climates of trust, it may pay to be genuinely kind, but there are highly competitive climates in which it pays to be cunning or exploitative. Both contexts may have existed in a certain equilibrium within past societies, or even have been expressed differently in alternative evolutionary pathways in the past. The developmental influences on this dynamic, and its implications for the future, are discussed in more detail in Chapter 5.

There are also many other issues that remain to be explored and for which this discussion is merely a starting point. Our capacities for emotional commitments themselves bring their own constraints, for example. Close-knit collaboration brings a cost in terms of tendencies to look inwards rather than out, and may have restricted the capacity of human groups to make large-scale connections until at least 300,000 years ago. Different evolutionary branches with different types of emotional connections are likely to have existed, as explored in Part 3. Moreover, emotional commitments have a darker side. The same loyalties and a willingness to take risks on behalf of others and to make great sacrifices for the sake of the group can also motivate some of the darker elements of human nature, including wars, feuds and vendettas. There is some evidence that conflicts may even have been important in human dispersal events after 100,000 years ago, for example (Spikins 2015b).

For all that love and trust are some of our human characteristics that we most applaud, there is much more that might be said about the negative side of human loyalties. The drives to defend loved ones and to make

sacrifices on the behalf of others play an important role in much of human war and suffering (Spikins 2015a). We may have only scratched the surface of what might be discussed, discovered or explored.

Wired for trust?

Perhaps we have at least begun a journey towards uncovering evidence for the significance of kindness, trust and emotional commitments in our shared origins. Our understanding of our long evolutionary history of living in close-knit communities connected by warmth, trust and interdependence may also cause us to begin to reflect on the mismatch between today's societies and our evolved make-up. In this light, we may be less surprised that an education system based on competition, judgement and a focus on quantifying merit fuels an epidemic of mental ill health amongst the young. Equally, the causes of high rates of depression in the context of rising inequality and declining social trust may be easier to explain. In beginning to resolve these issues, and to develop the type of society structures that promote better emotional connections and support the caring side of our natures, we might be helped by a more accurate narrative of what made humans successful as a species than one that emphasises cunning and selfinterest above caring and community.

Conclusions

Our acute sensitivity to the feelings underlying other people's actions seems most likely to stem from increasing pressures on early humans to be ever better at judging who they could safely trust. From here, we began a journey towards extraordinary attunement to others' emotions and concerns as to how we might appear to others.

A focus on changes in our emotional brain, rather than on more strategic social intelligence, explains how strong bonds relying on mutual generosity fostered survival through challenging environments. It also provides insights into archaeological questions of changes in teaching and learning, the integration of different minds, and attention to the aesthetics of stone tools. Rather than intelligence or social understanding, it may have been changing emotional motivations that allowed more effective collaboration and made changes in intelligence, social complexity and cultural transmission possible.

Other changes taking place over the last 300,000 years, alongside pressures to look beyond familiar local allies, added further fuel to changes in social sensitivity, needs for belonging, and motivations to be likeable, as discussed in Part 2.

Key points

- Changes in affective empathy and in our emotional attunement to others may have been a more significant factor in human social evolution than developments in social thinking skills. Furthermore, rather than strategic social astuteness, displaying genuine emotional motivations towards others and being sensitive to genuine emotions in those around us may have played a greater role in evolutionary success than we imagine.
- Archaeological evidence suggests that a sensitivity to moral reputation, the pattern of emotional motivations towards others someone expresses over time, emerged after 2 million years ago, as seen in a concern for symmetry and aesthetics in stone tool form. Furthermore, later developments in the significance of genuine emotional motivations to group wellbeing, and collaborative morality, may have provided a basis for the cultural transmission of knowledge and for the inclusion of different minds within human populations.
- Our human emotional minds developed through compromises between strengths and vulnerabilities. Collaboration based on trust and emotional commitments came at the cost of individual sensitivities to what others think or feel about us.

References

- Arnocky, Steven, Tina Piché, Graham Albert, Danielle Ouellette, and Pat Barclay. 2016. 'Altruism Predicts Mating Success in Humans.' *British Journal of Psychology* 108 (2): 416–35.
- Baron-Cohen, Simon. 1989. 'The Autistic Child's Theory of Mind: A Case of Specific Developmental Delay'. *Journal of Child Psychology and Psychiatry, and Allied Disciplines* 30 (2): 285–97.
- Baron-Cohen, Simon, and Michael V. Lombardo. 2017. 'Autism and Talent: The Cognitive and Neural Basis of Systemizing'. *Dialogues in Clinical Neuroscience* 19 (4): 345–53.
- Baron-Cohen, Simon, Sally Wheelwright, Richard Skinner, Joanne Martin, and Emma Clubley. 2001. 'The Autism-Spectrum Quotient (AQ): Evidence from Asperger Syndrome/High-Functioning Autism, Malesand Females, Scientists and Mathematicians.' *Journal of Autism and Developmental Disorders* 31 (1): 5–17.
- Bastir, Markus. 2018. 'Pulling Faces'. Nature Ecology & Evolution 2: 923–24.
- Bednarik, Robert G. 2013. 'Brain Disorder and Rock Art.' Cambridge Archaeological Journal 23 (1): 69–81.
- Bednarik, Robert G. 2016. Myths about Rock Art. Oxford: Archaeopress.
- Bekoff, M. 2001. 'Social Play Behaviour. Cooperation, Fairness, Trust, and the Evolution of Morality'. *Journal of Consciousness Studies* 8 (2): 81–90.
- Bird, Rebecca Bliege, and Eleanor A. Power. 2015. 'Prosocial Signaling and Cooperation among Martu Hunters.' *Evolution and Human Behavior: Official Journal of the Human Behavior and Evolution Society* 36 (5): 389–97.
- Briggs, Jean L. 1970. *Never in Anger: Portrait of an Eskimo Family*. Vol. 12. Harvard University Press.
- Brosnan, M., C. Ashwin, I. Walker, and J. Donaghue. 2010. 'Can an "Extreme Female Brain" be Characterised in Terms of Psychosis?' *Personality and Individual Differences* 49 (7): 738–42.
- Chijiiwa, Hitomi, Hika Kuroshima, Yusuke Hori, James R. Anderson, and Kazuo Fujita. 2015. 'Dogs Avoid People Who Behave Negatively to Their Owner: Third-Party Affective Evaluation.' *Animal Behaviour* 106 (August): 123–27.
- Cordoni, Giada. 2009. 'Social Play in Captive Wolves (*Canis Lupus*): Not Only an Immature Affair.' *Behaviour* 146 (10): 1363–85.
- Dale, Rachel, Friederike Range, Laura Stott, Kurt Kotrschal, and Sarah Marshall-Pescini. 2017. 'The Influence of Social Relationship on Food Tolerance in Wolves and Dogs.' *Behavioral Ecology and Sociobiology* 71 (7): 107.

- Damasio, Antonio, and Raymond J. Dolan. 1999. 'The Feeling of What Happens.' *Nature* 401 (6756): 847.
- de Ridder, Denise T. D., Gerty Lensvelt-Mulders, Catrin Finkenauer, F. Marijn Stok, and Roy F. Baumeister. 2012. 'Taking Stock of Self-Control: A Meta-Analysis of How Trait Self-Control Relates to a Wide Range of Behaviors.' *Personality and Social Psychology Review: An Official Journal of the Society for Personality and Social Psychology, Inc* 16 (1): 76–99.
- Duckworth, Angela L., and Martin E. P. Seligman. 2005. 'Self-Discipline Outdoes IQ in Predicting Academic Performance of Adolescents.' *Psychological Science* 16 (12): 939–44.
- Dunbar, R. 2016. 'The Social Brain Hypothesis and Human Evolution.' Oxford Research Encyclopedia of Psychology, Online Publication. DOI: https:// doi.org/10.1093/acrefore/9780190236557.013.44.
- Dunbar, R. I. M. 2003. 'The Social Brain: Mind, Language, and Society in Evolutionary Perspective.' *Annual Review of Anthropology* 32 (1): 163–81.
- Evans, Dylan. 2002. Emotion: The Science of Sentiment. Oxford University Press.
- Faughn, Carley, Natasha Marrus, Jeremy Shuman, Stephen R. Ross, John N. Constantino, John R. Pruett Jr, and Daniel J. Povinelli. 2015. 'Brief Report: Chimpanzee Social Responsiveness Scale (CSRS) Detects Individual Variation in Social Responsiveness for Captive Chimpanzees.' Journal of Autism and Developmental Disorders 45 (5): 1483–88.
- Feldman, Ruth. 2017. 'The Neurobiology of Human Attachments.' *Trends in Cognitive Sciences* 21 (2): 80–99.
- Fowler, James H., and Nicholas A. Christakis. 2010. 'Cooperative Behavior Cascades in Human Social Networks'. *Proceedings of the National Academy of Sciences of the United States of America* 107 (12): 5334–38.
- Gilbert, Paul. 2021. 'Creating a Compassionate World: Addressing the Conflicts Between Sharing and Caring Versus Controlling and Holding Evolved Strategies'. *Frontiers in Psychology* 11: 3572.
- Godinho, Ricardo Miguel, Penny Spikins, and Paul O'Higgins. 2018. 'Supraorbital Morphology and Social Dynamics in Human Evolution.' *Nature Ecology & Evolution* 2: 956–61.
- Gottman, John M. 2011. *The Science of Trust: Emotional Attunement for Couples*. W. W. Norton & Company.
- Gowlett, John A. J. 2011. 'Special Issue: Innovation and the Evolution of Human Behavior. The Vital Sense of Proportion: Transformation, Golden Section, and 1: 2 Preference in Acheulean Bifaces.' *PaleoAnthropology* 174: 187.
- Gowlett, John A. J. 2020. 'Deep Structure in the Acheulean Adaptation: Technology, Sociality and Aesthetic Emergence.' *Adaptive Behavior*: 29 (2): 197–216.

- Green, James, and Penny Spikins. 2020. 'Not Just a Virtue: The Evolution of Self Control.' *Time and Mind* 13: 117–39.
- Grove, Matt. 2011. 'Speciation, Diversity, and Mode 1 Technologies: The Impact of Variability Selection'. *Journal of Human Evolution* 61 (3): 306–19.
- Gurven, Michael, W. Allen-Arave, K. Hill, and M. Hurtado. 2000. "It's a Wonderful Life". Signaling Generosity among the Aché of Paraguay. *Evolution and Human Behavior: Official Journal of the Human Behavior and Evolution Society* 21 (4): 263–82.
- Gurven, Michael, and Adrian V. Jaeggi. 2015. 'Food Sharing.' In: Robert A. Scott, Marlis C. Buchmann, and Stephen M. Kosslyn (eds.) *Emerging Trends in the Social and Behavioral Sciences*. John Wiley & Sons.
- Hadjikhani, N., N. R. Zürcher, O. Rogier, L. Hippolyte, E. Lemonnier, T. Ruest, N. Ward, et al. 2014. 'Emotional Contagion for Pain Is Intact in Autism Spectrum Disorders.' *Translational Psychiatry* 4 (January): e343.
- Happé, Francesca, and Uta Frith. 2006. 'The Weak Coherence Account: Detail-Focused Cognitive Style in Autism Spectrum Disorders.' *Journal of Autism and Developmental Disorders* 36 (1): 5–25.
- Hayden, Brian, and Suzanne Villeneuve. 2009. 'Sex, Symmetry and Silliness in the Bifacial World.' *Antiquity* 83 (322): 1163–70.
- Hobson, Peter. 2002. 'The Cradle of Thought: Explorations of the Origins of Thinking.' Oxford: Macmillan.
- Hodgson, Derek. 2015. 'The Symmetry of Acheulean Handaxes and Cognitive Evolution'. *Journal of Archaeological Science: Reports* 2 (June): 204–8.
- Hoffman, Moshe, Erez Yoeli, and Martin A. Nowak. 2015. 'Cooperate without Looking: Why We Care What People Think and Not Just What They Do.' Proceedings of the National Academy of Sciences of the United States of America 112 (6): 1727–32.
- Howlin, Patricia, Susan Goode, Jane Hutton, and Michael Rutter. 2009. 'Savant Skills in Autism: Psychometric Approaches and Parental Reports.' *Philosophical Transactions of the Royal Society of London. Series B, Biological Sciences* 364 (1522): 1359–67.
- Iossifov, Ivan, Brian J. O'Roak, Stephan J. Sanders, Michael Ronemus, Niklas Krumm, Dan Levy, Holly A. Stessman, et al. 2014. 'The Contribution of de Novo Coding Mutations to Autism Spectrum Disorder.' *Nature* 515 (7526): 216–21.
- Jensen-Campbell, Lauri A., William G. Graziano, and Stephen G. West. 1995. 'Dominance, Prosocial Orientation, and Female Preferences: Do Nice Guys Really Finish Last?' *Journal of Personality and Social Psychology* 68 (3): 427.

- Joormann, Jutta, and Ian H. Gotlib. 2010. 'Emotion Regulation in Depression: Relation to Cognitive Inhibition.' *Cognition & Emotion* 24 (2): 281–98.
- Jordan, Jillian J., Moshe Hoffman, Martin A. Nowak, and David G. Rand. 2016. 'Uncalculating Cooperation Is Used to Signal Trustworthiness.' *Proceedings of the National Academy of Sciences of the United States of America* 113 (31): 8658–63.
- Keltner, Dacher, and Jonathan Haidt. 2003. 'Approaching Awe, a Moral, Spiritual, and Aesthetic Emotion.' *Cognition and Emotion* 17 (2): 297–314.
- Kohn, Marek, and Steven Mithen. 1999. 'Handaxes: Products of Sexual Selection?' *Antiquity* 73 (281): 518–26.
- Lacruz, Rodrigo S., Chris B. Stringer, William H. Kimbel, Bernard Wood, Katerina Harvati, Paul O'Higgins, Timothy G. Bromage, and Juan Luis Arsuaga. 2019. 'The Evolutionary History of the Human Face.' *Nature Ecology & Evolution* 3 (5): 726–36.
- Lather, Julie, and Emily Moyer-Guse. 2011. 'How Do We React When Our Favorite Characters Are Taken Away? An Examination of a Temporary Parasocial Breakup.' *Mass Communication and Society* 14 (2): 196–215.
- Lehmann, Julia, and R. I. M. Dunbar. 2009. 'Network Cohesion, Group Size and Neocortex Size in Female-Bonded Old World Primates.' *Proceedings. Biological Sciences/The Royal Society* 276 (1677): 4417–22.
- Lewis, Penelope A., Roozbeh Rezaie, Rachel Brown, Neil Roberts, and R. I. M. Dunbar. 2011. 'Ventromedial Prefrontal Volume Predicts Understanding of Others and Social Network Size.' *NeuroImage* 57 (4): 1624–29.
- Lindenfors, Patrik, Andreas Wartel, and Johan Lind. 2021. 'Dunbar's Number Deconstructed'. *Biology Letters* 17 (5): 20210158.
- Linsey, Eric W., and Malinda J. Colwell. 2003. 'Preschoolers' Emotional Competence: Links to Pretend and Physical Play.' *Child Study Journal* 33 (1): 39–53.
- Lycett, Stephen J. 2008. 'Acheulean Variation and Selection: Does Handaxe Symmetry Fit Neutral Expectations?' *Journal of Archaeological Science* 35 (9): 2640–48.
- Madden, Joah R., and Tim H. Clutton-Brock. 2011. 'Experimental Peripheral Administration of Oxytocin Elevates a Suite of Cooperative Behaviours in a Wild Social Mammal.' *Proceedings. Biological Sciences/The Royal Society* 278 (1709): 1189–94.
- Manapat, Michael L., Martin A. Nowak, and David G. Rand. 2013. 'Information, Irrationality, and the Evolution of Trust.' *Journal of Economic Behavior & Organization* 90, Supplement: S57–75.

- Marshall-Pescini, Sarah, Simona Cafazzo, Zsófia Virányi, and Friederike Range. 2017. 'Integrating Social Ecology in Explanations of Wolf–dog Behavioral Differences.' *Current Opinion in Behavioral Sciences* 16 (August): 80–86.
- Marshall-Pescini, Sarah, Zsófia Virányi, and Friederike Range. 2015. 'The Effect of Domestication on Inhibitory Control: Wolves and Dogs Compared'. *PLoS One* 10 (2): e0118469.
- Massen, Jorg J. M., Andrius Pašukonis, Judith Schmidt, and Thomas Bugnyar. 2014. 'Ravens Notice Dominance Reversals among Conspecifics within and outside Their Social Group.' *Nature Communications* 5 (April): 3679.
- McNabb, John, and James Cole. 2015. 'The Mirror Cracked: Symmetry and Refinement in the Acheulean Handaxe'. *Journal of Archaeological Science: Reports* 3: 100–111.
- McNicholas, J., and G. M. Collis. 2000. 'Dogs as Catalysts for Social Interactions: Robustness of the Effect.' *British Journal of Psychology* 91 (1) (February): 61–70.
- Meilleur, Andrée-Anne S., Patricia Jelenic, and Laurent Mottron. 2015. 'Prevalence of Clinically and Empirically Defined Talents and Strengths in Autism.' *Journal of Autism and Developmental Disorders* 45 (5): 1354–67.
- Miller, Holly C., Kristina F. Pattison, C. Nathan DeWall, Rebecca Rayburn-Reeves, and Thomas R. Zentall. 2010. 'Self-Control Without a "Self"? Common Self-Control Processes in Humans and Dogs.' *Psychological Science* 21 (4): 534–38.
- Miller, Ian F., Robert A. Barton, and Charles L. Nunn. 2019. 'Quantitative Uniqueness of Human Brain Evolution Revealed through Phylogenetic Comparative Analysis.' *eLife* 8 (January). DOI: https://doi.org/10.7554 /eLife.41250. Accessed 01/02/21.
- Noonan, M. P., R. B. Mars, J. Sallet, R. I. M. Dunbar, and L. K. Fellows. 2018. 'The Structural and Functional Brain Networks That Support Human Social Networks.' *Behavioural Brain Research* 355 (December): 12–23.
- Nowell, April, and Melanie L. Chang. 2009. 'The Case against Sexual Selection as an Explanation of Handaxe Morphology'. *Paleoanthropology* 2009: 77–88.
- Nuttle, Xander, Giuliana Giannuzzi, Michael H. Duyzend, Joshua G. Schraiber, Iñigo Narvaiza, Peter H. Sudmant, Osnat Penn, et al. 2016. 'Emergence of a Homo Sapiens-Specific Gene Family and Chromosome 16p11.2 CNV Susceptibility.' *Nature* 536 (7615): 205–9.

- Palagi, Elisabetta. 2006. 'Social Play in Bonobos (Pan Paniscus) and Chimpanzees (Pan Troglodytes): Implications for Natural Social Systems and Interindividual Relationships.' *American Journal of Physical Anthropology* 129 (3): 418–26.
- Palagi, Elisabetta, Giada Cordoni, Elisa Demuru, and Marc Bekoff. 2016. 'Fair Play and Its Connection with Social Tolerance, Reciprocity and the Ethology of Peace.' *Behaviour* 153 (9–11): 1195–1216.
- Pickard, Catriona, Ben Pickard, and Clive Bonsall. 2011. 'Autistic Spectrum Disorder in Prehistory'. *Cambridge Archaeological Journal* 21 (3): 357–64.
- Pierce, Jason R., Gavin J. Kilduff, Adam D. Galinsky, and Niro Sivanathan. 2013. 'From Glue to Gasoline: How Competition Turns Perspective Takers Unethical.' *Psychological Science* 24 (10): 1986–94.
- Piper, Walter T., Laura R. Saslow, and Sarina R. Saturn. 2015. 'Autonomic and Prefrontal Events during Moral Elevation.' *Biological Psychology* 108 (May): 51–55.
- Polimanti, Renato, and Joel Gelernter. 2017. 'Widespread Signatures of Positive Selection in Common Risk Alleles Associated to Autism Spectrum Disorder.' *PLoS Genetics* 13 (2): e1006618.
- Rand, David G., and Martin A. Nowak. 2013. 'Human Cooperation.' *Trends in Cognitive Sciences* 17 (8): 413–25.
- Rosati, Alexandra G., Jeffrey R. Stevens, Brian Hare, and Marc D. Hauser. 2007.
 'The Evolutionary Origins of Human Patience: Temporal Preferences in Chimpanzees, Bonobos, and Human Adults'. *Current Biology: CB* 17 (19): 1663–68.
- Sapolsky, Robert M. 2017. *Behave: The Biology of Humans at Our Best and Worst*. Penguin.
- Schino, Gabriele, and Filippo Aureli. 2010. 'Primate Reciprocity and Its Cognitive Requirements'. *Evolutionary Anthropology* 19 (4): 130–35.
- Schofield, John, Callum Scott, Penny Spikins, and Barry Wright. 2020. 'Autism Spectrum Condition and the Built Environment: New Perspectives on Place Attachment and Cultural Heritage.' *The Historic Environment: Policy* & Practice 11 (2–3): 307–34.
- Shipton, Ceri. 2010. 'Imitation and Shared Intentionality in the Acheulean.' Cambridge Archaeological Journal 20 (2): 197–210.
- Smith, Adam, Eric J. Pedersen, Daniel E. Forster, Michael E. McCullough, and Debra Lieberman. 2017. 'Cooperation: The Roles of Interpersonal Value and Gratitude'. Evolution and Human Behavior: Official Journal of the Human Behavior and Evolution Society 38 (6): 695–703.

- Snowdon, Charles T. 2011. 'Behavioral and Neuroendocrine Interactions in Affiliation.' In: Robert W. Sussman and C. Robert Cloninger (eds.) *Origins of Altruism and Cooperation*: 307–31. New York: Springer.
- Stellar, Jennifer E., Amie M. Gordon, Paul K. Piff, Daniel Cordaro, Craig L. Anderson, Yang Bai, Laura A. Maruskin, and Dacher Keltner. 2017. 'Self-Transcendent Emotions and Their Social Functions: Compassion, Gratitude, and Awe Bind Us to Others Through Prosociality.' Emotion Review: Journal of the International Society for Research on Emotion 9 (3): 200–07.
- Spikins, Penny. 2009. 'Autism, the Integrations of "Difference" and the Origins of Modern Human Behaviour.' *Cambridge Archaeological Journal* 19 (2): 179–201.
- Spikins, Penny. 2012. 'Goodwill Hunting? Debates over the "meaning" of Lower Palaeolithic Handaxe Form Revisited.' *World Archaeology* 44 (3): 378–92.
- Spikins, Penny. 2015a. *How Compassion Made Us Human*. Barnsley: Pen and Sword.
- Spikins, Penny. 2015b. 'The Geography of Trust and Betrayal: Moral Disputes and Late Pleistocene Dispersal.' *Open Quaternary* 1 (1): Art. 10. DOI: http:// doi.org/10.5334/oq.ai.
- Spikins, Penny. 2019. 'Sharing and Inclusion: A Socio-Emotional Model of Generosity, Trust and Response to Vulnerability in the Distant Past.' In: Noa Levi and David Friesen (eds.) *Towards a Broader View of Hunter-Gatherer Sharing*: 57–66. Cambridge: MacDonald Institute Monographs.
- Spikins, Penny, and Barry Wright. 2016. *The Prehistory of Autism*. Rounded Globe.
- Spikins, Penny, Barry Wright, and Derek Hodgson. 2016. 'Are There Alternative Adaptive Strategies to Human pro-Sociality? The Role of Collaborative Morality in the Emergence of Personality Variation and Autistic Traits.' *Time and Mind* 9 (4): 289–313.
- Spikins, P., C. Scott, and B. Wright. 2017. 'How Do We Explain "Autistic Traits" in European Upper Palaeolithic Art?' *Open Archaeology* 4 (1). DOI: https://doi.org/10.1515/opar-2018-0016.
- Spikins, P., B. Wright, and C. Scott. 2017. 'Autism Spectrum Conditions Affect Preferences in Valued Personal Possessions.' *Evolutionary Behavioral Sciences* 12 (2): 99–112. Available at: http://psycnet.apa.org/record /2017-36702-001.
- Stevens, Jeffrey R., Elizabeth V. Hallinan, and Marc D. Hauser. 2005. 'The Ecology and Evolution of Patience in Two New World Monkeys.' *Biology Letters* 1 (2): 223–26.

- Stietz, Julia, Emanuel Jauk, Sören Krach, and Philipp Kanske. 2019. 'Dissociating Empathy From Perspective-Taking: Evidence from Intra- and Inter-Individual Differences Research.' *Frontiers in Psychiatry* 10: 126.
- Tangney, June P., Roy F. Baumeister, and Angie Luzio Boone. 2004. 'High Self-Control Predicts Good Adjustment, Less Pathology, Better Grades, and Interpersonal Success.' *Journal of Personality* 72 (2): 271–324.
- Thornton, Alex, and Katherine McAuliffe. 2006. 'Teaching in Wild Meerkats.' *Science* 313 (5784): 227–29.
- Thornton, A., and K. McAuliffe. 2015. 'Cognitive Consequences of Cooperative Breeding? A Critical Appraisal.' *Journal of Zoology* 295 (1): 12–22.
- Thornton, Mark A., Miriam E. Weaverdyck, and Diana I. Tamir. 2019. 'The Brain Represents People as the Mental States They Habitually Experience.' *Nature Communications* 10 (1): 2291.
- Tomasello, Michael, and A. Vaish. 2013. 'Origins of Human Cooperation and Morality'. *Annual Review of Psychology* 64: 231–55.
- Wiessner, Polly. 2002. 'Taking the Risk out of Risky Transactions: A Forager's Dilemma.' In: Frank K. Salter (ed.) *Risky Transactions: Trust, Kinship, and Ethnicity*: 21–43. Oxford: Berghahn Books.
- Winder, Nick P., and Isabelle C. Winder. 2015 'Complexity, Compassion and Self-Organisation: Human Evolution and the Vulnerable Ape Hypothesis.' *Internet Archaeology* 40. DOI: https://doi.org/10.11141/ia.40.3.
- Wright, Barry, Penny Spikins, and Hannah Pearson. 2020. 'Should Autism Spectrum Conditions Be Characterised in a More Positive Way in Our Modern World?' *Medicina* 56 (5). DOI: https://doi.org/10.3390/medicina 56050233.
- Wright, Barry, Hannah Pearson, Penny Spikins, Callum Scott and John Schofield. 2021. 'Autism and Engagement with Material Culture.' *Interdisciplinary Science Reviews*. DOI: https://10.1080/03080188.2021.19 51062.
- Wynn, Thomas, and John Gowlett. 2018. 'The Handaxe Reconsidered'. *Evolutionary Anthropology* 27 (1): 21–29.
- Yoshida, Kyoko, Yasuhiro Go, Itaru Kushima, Atsushi Toyoda, Asao Fujiyama, Hiroo Imai, Nobuhito Saito, Atsushi Iriki, Norio Ozaki, and Masaki Isoda. 2016. 'Single-Neuron and Genetic Correlates of Autistic Behavior in Macaque.' Science Advances 2 (9): e1600558.
- Yudkin, Daniel A., Annayah M. B. Prosser, and Molly J. Crockett. 2018. 'Actions Speak Louder than Outcomes in Judgments of Prosocial Behavior.' *Emotion* 19 (7): 1138–47.

Part 2 Tolerance, Sensitivity and Emotional Vulnerability

In Part 2, we consider the development of human *tolerance*, or changes in social approach/avoidance behaviours. We consider how and why we became capable of extending compassion outwards beyond our close kin and living group, showing tolerance and generosity towards neighbouring groups and distant friends, and the implications of this for human social sensitivity and emotional vulnerability.

We begin in Chapter 4 with the evolutionary basis for our physiological and hormonal responses to unfamiliar people, before continuing in Chapter 5 to consider the issue of increasing human friendliness and social sensitivity or human 'self-domestication'. In Chapter 6, we consider how new social sensitivities and emotional vulnerabilities changed human relationships with animals, particularly focusing on our increasingly close relationships with wolves and their descendants, domestic dogs. In Chapter 7, we consider how and why significant objects came to play an important emotional role in our lives. We particularly focus our attention on key changes taking place relatively late in our evolutionary history, alongside the emergence of anatomically and cognitively modern humans after 300,000 years ago. What enables us to form strong relationships beyond our immediate family? How did we become friendly towards strangers? What made large-scale regional connections and the emergence of human *communities* possible? And what were the implications of human tolerance for our social relationships and emotional lives?

CHAPTER 4

The Evolutionary Basis for Human Tolerance – Physiological Responses

Abstract

For most animals, unfamiliar members of other groups present more of a threat than an opportunity, and are best avoided or even attacked. In contrast, our attitudes are markedly different. There is no denying that we are capable of being hostile to people we do not know, particularly if we feel anxious or threatened. However, compared to other animals, we are unusually open to new relationships, and form strong bonds with individuals outside our family group.

Although we tend to focus on the 'thinking' part of our minds, or our cognitive appraisal of social situations, our physiological responses and emotional reactions play a central role in how we build and maintain relationships. Subtle changes in 'gut feelings' can have an important influence on our attitudes to people around us, particularly to unfamiliar outsiders or people we have not seen for some time.

An understanding of how different hormones affect social behaviour in other species, as well as in humans, provides insights into the type of changes that led to increasing human 'friendliness'. Genetic and

(Abstract continued on next page)

How to cite this book chapter:

Spikins, P., 2022. *Hidden Depths: the origins of human connection*. Pp. 171–219. York: White Rose University Press. DOI: https://doi.org/10.22599/HiddenDepths.e. License: CC BY-NC 4.0

(Abstract continued from previous page)

anatomical evidence documents subtle changes in neuroendocrine function in recent human evolution after 300,000 years ago that appear to have played an important role in increasing tolerance of unfamiliarity, and abilities to forge new external bonds. Being able to make external connections, and form new relationships based on give and take despite lengthy periods apart, seems to have been important to our success as a species. Friends in distant communities may often have been important to survival by providing resources or help that could buffer the effects of crises and resource shortfalls. We find that it is genuine emotional commitments to distant friends, rather than strategic alliances, that allow modern hunter-gatherers to survive in times of crisis.

Changes in emotional dispositions towards being less aggressive and more tolerant of unfamiliar individuals might seem to be progress, but we should be cautious in thinking in these terms. Increased 'friendliness' is not without its disadvantages. It also brings downsides in terms of social sensitivities and emotional vulnerabilities that influence much of human behaviour.



Figure 4.1: Male bonobo at Lola ya Bonobo, Democratic Republic of Congo. Evanmaclean, Public domain, via Wikimedia Commons: https://commons .wikimedia.org/wiki/File:Male_Bonobo_Lola_ya_Bonobo_2008.jpg.

Introduction

In 2017, researchers working with bonobos at LuiKotale, Democratic Republic of Congo (DRC), documented an apparently unusual encounter between two different communities of bonobos (Figure 4.1 shows an adult male bonobo, or pygmy chimpanzee, *Pan paniscus*). Generally, most animals are distrustful of other groups or are even aggressive towards them. They defend the boundaries of their resources, or at least take great pains to avoid other communities. This only makes evolutionary sense. After all, other communities are made up of individuals with whom they will share few, if any, kin relations and it makes little sense to do anything to benefit these potential 'competitors'. In this case, however, not only were bonobos tolerant of each other's company but, more than this, they shared food (Fruth and Hohmann 2018). Bonobos can be aggressive (though only rarely violent) at the boundaries between communities. However, they can also be tolerant, so this peaceful interaction was not in itself unusual. On this occasion, however, bonobos from the eastern community (10 adult females, five adult males and infants) joined several members of the western community (12 adult females, three adult males and infants) (Fruth and Hohmann 2018: 96–97). What happened next was very much worthy of note. One of the western males, a bonobo called Camillo, caught a forest antelope (a duiker) and over the next half an hour responded to appeals from the bonobos from both communities to share the meat, which was widely shared between them. During this time, one of the females from the west community and one from the east groomed each other, and an eastern male and western female mated. Such behaviours would be unthinkable in chimpanzees, and yet these bonobos were capable of remarkable tolerance to individuals who were effectively 'outsiders'. Furthermore, further cases of tolerant interactions emerged over subsequent research, often taking place where resources were plentiful (Lucchesi et al. 2020). Peaceful interactions can even occur over several days. These interactions enabled resources at borders to be exploited, rather than avoided, and gave opportunities for intercommunity mating to occur. Moreover, peaceful interactions avoid the risks of injury or even death recorded in intercommunity attacks in chimpanzees.

We might imagine that it pays to defend our community boundaries and be intolerant towards strangers but, in many cases, collaboration can pay off more (Spikins et al. 2021). Of course, human collaboration across community boundaries is much more extensive than that of bonobos. Modern foragers depend on relationships with other communities for access to resources, such as raw materials for stone tools, medicines or salt (Pisor and Surbeck 2019), and survival in times of famine often depends on being able to visit and depend on distant allies (Wiessner 2002). However, bonobos may give us at least some insight into the earliest beginnings of human tolerance.

Intergroup tolerance in the human evolutionary past

We saw in Chapters 1 and 2 that human social relationships within social groups in our distant past were highly collaborative, but what were intercommunity relationships like? Early humans were certainly highly social, with relationships that revolved around ready responses to vulnerable group members, collaborative infant care and sharing of food and other resources. However, these responses may have focused almost exclusively on kin and living groups. There is good reason to argue that early humans may have been rather socially insular and, at best, only very weakly socially connected across large communities and regions.

It is not uncommon to assume that early human societies must have been connected within large social networks, much like we might recognise today. All modern societies, from industrialised societies to those living by hunting and gathering, are linked by social networks that connect many people and large regions. We easily assume early human societies resembled some watered-down version of what we know. Moreover, our nearest relatives live in relatively large connected communities. Fission-fusion societies, like those of chimpanzees, are made up of communities of 50-150 individuals that come together and separate into smaller parties at different times, and these are often seen as a model for our early ancestors. Inspiration for ideas about early human social groups also comes from multilevel animal societies that join together seasonally and are made up of individuals with different levels of kin relations. An example of this is seen in elephants, where individuals are related to key older matriarchs (Wittemyer, Douglas-Hamilton, and Getz 2005). We tend to expect these kinds of socially complex societies in our early ancestors, because we see ourselves as socially complex. Furthermore, evidence from changes in cranial shapes through human origins seemed to support ideas of large early human communities. Increases in neocortex sizes, associated with increasingly complex social understanding, have been interpreted as implying large social networks in the distant past. However, as we have seen in Chapter 3, a relationship between neocortex size and group size has been called into question. There are also other explanations for increasing neocortex sizes related to keeping track of other groups, or to more complex types of within-group relationships such as those associated with trust and emotional commitments.

Evidence from movements of raw materials, the sizes of archaeological sites, inbreeding deformities and genetics, argue that early human social groups were surprisingly constrained in size and insular in scope, with

interactions beyond the local group relatively rare. In reality, evidence for intercommunity interactions does not become widespread until much later in human evolution, and at least after 300,000 years ago.

One area of evidence is from the movements of raw materials used to make stone tools. If we look at raw material movements, we see that these largely come from local areas, often within four kilometres, and most likely reflect exploitation by a local group until at least 1.2 million years ago (Marwick 2003). Even by 300,000 years ago, evidence for raw material movements beyond what we might expect to see in local catchments is rare (Layton, O'Hara, and Bilsborough 2012). There are even apparently unexploited boundaries between territories seen in the raw material transport networks of archaic humans in the Near East (Belfer-Cohen and Hovers 2020). These unexploited areas appear to be symptomatic of a desire to avoid other groups.

The sizes of archaeological sites throughout most of human evolution also accord with small, constrained groups. Analysis of faunal remains at FLK Zinj (level 22) at Olduvai dating to around 1.8 million years ago suggest that a group of around 18–28 individuals occupied the site, for example (Domínguez-Rodrigo and Cobo-Sánchez 2017). This relatively small number of individuals matches evidence from footprints at lleret around 1.5 million years ago that suggests a similar size of social-living group (Dingwall et al. 2013).

Most tellingly, evidence of skeletal material showing deformities related to inbreeding are seen from as early as 1.5 million years ago, and remain common throughout most of the Palaeolithic record (Trinkaus 2018). Even in later phases of human evolution, such as from 1 million to 250,000 years ago, evidence from skeletal abnormalities is common (Ríos et al. 2019; Ríos et al. 2015; Trinkaus 2018). Moreover, genetics (Castellano et al. 2014) supports the notion of high rates of inbreeding in archaic humans, which would be unlikely to occur where social groups were fluid and connected. Genetic evidence for much greater interactions and mating between groups is limited to the Upper Palaeolithic (starting around 100,000 years ago in Africa and 70,000 years ago in the rest of the world) (Sikora et al. 2017).

It seems unlikely that there was *no* interaction between communities in early humans. Distributions of similar artefacts suggest that something

like 'cultures' existed in archaic humans after around 300,000 years ago, at least (Ruebens 2013). However, similar ways of doing things might not imply community connections on a wider scale – similar behaviours could be maintained though limited mating network interactions, for example. It is certainly possible that movements between communities were limited to those related to mating networks and quite possibly also restricted to females (Lalueza-Fox et al. 2011). Though we tend to assume that early hominins lived lives connected within large social networks, probably based on our own experiences and concepts that they must have been highly 'social' in modern terms, there is no good evidence to support this idea prior to the emergence of our own species after around 300,000 years ago.

Given that the evidence doesn't support the notion of large-scale regionally connected human communities before 300,000 years ago, what were community relationships like? There is a lot that we do not know. It is not clear if what we might call a community (a set of individuals who know each other well) was simply a small group of early humans who foraged together, or made up of several small groups that foraged together or apart at different times. Nonetheless, it is unlikely that group sizes were as large as those of chimpanzees or bonobos, particularly as an ecological niche involving a dependence on meat eating will have significantly constrained population densities. Certainly, for most of our distant evolutionary past, our ancestors seem to have been living in social landscapes in which they were 'thin on the ground' (Churchill 2014), making encounters between different communities rare to begin with. There is no reason to imagine aggressive or violent interactions between different communities. Rather, the motivations and willingness to extend social relationships outside of familiar kin and community members seem to have still been largely lacking until after around 300,000 years ago. We could perhaps imagine rare intercommunity interactions a little like those recorded in bonobos, which can be aggressive, avoidant or sometimes cooperative.

It is only after 300,000 years ago, beginning in Africa, that a novel openness to new relationships, and the capacities and needs to connect to an extended social group, appear to have emerged (Dunbar, Gamble, and Gowlett 2014). From bounded groups with constrained mobility and limited contacts between each other we see the emergence of fluid connections across large social landscapes. In these new social contexts, supportive alliances provided a social buffer for resource shortfalls and people maintained connections with a wide number of allies (Coward and Gamble 2008; d'Errico and Stringer 2011; Foley and Gamble 2009; Spikins et al. 2021). Raw materials and finished artefacts that might previously have only come within a predicted home range were now drawn from well outside this range, sometimes even over thousands of kilometres, suggesting both higher levels of mobility and a degree of intergroup exchange (Féblot-Augustins 2009; Layton, O'Hara, and Bilsborough 2012; Marwick 2003).

The explanation for this transformation in intergroup connectivity remains enigmatic. Explanations have largely focused on changes in social intelligence and capacities to remember an extended set of group members (Dunbar, Gamble, and Gowlett 2014; Gamble 2008; Gamble, Gowlett, and Dunbar 2011), or the ways in which cultural objects might be able to symbolise identities (Coward 2015; Gamble 1998). However, changes in emotional dispositions towards unfamiliar individuals may have been playing an important role in these changes. Changes in our biology may also have played a role in changing how we *were able to feel* about outsiders.

Here we explore the role of our physiological reactions in our reactions to unfamiliar individuals, and the ways in which these reactions may have changed throughout our evolutionary past.

The evolutionary background to human physiological reactions to unfamiliar people

When we discuss our physiological and emotional reactions to unfamiliar people, it is usually around the negative elements of other biases against people who look different from ourselves.

It is clear that we have evolved emotional reactions to people who are different, which are, at best, unhelpful and, at worst, dangerous. When encountering strangers, it is sadly all too common to make immediate assumptions about people. We may judge people by a visible physical disability or be less trusting of people of different skin colour to ourselves, for example. We even react with greater empathy when viewing someone in pain who has the same skin tone as ourselves (Sapolsky 2017). Our immediate intuitive emotional reactions can be at odds with our principles.

These reactions are certainly unwelcome. However, in an evolutionary context, they are perhaps not entirely surprising. As we have seen, in most animals, individuals who are not close relatives or who do not belong to the same social group are usually best avoided. It is not unusual for typical responses to unfamiliar individuals to be either fear or aggression. Though we discussed the highly collaborative, and even tender, nature of wolves within their group in Chapter 1, fearful aggression to outsiders is typical (see Figure 4.2). In a moment, they can swap from carer to killer (de Bruin, Ganswindt, and Roux 2016). Even in multilevel societies of animals that live in close proximity, of which baboons are perhaps the best example, there will be close-knit subgroups that do their best to have little to do with the larger population other than to simply put up with their presence (Städele



Figure 4.2: A wolf showing fearful aggression. Denali National Park and Preserve, CC BY 2.0, via Wikimedia Commons: https://commons.wikimedia .org/wiki/File:Wolf_Snarl_(5300989527).jpg.

et al. 2015). In animals that live in hierarchically organised kin groups that separate and rejoin, genuine intergroup collaboration between non-kin is rare, and there are no emotional bonds with non-relatives in neighbouring groups. This makes clear sense as neighbouring groups are most likely to be competitors, presenting a threat to one's own resources or even the possibility of violent aggression.

More complex perceptual biases against 'out-groups' also exist in primates. Out-group bias, a tendency to view members of other groups as a whole as lesser or even dangerous, has been recorded in monkeys, for example. As with humans, their preconceived biases towards members of out-groups make it harder for them to associate out-groups with positive things or ingroups with negative ones. Rhesus macagues shown pairings of members of their own or a neighbouring group and images of fruit (which they like) or spiders (which they do not like) stared longest at the 'discordant' pairing of their own group members with spiders, or neighbouring group members and fruit. This implies that their own group members were associated more with nice things (fruit) and other group members with nasty things (spiders) (Mahajan et al. 2011; Sapolsky 2017: 389). Abilities to identify with one social group in contrast with another seem to predate the split between Pan and Homo lineages and so are likely to have existed in our distant hominin ancestor (Moffett 2013). Moreover, chimpanzee 'pant hoots' show a distinctive group identity (Crockford et al. 2004) and vocalisation of early hominins are likely to have been similar. In the far-distant past, there was good reason to be suspicious of 'outsiders' and, despite our modern friendliness, this suspicion can leave its mark, with people typically using top-down cognitive appraisal (discussed in Chapter 1) to counteract effects of visible differences (Sapolsky 2017). Given this evolutionary context, the occasional sharing across community boundaries seen in bonobos seems even more remarkable.

Overcoming these reactions, and being able to effectively collaborate with other communities in a sustained way that goes beyond the occasional tolerance seen in bonobos, will have been a major challenge for human societies. The formation of new collaborative social alliances will have depended, firstly, on individuals being friendly enough to enable encounters, rather than being fearful or aggressive, and, secondly, on their being open to treating less-familiar individuals a lot like family members, even though their habits, behaviour or ideas may have seemed foreign (Wiessner 2002: 22). Whilst we typically explain changes in the archaeological record involving new patterns of mobility, new alliances and greater cultural connectivity after 300,000 years ago in terms of changes in cognitive capacities or cultural change, changes in emotional motivations may be far more significant than we have imagined (Spikins et al. 2021).

What might have happened, and why?

To address these questions, we need to build up a better understanding of how our neurobiology affects how we relate to other people, and how evolutionary pressures can create long-term changes in hormonal and emotional reactions.

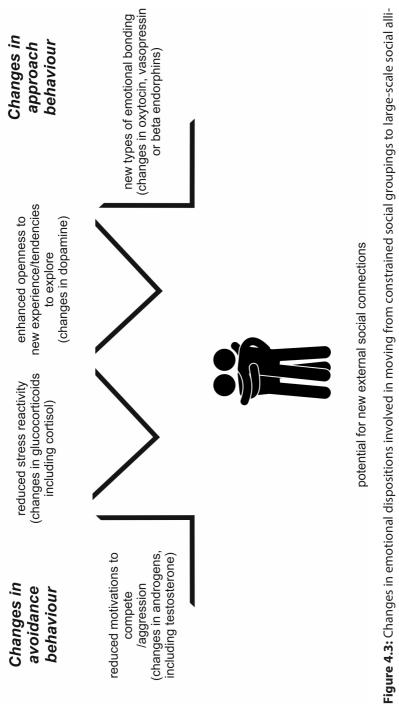
Neurobiology, emotional responses and social behaviour

We might feel that our physiological responses are rather too basic, or biological, to have played an important role in something as complex as changes in human social relationships. However, whilst our physiological reactions in social situations might not determine what we do, they can have a significant influence. Brain, chemical and hormonal systems which moderate *avoidance* (such as fear) can prompt us to keep away from certain people, whilst others that moderate our *approach* behaviour (such as caring responses) make us want to be closer, for example.

Social behaviour in mammals in general is mediated through hormonal and, in turn, physiological responses to particular social situations. As a result, one of the main ways in which social behaviour changes between species is through genetic changes influencing hormone pathways – that is, how the neurobiology of our brains influences us physiologically in any particular social situation or our 'gut feelings' (Narvaez 2014; Narvaez et al. 2013; Zink and Meyer-Lindenberg 2012). Certain social situations may make us anxious or afraid, others make us excited, and yet others make us feel calm, connected and secure. Changes over time in the selective advantages and disadvantages of different social behaviours, including behaviours towards individuals who are rarely seen or unfamiliar, are strongly influenced by 'gut feelings' under the control of hormonal responses. Of course, how we behave is about far more than simple biological responses. As discussed in Chapter 1, our perceptions of a social situation influence our hormonal responses and, in turn, our physiological reactions, after which we also have a top-down control over what we think and how we behave. However, how *we feel* can have significant effects on our behaviour towards other people.

Discussions of physiological and hormonal changes in human evolution have been limited, with attention particularly focused on changes in androgens (such as testosterone) and potential effects on reactive aggression (Wrangham 2014; Wrangham 2018). Reduced aggression doubtless played an important role in allowing humans to form external social alliances and intergroup collaboration. However, changes in other key emotional dispositions affecting how we interact socially seem likely to have also played an important role. Rather than any one single response to non-kin or unfamiliar individuals, a capacity and motivation to forge distant social alliances seems likely to have been built on several subtle but important changes in some of the hormonal responses that influence social behaviour (Figure 4.3). Genetic evidence suggests that particular hormones that play an important role in affecting capacities for tolerance include those associated with stress reactivity, such as cortisol, those associated with changes in motivations towards aggression or competition, such as androgens, those associated with reward-seeking behaviour, such as dopamine, and those associated with social bonding, such as oxytocin, vasopressin and beta endorphins (Hare 2017; Theofanopoulou, Andirko, and Boeckx 2018; Theofanopoulou et al. 2017). Each of these hormonal changes appears to have had an important role to play in setting the emotional scene that enabled humans to develop large-scale collaborative social alliances.

The relationship between genes, hormones and emotional responses, and how these evolve, is a fast-moving area and the influence of hormones on physiology and emotional reactions is complex. In some cases, we see similar behavioural changes in different species from either an increase or a decrease in the same hormone in the bloodstream, for example (de Bruin, Ganswindt, and Roux 2016; Trumble, Jaeggi, and Gurven 2015). This is because responses to hormones are mediated by not only levels in



the bloodstream but also receptiveness to different hormones, and how hormones react together. This means that we can at best only really talk about changes in the pathways of particular hormone systems. Moreover, similar behavioural patterns or changes can take place through differing hormonal changes. Monogamy in different species of lemur is controlled by subtly different hormones, and these are different again from those controlling monogamy in prairie voles, for example (Grebe et al. 2021). Nonetheless, there are some simplifications that can at least help us to understand how evolved hormonal responses may have influenced human emotions and behaviours in the past.

What is clear is that subtle changes in emotional reactions, which can often occur quickly on evolutionary scales, can have far-reaching consequences on both avoidance behaviours and approach behaviours.

The physiology of changes in avoidance behaviour – how changes in hormones might make us less competitive or fearful

Often our emotional responses to particular situations tend to push us away from other people. It goes without saying that we usually avoid people or social situations if they make us feel aggressive or fearful. In the former case, behaviour may be influenced by hormones that control competition and aggression, such as androgens, and, in the latter case, by hormones that influence stress reactivity, such as cortisol.

Competition and aggression – the role of androgens

Readily aggressive reactions might deter any would-be ally we might encounter. However, there is no doubt that they solved particular adaptive problems in the evolutionary past – defending resources or our families, for example. It is no surprise that particular hormones, including androgens such as testosterone, exist to play an important role in influencing our gut feelings towards competition or aggression.

We know that variations in testosterone influence human social behaviour, so it only makes sense to conclude that changes in testosterone pathways over time would also change social behaviours on a larger scale. Tendencies in humans to collaborate or compete with strangers in economic games show a relationship with individual variations in testosterone levels, for example. Those who tend to be most collaborative tend to have lower levels of testosterone than those who are more likely to adopt a selfish strategy (Eisenegger et al. 2017; Mehta et al. 2017). This is important, as long-term collaborations tend to depend on individuals being prepared to be generous rather than immediately selfish. Those with typically tolerant and collaborative personalities are also associated with lower levels of testosterone than individuals who display traits of narcissism such as extreme selfishness and self-centredness (Pfattheicher 2016). Moreover, in an evolutionary context, reduced levels of testosterone are associated with increased levels of paternal care in species such as social carnivores (de Bruin, Ganswindt, and Roux 2016). We might reasonably expect selection pressures on testosterone to have been significant in changes in the balance of competition or collaboration in human evolution.

Androgens such as testosterone are particularly interesting within an evolutionary context as they have an influence on physical characteristics which is potentially identifiable in past skeletal material. Androgen hormones control the development of male reproductive tissues, and bone and body mass. 'Extra' muscle and body size are costly but, where male competition for mates is highest, these extra energetic costs beyond that which would be optimal otherwise are worth paying to increase reproductive success (Muller 2017). Thus, 'sexual dimorphism', the difference in body size between males and females, gives us important clues as to the level of male competition driving pressures to be aggressive to other males within and between groups. Sexual dimorphism shows a relationship with male aggression in non-human apes. Gorillas, for example, live in groups comprising a single male and several females. Male gorillas show some of the most extreme reactions to potentially competing males, reacting aggressively to males within their group as they reach adolescence and to any adult males that might approach near to their group. They are also amongst the most highly sexually dimorphic of primates, with male gorillas larger than females by a factor of 1.6–1.7 (Plavcan and van Schaik 1997). It pays off for males to invest in the costly extra efforts of body size, well beyond that which might relate directly to resource availability, as extra power may make a big difference in reproductive success. Male gibbons, in contrast, live in largely monogamous pair bonds, which means they compete far less with each other, and thus male and female gibbons are of a similar size.

Sexual dimorphism in ancestral humans gives us some insights into how human male aggression may have changed through time. On the basis of fossil evidence, australopithecines show some level of sexual dimorphism, perhaps not entirely dissimilar to chimpanzees, whilst sexual dimorphism appears to reduce in early Homo, including the small-bodied Homo naledi (Garvin et al. 2017). However, making interpretations of fragmentary fossils is plaqued with difficulties, not just because only parts of the body are represented and it is rare to be able to identify males and females separately but also because different specimens tend to be compared across a large geographical area where environment may be influencing size (Plavcan 2012; Plavcan et al. 2005). Most notably, it remains unclear where one 'species' ends and another begins in both time and space, making it easy to interpret a high degree of dimorphism between individuals that are actually of different species. It would be unwise to be overly specific about estimates. Nonetheless, assuming our nearest relatives, chimpanzees, with a sexual dimorphism ratio of around 1:1.3, are broadly similar to ancestral apes, it does seem that sexual dimorphism reduces through the hominin lineage. Modern human males are slightly larger than females on average, by a factor of around 1.1–1.2, making them more similar in size than estimates for earlier species (Michael Plavcan 2012). In the broadest terms, it seems that male-male competition has reduced.

Other evidence for androgen levels in an evolutionary context comes from 2D:4D digit ratios – the difference in size between our second and fourth fingers. 2D:4D digit ratios in modern contexts show a relationship with foetal testosterone levels (Pearce et al. 2018). The ratios in both early humans and Neanderthals are higher than those of modern humans, which may suggest a reduction in testosterone in more recent phases of human evolution (Nelson and Shultz 2010; Nelson et al. 2011). Moreover, changes in testosterone are also implicated in research into key genes that changed with the origins of modern humans (Theofanopoulou et al. 2017).

Differences in rates of aggressive conflicts and in testosterone pathways between closely related primate species also provide important insights into the potential role of testosterone in intergroup relationships.

Chimpanzees are renowned for their tendencies to get into aggressive conflict with other groups, in contrast to more common patterns of avoidance in primates as a whole. Testosterone levels rise from infancy onwards, and control the large body size of male chimpanzees compared to females. Testosterone also has an effect on an individual level, with individual differences in testosterone levels associated with the rate of aggressive attacks on others (Anestis 2006). Moreover, on a group level, chimpanzees experience peaks in testosterone in territorial boundary patrols, which then play a role in their aggressive attacks (Sobolewski, Brown, and Mitani 2012). Chimpanzee males at Kibale patrol the limits of their territories, for example, forming coalitions to defend the boundaries of their territories and attacking when they outnumber their opponents, with attacks on individuals from neighbouring territories sometimes being fatal (Watts et al. 2006; Wilson et al. 2014). The most famous and much debated example of chimpanzee violence even led to an entire chimpanzee group at Gombe being apparently systematically attacked by a neighbouring group of which they had previously been a part (Goodall 1986). Aggressors only attack when they outnumber their opponents, so face little risk to themselves and will tend to benefit in terms of increased access to resources (Mitani, Watts, and Amsler 2010; Wilson, Wallauer, and Pusey 2004; Wilson et al. 2014). This territorial aggression commonly leads to territorial advantages, explaining why intragroup aggression may have been advantageous in the past (Crofoot and Wrangham 2010).

It is tempting to draw a link between chimpanzee aggression, testosterone and human violence (Wrangham and Peterson 1996). Testosterone also influences human aggression, after all. Competitors in team games also show a surge of testosterone, even when competitions are not physical, and particularly amongst the winners (Trumble, Jaeggi, and Gurven 2015), suggesting similar positive feelings of solidarity in opposition to the 'enemy'. We probably sometimes feel a similar rush of excitement, and antipathy towards 'them' when watching or playing team games, as do chimpanzees on border patrol. The mechanisms of territorial aggression amongst chimpanzees have even been compared to particular cases of human intergroup aggression, such as that of violent youth gangs, for example (Wrangham and Wilson 2006). It has been suggested that cases of violent 'raiding' in hunter-gatherers reflect the same kinds of adaptive advantages to such behaviours, such as taking over the resources of another group, as those observed in non-human primates (Pandit et al. 2016).

The apparent similarities may be superficial, however. Cases of human feuding tend to be skewed towards adolescent and young adult males, who are much more impulsive than adults, given that emotional regulation abilities are not fully mature until their mid-twenties (Sapolsky 2017). Moreover, it is clear that hunter-gatherer raiding is motivated by complex beliefs, loyalties and commitments (Boehm 2000; Boehm 2011). Perhaps even more significantly, hunter-gatherer raiding is set within a context in which there is also collaboration between groups (Boesch et al. 2008). Rates of intergroup violence in modern hunter-gatherers tend to be low (Fry and Söderberg 2013), and substantially lower than in chimpanzees (Wrangham, Wilson, and Muller 2006). Moreover, lethal intergroup aggression is relatively rare in hunter-gatherers and only seen in certain contexts (Lee 2014), and organised conflict appears to be restricted to late in an evolutionary context (Kissel and Kim 2018). Our top-down cognitive control usually makes it easier to rationalise whatever emotions we may feel, and to choose how to act.

The effects of testosterone on social behaviour are far more complex than they might immediately appear. Testosterone can promote parochial altruism and generosity on behalf of one's own group, whilst also promoting out-group aggression, for example (Diekhof, Wittmer, and Reimers 2014). It is probably best thought of not as a hormone controlling aggression but as one influencing motivations to compete, which may play out in complex ways (Sapolsky 2012). Social norms play an important role in mediating how testosterone affects aggression in chimpanzees as well as humans, for example. Within different chimpanzee groups, there are notable differences in attitudes to other groups, particularly being influenced by the role of females. There are lower rates of fatal intergroup attacks and far fewer records of infants being attacked at Taï forest than at Kibale or Gombe, for example. This seems to be because female chimpanzees at Taï forest are more likely to be involved in intergroup encounters, which changes the dynamic of intergroup aggression. Furthermore, Taï forest chimpanzees tend to spring to the defence of an individual being attacked or taken prisoner, even at their own risk (Boesch et al. 2008). Males might feel equally aggressive but learn that attacks are unlikely to be successful (Fuxjager, Trainor, and Marler 2016).

Perhaps the most remarkable influence of social context is that testosterone has even been linked to increased generosity in humans, where a reputation for generosity is considered a mark of status and thus something worth competing for (Diekhof, Wittmer, and Reimers 2014). Moreover, aggression in adulthood is most clearly affected by early trauma rather than testosterone (Fragkaki, Cima, and Granic 2018), and cultural norms have a far more significant effect on aggression than genetics (Shackelford and Hansen 2015). The structure of social relationships can even influence whether other groups feel like competitors. Unlike in modern industrialised contexts, testosterone levels amongst the Tsimane hunter-gatherers do not rise in group competitions, as patterns of mobility mean that groups are made up of a complex mix of kin and non-kin (Trumble et al. 2012) – there are plenty of close friends and relatives in other groups to moderate any competitive feelings towards them. There are many social norms and rules within modern hunter-gatherers that constrain the potential for violence. The complex and interconnected net of social relationships amongst recent hunter-gatherers, in which each individual maintains a set of close friendships beyond their own kin, almost certainly plays a role in preventing outgroup biases from developing.

Bonobos provide perhaps the most significant insight into how the evolution of differing hormonal pathways *can* nonetheless influence behaviour (discussed in more detail in Chapter 8). Bonobos are just as closely related to humans as chimpanzees are, and share a common ancestor with them that lived around 1.7 million years ago. Despite this close evolutionary relationship, bonobos have androgen responses that are different from those of chimpanzees and contrast quite markedly in their attitudes towards other groups, as well as in their levels of within-group aggression. In contrast to the rising levels of androgens seen in chimpanzees, levels of androgens in bonobos stay at similar levels from infancy to adulthood (Hare, Wobber, and Wrangham 2012; Wobber et al. 2010; Wobber et al. 2013), with implications for levels of both internal and external aggressive conflict.

Differences between androgen responses in chimpanzees and bonobos undoubtedly help explain the capacities for intergroup collaboration in bonobos, as described at the introduction to this chapter. In contrast with common chimpanzees, intergroup encounters at the borders of bonobo groups are far less aggressive. Fruth and Hohmann (2018) estimated that intergroup encounters occur around one to three times a year amongst groups at LuiKotale, DRC, and sometimes involve threat displays, although actual aggression or violence is very rare. However, importantly, neighbouring groups sometimes forage together. Groups come into contact more often when fruit trees at their shared boundaries are ripe, for example, with both groups exploiting the same fruit trees (Sakamaki et al. 2018). Most remarkable of all is the recorded instance of bonobos sharing food at the borders between groups, described in the introduction to this chapter. These individuals were clearly comfortable sharing with those from other communities, something that Fruth and Hohmann commented would be 'unthinkable' in chimpanzees (Fruth and Hohmann 2018: 99). It seems likely that differences in androgen levels between chimpanzees and bonobos had a major influence in the distinctions in intergroup behaviour between the two species. These might help us understand, therefore, how reduced tendencies towards aggression may also have played a part in changes in sociality in recent human evolution (Wrangham 2014; Wrangham 2018).

Whilst aggressive or competitive responses can certainly lead to avoidance, the same is also true of fearful or stressed responses to social situations.

Fear, stress reactivity and cortisol

Although changing androgen levels have received the most attention, in some cases it is reduced stress reactivity, rather than changing motivations towards aggression or competition, that seem to play the biggest role in reduced aggression.

Being fearful or stressed in the presence of someone who is different or unfamiliar, and thus being motivated to avoid them, makes evolutionary sense for most animals. From an evolutionary perspective, there is every reason to be distrustful, if not overtly aggressive, to outsiders. Firstly, and most obviously, individuals of one's own species who are not members of your own living group are generally not kin, and thus most likely, at the very least, to be competitors for scarce resources. Other members of one's own species may even present a threat to survival if likely to become aggressive and attack. Furthermore, they may also compete for mating opportunities. From the perspective of the potential threat that they may present, it is not too surprising that few species share the potential openness to unfamiliar members of other groups displayed by humans. Most animals endeavour to avoid other groups, such as by territorial displays or vocalisations, or resort to aggressive encounters. It makes sense to take efforts to demarcate the limits of where your group lives, such as by vocalisations or threat displays, and minimise interactions with other groups and warn unfamiliar individuals not to approach. Howler monkeys (genus *Alouatta* of the subfamily Alouattinae), for example, demarcate their territory through sound in an attempt to avoid other groups as much as possible.

For most animals, unfamiliar individuals, or even those they have not seen for some time, are a source of fear and stress, stimulating the production of glucocorticoid hormones such as cortisol and what we traditionally refer to as 'flight or fight' responses. A gut feeling to run away is thus a fairly common response to unusual situations or strangers, in most animals, and makes such feelings in people who we see as being 'socially anxious' all the more understandable. It even makes sense to try to avoid some of the individuals within one's own group. In highly social animals that live in dominance hierarchies we see the production of glucocorticoids in response to the stresses of managing relationships with higher ranking individuals, who may be aggressive. It made more evolutionary sense to be stressed and motivated to avoid the danger of conflicts with individuals of higher rank than not to be stressed by their presence. Low-ranking baboons, for example, tend to have such high glucocorticoid levels that being in a constant state of stress affects their immune function (Archie, Altmann, and Alberts 2012). The kind of stresses they feel are not so different from humans today whose social systems make them fearful and whose immune systems can be equally affected (Snyder-Mackler 2020).

Evolutionary reductions in stress reactivity can constrain fearful reactions and so promote approach behaviour. Reduced stress reactivity may be more important in changes in tolerance in domestic dogs than any changes in androgens, for example (Miklosi 2014). Cortisol levels are a key element to tameness in domesticated species, and cortisol levels are three to five times lower in 'tame' domesticated foxes than in wild ones (Trut, Oskina, and Kharlamova 2009), discussed in Chapter 5. Reductions in cortisol are also key to tolerance in humans. Studies show that human aggression has no simple relationship to testosterone but also appears to be mediated by stress reactivity through cortisol (Montoya et al. 2012). Increased tolerance in humans is thus likely to be a much more complex issue than simply reductions in androgens. The type of increased friendliness that promotes close interactions with unfamiliar individuals seems to involve not just reductions in aggression but also reduced fear through reduced stress reactivity.

There are interesting similarities in reduced stress reactivity between humans and domesticated animals, particularly dogs. Humans and dogs are much less stressed by the presence of strangers than is typical for other species, for example. Securely attached infants and dogs will both prefer to interact with a stranger than to stay with their owner/caregiver (Feuerbacher and Wynne 2017). Dogs and people even often prefer social interaction or praise to the immediate basics of survival such as food (Cook et al. 2016). For dogs, this hypersociality helps free-ranging animals to survive by approaching people for food. Street dogs in Moscow, for example, find enough resources to survive by forging relationships with new guardians who them feed them or by begging effectively from passers-by, including on the subway, showing remarkable tolerance for the potential stress of unfamiliar humans (Figure 4.4) (Poyarkov, Vereshchagin, and Bogomolov 2011). For humans, a capacity and motivation to form new external friendships is critical to the formation of large-scale networks of connection (Migliano et al. 2016).

New social relationships can themselves be a means of further reducing a stress response. The presence of allies lowers the levels of stress in lowranking baboons (Silk et al. 2010) and this same process occurs in both dogs and humans (Heinrichs et al. 2003), not only with their own species but through human-dog bonds (Buttner 2016). Human stress responses can even be reduced by the presence of imagined allies, or their proxies in terms of cherished objects, which can act like compensatory attachments to repair these rifts. Dogs and other animals (Kurdek 2008), beliefs in spiritual beings (Lenfesty and Fikes 2017), and even treasured possessions (Bell and Spikins 2018; Keefer, Landau, and Sullivan 2014; Keefer et al. 2012), can act like parents or attachment figures, making us feel more secure (discussed in Chapters 6 and 7).

Making new social allies and friendships is not just about better tolerating the presence of unfamiliar individuals, however. It depends, however, on motivations to seek out new people, experiences and situations. We need to be *drawn to* friends, unfamiliar people or even animals to form new relationships and even new types of relationships. For this reason, we need to also



Figure 4.4: A Moscow free-roaming dog riding the Metro. A remarkable change in stress reactivity allows domesticated dogs to tolerate unfamiliar humans at close quarters. Here a street dog travelling independently on the Moscow subway is surrounded by people. Adam Baker, CC BY 2.0 via Wikimedia Commons: https://en.wikipedia.org/wiki/Street_dogs_in _Moscow#/media/File:Street_Dog_Riding_the_Subway.jpg.

understand why changes in hormones affecting *approach behaviour* may be implicated in recent changes in human evolution.

The physiology of changes in approach behaviour – how changes in hormones might make us more 'friendly'

Goal seeking exploration and novelty – the influence of dopamine

Dopamine has received much attention recently as the hormone potentially involved in addictive behaviours through activating motivation systems. Dopamine, like serotonin, oxytocin, vasopressin and even testosterone, is one of the hormones which provide us with pleasurable feelings that motivate how we behave. It is the neurotransmitter involved in *pleasurably rewarding* our motivations to seek things out and pursue goals, and is produced by the mesolimbic pathway (or 'reward pathway') in the brain, which connects the more ancient midbrain to the forebrain.

In common with other animals, dopamine motivates us to seek out food or sex. However, dopamine release has also been co-opted through human evolution to motivate our behaviours in a wide variety of complex social contexts (Sapolsky 2017). As we have seen in Chapters 1 and 2, dopamine plays a key role in the 'buzz' we get from helping others (Rilling 2011). Dopamine rewards encourage us to collaborate with others or give to charity, as well as to punish cheats or feel good about the downfall of someone we dislike (Takahashi et al. 2009). We even experience dopamine-related pleasure as an aesthetic response, such as to particularly moving music (Salimpoor et al. 2013), or even to cultural objects such as sports cars (Knutson et al. 2007).

Changes in dopamine are also likely to have been key to seeking out new relationships. As outlined in Part 1, changes in emotional responses are likely to have been important in transformations in social relationships occurring after 2 million years ago. There are suggestions that these changes may have included changes in dopamine as a result of an increase in available fats through increased meat eating (DeLouize et al. 2017). Nonetheless, this hormone may have been most significant in more recent periods. Dopamine influences whether novelty and risk are perceived as pleasurable, and so plays a particularly significant role in adolescent novelty seeking and risktaking. Changes in dopamine with sexual maturity play a key role in motivating mobility to maintain mating networks in social animals, for example. As Sapolsky explains, the lowered dopamine levels of subadult male baboons prompt them to seek similar 'thrills' in the novelty of neighbouring groups, as individuals in their own groups seem dull in comparison (Sapolsky 2017). As a whole, adolescents feel less dopamine-based pleasures for small rewards and much greater dopamine-based responses to larger rewards than do adults (Vaidya et al. 2013) - sensible options are less rewarding and, with self-control not yet fully mature, risk-taking and impulsivity become ever more likely (Padmanabhan and Luna 2014; Steinberg 2008).

Dopamine can play an important role in directing different behaviour between males and females. It is changes in dopamine and reward-seeking behaviour that allow individuals to overcome their reluctance to associate with members of other groups in the context of mating. At sub-adulthood, males or females (depending which sex moves, usually only one) experience novelty and risk as pleasurable, largely through changes in dopamine and actively seek out members of other groups. We can see this process in male baboons. As a male baboon matures, their feel-good dopamine reward through novelty reduces, and they begin to seek higher and higher levels of novelty to feel any kind of thrill. When neighbouring groups meet, the males will threaten each other and then the groups will retreat, but the adolescent males may linger far longer, appreciating the novelty of the other group. Slowly, the individual will spend more time with the other group, until eventually they transfer groups (Sapolsky 2017: 162). Changing hormones at adolescence have changed how males *feel* about other groups.

In chimpanzees, it is the females who repeat this same process of being drawn to the novelty and excitement of neighbouring groups. Female chimpanzees typically move when they reach adolescence and sexual maturity.

The tolerance shown to males and females from other groups also varies. Whilst chimpanzee males and infants are typically the focus of aggressive and often fatal encounters, females, particularly those in oestrus, are almost never attacked. Even once they have moved to another group, female chimpanzees may still form relationships with individuals in other groups. Around 10% of infants in the Taï forest result from matings with males who are not members of their own group (Boesch et al. 2008).

Generalisations about the structure of social communities may not necessarily describe how all members behave when we take age and sex into account. Whilst we may imagine a landscape of entirely bounded groups in chimpanzees, and a certain level of fearfulness of potential aggressive encounters, this characterisation holds less clearly for subadult females. Female chimpanzees are far more free to move between groups than males, and it is the movement of females that ensures sustainable mating networks (Boesch et al. 2008). The 'female perspective' on mobility is an important one. The intensity of lethal intergroup aggression, and the extent of support for victims of attacks and for 'prisoners', varies with the role of females in intergroup interactions. Where females are more involved in intergroup interactions, as at the Taï forest, there is substantially less violence (Boesch et al. 2008). The role of females also seems to be key to the lack of intergroup conflict and the potential for intergroup collaboration in bonobos (Furuichi 2011). Female primates are no stranger to defensiveness and even violence when protecting their young (Hrdy 2011). However, a transition to tolerance for out-groups seems far less of a leap from a female perspective than it appears from a male one. Females may stay within their own group most of the time, but at least sometimes venturing to associate with other groups is more appealing than scary.

Dopamine affects modern human males and females in similar ways. Whilst culture and conscious choices play an important influence, modern human adolescents are also disproportionately driven to experience increased drives to risk-taking and novelty by hormonal influences on dopaminergic activity in the brain in ways not dissimilar to other mammals. The same hormones also affect their ability to evaluate risk (Kelley, Schochet, and Landry 2004). Amongst the Baka, for example, adolescent males travel great distances to learn new skills from acknowledged specialists, typically motivated by seeking to impress potential partners. In doing so, they play an important role in transmitting knowledge and forging social networks.

How dopamine changes at adolescence affected mobility in pre-modern humans remains a matter for debate. Evidence for movements of males and females in australopithecines on the basis of strontium isotope analysis shows the smaller individuals having a non-local signature. Given that the smaller individuals are likely to be female, this suggests primarily females making movements out of the local area (Copeland et al. 2011). The genetic relationships between a Neanderthal group buried under a rockfall at El Sidrón in northern Spain also potentially suggests that Neanderthals were patrilocal, as the group consisted of three brothers with unrelated females and their infants (Lalueza-Fox et al. 2011). It is tempting to suggest that, prior to modern humans, with their distinctive pattern of high mobility and movements by both males and females, archaic and earlier humans showed a chimpanzee-like gender-based mobility pattern, though more evidence would be needed to confirm that this was the case. It is nonetheless notable that archaic and earlier humans show high levels of inbreeding (Trinkaus 2018), suggesting that drives to seek out unfamiliar others, even in relation to mating networks, were somewhat constrained. In contrast, the emergence of modern humans is associated with entirely new levels of mobility, and genetic diversity (Apicella et al. 2012; Templeton 2015). Both a greater propensity to explore and a lack of constraint on gender would have had an important influence on levels of interbreeding.

Changes in the effects of dopamine may be one of the mechanisms by which selection pressures created increased tameness/friendliness during the most recent phase of human evolution after around 300,000 years ago (Cagan and Blass 2016; Theofanopoulou et al. 2017). Whilst we might imagine that reduced aggression is key to such processes (through reduced androgens), *friendliness* depends on connection and openness to novel experience. It is, thus, dopamine which encourages approach behaviour, and dopamine receptor D4 gene (DRD4) is associated with gazing towards humans in domestic dogs for example (Hori et al. 2013). Dopamine has also been associated with maternal bonding (Atzil 2017) and abilities to develop social networks (Pearce et al. 2017).

Increases in the presence of particular dopamine variants may even be implicated in human dispersals after 100,000 years ago. One particular dopamine receptor variant, the 7R (seven repeats or the long allele version) form of dopamine DRD4, is particularly interesting. The 7R variant is associated with relative unresponsiveness to dopamine (i.e. greater thrills are needed for the same response) and is associated with a host of behaviours, including extraversion, exploratory behaviour, novelty seeking, promiscuity, less sensitive parenting, impulsivity and susceptibility to ADHD (Bakermans-Kranenburg and van Ijzendoorn 2006; Chen et al. 1999; Garcia et al. 2010). Polymorphisms in DRD4 predate the dispersal of modern humans out of Africa after 60,000 years ago (Chang et al. 1996; Chen et al. 1999; Ding et al. 2002; Kidd, Pakstis, and Yun 2014). Modern populations that undertake long migrations tend to have greater proportions than more sedentary populations of individuals with long alleles of the DRD4 gene, associated with novelty seeking and hyperactivity (Chen et al. 1999). Moreover, populations farthest from the African origin have the highest rates of the 7R variant associated with impulsivity and novelty seeking. The Ticuna, Surul and Karitiana, occupying the Amazon Basin, have a roughly 70% incidence of 7R variant; the Guihiba and Ouechua of northern South America have an incidence of around 55%; and the Maya in Central America have an incidence of around 40%, with lower incidences in more northern populations of the Americas, for example (Ding et al. 2002; Matthews and Butler 2011; Sapolsky 2017). Individuals more prone to novelty seeking may be more likely to find the prospect of new regions alluring, and the familiar as boring, as well as being less prone to stress in novel situations. How they behave will, of course, be influenced by culture, and what is novelty seeking and risk-taking in one society might seem tame in another. Equally, as with many subtle hormonal distinctions, differences bring both advantages and disadvantages. There will be contexts in which it may be beneficial to be more prone to novelty seeking, and in others where it is less so. Risk-taking, and a desire for novelty, might be beneficial overall in yielding rewards in terms of accessing new resources, or might be a disadvantage due to an increased mortality risk.

Genetic variation in DRD4 alleles has other interesting characteristics. It is also one of the best examples of gene-culture interaction, in that the behaviours associated with dopamine-related genes depend on cultural context. Long (2R or 7R) allele variants bring an elevated sensitivity to the experience of parenting. That is, securely attached individuals with 7R variants will be more generous than average, whilst the insecurely attached will be less so, for example (Bakermans-Kranenburg and van lizendoorn 2011). Moreover, individuals with the long allele variants seem to be more sensitive to cultural influences (Tompson et al. 2018). Such individuals tend to be more individualistic in individualistic cultures and more interdependent in collectivistic ones, to such an extent that the differences between the two cultures on these characteristics disappear if individuals with the long allele variant are excluded from analysis (Kitayama et al. 2014). Like many adaptive variations, there is no simple 'better form', as being more sensitive to one's social context is rather a double-edged sword – such sensitivity also brings a vulnerability to insecure or unsupportive environments.

As well as dopamine, as we have seen in Chapter 1, other hormones also play a key role in maintaining strong relationships. Oxytocin, often called the 'cuddle hormone', is the most famous, but vasopressin, beta endorphins and serotonin also play important roles in making our closet relationships feel comforting and rewarding.

Bonding hormones

As we have seen in Chapter 1, bonding hormones play an important role in social bonding, motivating generosity, care for the vulnerable and altruism within close-knit social groups. Selection on neuroendocrine pathways, including oxytocin and serotonin, are associated with differences in social behaviour between chimpanzees and bonobos, for example (Kovalaskas, Rilling, and Lindo 2020). Changes in oxytocin and beta endorphins are likely to have played a role in the expansion of compassion towards a broader set of group members that we saw occurring between 2 and 1.5 million years ago (Feldman 2017; Gordon et al. 2010). Oxytocin, in particular, is involved in social touch, grooming, and behaviours that facilitate strong emotional bonds, motivate generosity and altruism, and reduce stress (Snowdon 2011).

The role of oxytocin in intergroup collaboration is rather more complicated. Given a long evolutionary history as a motivator of nurturance behaviour in mammalian mothers, oxytocin provokes both nurturance of the young and their defence, including defensive aggression (Snowdon 2011; Ziegler and Crockford 2017). Oxytocin thus has a role in promoting defence from outsiders. As we have seen in Chapter 1, oxytocin is known as the 'tend and defend' hormone (Ziegler and Crockford 2017). In this way, oxytocin can thus play a role in increasing intergroup conflict, through promoting emotional commitments, and aggression and conflict where external groups are seen as a threat (De Dreu et al. 2011; Ne'eman et al. 2016). Competitive aggression may be motivated by testosterone; however, oxytocin is implicated in what we might better see as emotional commitments and motivations to defend vulnerable young. Defending justice by punishing cheats has a similar reward system in humans (de Quervain et al. 2004). The influence of oxytocin is further complicated by apparent differences between human males and females, with some evidence that females are more likely to often 'tend and befriend', seeking emotional support from others at times of stress, than necessarily defend from a perceived attack (Taylor et al. 2000).

Differences between individuals in particular oxytocin receptor genes provide interesting insights. Certain gene variants (G allele of a common variant (rs53576)) confer advantages in interpreting social cues, empathising with others and building trust. Individuals with these genes are in many ways more prosocial (Dannlowski et al. 2016). They are better able to read emotions from facial expressions (Dannlowski et al. 2016) and to build stronger and more trusting and supportive relationships as adults than those with the A allele (Chen et al. 2011). However, such potential advantages come at a price. In situations in which there is a lack of parental warmth, individuals with the socially sensitive G allele are more susceptible to depression (McQuaid et al. 2013), and other mental health conditions (Dannlowski et al. 2016), and they suffer more in conditions of social isolation (McQuaid et al. 2015). Differing empathy between individuals mirrors, in some ways, the effects that increasing prosociality and tolerance have had on increasingly social sensitive humans in the later stages of human evolution.

Bonding hormones such as oxytocin may play a key role in the formation of those important few friendships with high levels of trust, in which we know people are there for us when we need them, rather than forming extensive social networks (Pearce et al. 2017). Once avoidance or stress responses, which might trigger us to see unfamiliar individuals as outsiders, are overcome (see above), humans' empathy towards strangers triggers oxytocin release and subsequent generosity (Barraza and Zak 2009). Longitudinal studies following humans from infancy to adulthood describe oxytocin involvement in the transfer of attachment from parents to friends and romantic partners (Feldman et al. 2013). Close friendships are thus a particular form of bond, extending from maternal attachment and romantic attachments (Feldman et al. 2013). Oxytocin increases following contact with friends (Feldman 2017). Changes in oxytocin late in human evolution (Theofanopoulou, Andirko, and Boeckx 2018) may thus relate to new capacities to form close friendships. In the case of domesticated dogs, for example, changes in oxytocin-related bonding have brought them new abilities to form close bonds with their owners (Kis et al. 2014; Kis et al. 2017). Oxytocin and similar bonding hormones also play a role in how networks are maintained, through motivations towards mutual generosity, feelings of gratitude, and desires to maintain contact and improve the wellbeing of distant friends (Algoe and Way 2014; vanOyen Witvliet et al. 2018).

Other related hormone changes are also significant, and attention has also particularly been drawn to changes in serotonin pathways. Serotonin is another hormone influencing our mood and social behaviour that is likely to have been subject to selection pressures in human evolution. It plays a role in influencing attachment styles (Gillath 2008) and propensities to obey or challenge social rules (Gelfand 2011; Mrazeket al. 2013). A particular polymorphism of serotonin influences social sensitivity and, with it, susceptibility to supportive or unsupportive environments within modern populations. Alleles within the 5-HTT linked polymorphic region confer greater plasticity to the effects of childhood mistreatment. One form is associated with greater empathetic perspective-taking in supportive environments but also brings disadvantage in terms of a higher risk of traits such as depression or impulsivity in unsupportive or traumatic childhood environments (Flasbeck et al. 2019). As a result, those of us inheriting a tendency to be more socially sensitive, under the influence of genetic differences influencing the hormone serotonin, are both more severely affected by negative social experiences and more buoyed up by positive ones (Assary et al. 2020). The former have even been dubbed 'orchids' – so empathetic and highly tuned to the emotional and social tone of their environment that they are more deeply affected than others by cruelty, neglect or isolation, particularly in childhood, whilst the latter dubbed 'dandelions' are more resilient and better able to thrive regardless of their environment (Boyce 2016). Orchids do particularly well in supportive social environments, understanding others more fully and forming close social relationships, and particularly benefiting from the confidence and emotional wellbeing that such environments foster. However, they are more likely to do badly where such support is lacking. There seems to be an evolutionary balance between these alternative strategies – one (orchids) that is particularly successful in supportive environments and another (dandelions) more resilient to harsh social context. This polymorphism even influences our propensity to be prone to feeling nostalgic (Luo 2019) and, so, our tendencies to derive comfort from past (rather than present) experiences. Variations in serotonin pathways within populations provide a good example of how increasing social sensitivity is not simply an advantage but also sometimes a disadvantage depending on context.

Other subtle genetic differences within populations that influence hormonal responses have also been identified. One particular arginine-vasopressin allele, EVPR1A (rs 1117 4811), which is found at high frequency in modern humans, is linked to prosocial phenotypes while the ancestral allele is associated with antisocial phenotypes, for example (Theofanopoulou, Andirko, and Boeckx 2018).

As more genetic studies are undertaken, we are likely to have an even better understanding of the influence of these genetic changes on neurochemical responses. However, it is always wise to be somewhat cautious not to overinterpret genetic evidence. On the level of differences within populations we need to be particularly careful. There *are* differences *within* populations that are strongly influenced by inherited genetics, such as autism or dyslexia, that should not be ignored and which challenge us to be better at understanding *different but equal* perceptions of the world (discussed in Chapter 3). However, we should not imagine that people with particular serotonin polymorphisms or particular oxytocin receptor genes or any other genetic difference affecting hormonal mechanisms could or should be identified as different. Such influences are only felt at population level and not at the individual, and are far less significant than culture, background or individual choice in how people behave. To begin to separate people according to these subtle genetic differences would be folly.

Where an understanding of the evolution and function of hormones and their influence on behaviour is useful is around the 'big picture' patterns of changes in human evolution. Understanding the role and function of these key hormones, and how changes may have affected human 'gut feelings' to unfamiliar or non-kin others, gives us some insights into how selection pressures acting on these hormone systems may have played a role in evolutionary transformations in human social behaviour.

Selective pressures on human tolerance

What mechanisms drove changes in human tolerance? It has often been assumed that changes seen in those human neuroendocrine responses that affect approach–avoidance behaviours must be a result of social selection pressures. These have variously been argued to derive from selection for cooperative and non-aggressive mates or allies (Hare 2017), or even active social control of aggressive males and reactive aggression (Wrangham 2018; Wrangham 2019a; Wrangham 2019b). The more important it was to demonstrate one's collaborative motivations, the less popular more aggressive individuals might be, with group level controls perhaps exerting a strong influence moderating bullying, dominating or aggressive behaviour (Boehm 2012; Boehm 2015). There are also other potential mechanisms. As explained in Chapter 3, collaborative morality also places selective pressures on group-focused motivations and behaviours, in turn promoting more tolerant and inclusive traits.

Social influences on tolerance inevitably played some role in human evolutionary changes. However, there are other explanations. Amongst nonhuman apes and other primates, the ecological context plays a key role in determining those situations in which friendly encounters between different groups are advantageous rather than disadvantageous. Bonobos, for example, are more friendly at the boundaries between communities where there are abundant resources and opportunities to learn about how to exploit unfamiliar environments (Lucchesi et al. 2020). Bonobos have similar characteristics of physiological changes in approach behaviours as do humans and, in their case, the sharing of food boundaries rather than aggressive confrontation is an advantage (as we have seen at the start of this chapter). As human societies became more dependent on a wide variety of resources, not only food and water but also flint, raw materials for tools and other resources used for even medicines, competition over resources may have become more disadvantageous (Pisor and Surbeck 2019). Moreover, increasingly challenging environments, caused by increasing aridification, alongside increasingly unpredictable resources, may have placed greater pressures on collaboration in certain regions of Africa after around 300,000 years ago at the emergence of our species (Spikins et al. 2021). Whilst much debated, the question of the relative roles of internal social selection pressures and external ecological influences remains unresolved.

It remains an open question whether internal social selection processes, which may have taken many different forms, ecological pressures acting on particularly human resource requirements, or indeed a combination of many factors, pushed certain hominins towards increasing friendliness, whilst other species may have taken a different pathway (as discussed in Chapters 8 and 9).

Conclusions

We would be wrong to see the suspicion of unfamiliar individuals, which is so typical of most 'wild' animals, as equally natural to humans. Life in highly collaborative societies, discussed in Part 1, is likely to have set in place pressures for humans to simply be less aggressive than their distant ancestors. However, the changes in emotional dispositions that paved the way for the formation of recognisably human tolerance to unfamiliar individuals seem to have occurred relatively late in our evolutionary history. These changes were probably more complex than simply related to reduced aggression, and seem to have involved different hormonal pathways influencing aggression, fear, excitement and anticipation and bonding. Though internal social processes may have played a part in these transformations, ecological factors may also have had an important role.

Changes in genetics and anatomy in the recent evolutionary past, after 300,000 years ago, argue that being more tolerant was increasingly important during this period. Changes in neuroendocrine pathways are likely to have played a key role in shaping both changes in approach and avoidance behaviours. Such changes bring both advantages and disadvantages, however. Whilst tolerance brought with it capacities to approach unfamiliar individuals and things, increased openness to new experiences, and increased social sensitivity, it also brought emotional vulnerabilities (discussed in Chapter 5).

Key points

- Most animals tend to avoid unfamiliar individuals belonging to other kin groups, or are even aggressive towards them.
- Neuroendocrine responses influence systems of hormones that govern avoidance or approach behaviours, such as through feelings of safety and security, feelings of threat or desires to explore.
- Evolved physiological changes, such as reduced stress responses towards unfamiliar individuals, can be advantageous in situations where intergroup collaboration may be an advantage.
- Evolutionary changes affecting reductions in avoidance behaviours (such as through changes in androgens or stress reactivity) and enhancements of approach behaviours (such as changes in dopamine or bonding hormones) are implicated in changes in tolerance in recent human evolution.
- An increasing external tolerance or approachability in human responses towards unfamiliar individuals brings both advantages and disadvantages, including not only the possibilities of formation of large-scale social networks but also social sensitivities and emotional vulnerabilities.

References

- Algoe, Sara B., and Baldwin M. Way. 2014. 'Evidence for a Role of the Oxytocin System, Indexed by Genetic Variation in CD38, in the Social Bonding Effects of Expressed Gratitude'. Social Cognitive and Affective Neuroscience 9 (12): 1855–61.
- Anestis, Stephanie F. 2006. 'Testosterone in Juvenile and Adolescent Male Chimpanzees (Pan Troglodytes): Effects of Dominance Rank, Aggression, and Behavioral Style.' *American Journal of Physical Anthropology* 130 (4): 536–45.
- Apicella, Coren L., Frank W. Marlowe, James H. Fowler, and Nicholas A. Christakis. 2012. 'Social Networks and Cooperation in Hunter-Gatherers.' *Nature* 481 (7382): 497–501.
- Archie, Elizabeth A., Jeanne Altmann, and Susan C. Alberts. 2012. 'Social Status Predicts Wound Healing in Wild Baboons'. Proceedings of the National Academy of Sciences of the United States of America 109 (23): 9017–22.
- Assary, Elham, Helena M. S. Zavos, Eva Krapohl, Robert Keers, and Michael Pluess. 2020. 'Genetic Architecture of Environmental Sensitivity Reflects Multiple Heritable Components: A Twin Study with Adolescents.' *Molecular Psychiatry* June. DOI: https://doi.org/10.1038/s41380-020-0783-8.
- Atzil, Shir, Alexandra Touroutoglou, Tali Rudy, Stephanie Salcedo, Ruth Feldman, Jacob M. Hooker, Bradford C. Dickerson, Ciprian Catana, and Lisa Feldman Barrett. 2017. 'Dopamine in the Medial Amygdala Network Mediates Human Bonding.' Proceedings of the National Academy of Sciences of the United States of America 114 (9): 2361–66.
- Bakermans-Kranenburg, Marian J., and Marinus H. van Ijzendoorn. 2006. 'Gene-Environment Interaction of the Dopamine D4 Receptor (DRD4) and Observed Maternal Insensitivity Predicting Externalizing Behavior in Preschoolers'. *Developmental Psychobiology* 48 (5): 406–9.
- Bakermans-Kranenburg, Marian J., and Marinus H. van Ijzendoorn. 2011. 'Differential Susceptibility to Rearing Environment Depending on Dopamine-Related Genes: New Evidence and a Meta-Analysis.' *Development* and Psychopathology 23 (1): 39–52.
- Barraza, Jorge A., and Paul J. Zak. 2009. 'Empathy toward Strangers Triggers Oxytocin Release and Subsequent Generosity.' *Annals of the New York Academy of Sciences* 1167 (June): 182–89.

- Belfer-Cohen, Anna, and Erella Hovers. 2020. 'Prehistoric Perspectives on "Others" and "Strangers". *Frontiers in Psychology* 10: 3063.
- Bell, Taryn, and Penny Spikins. 2018. 'The Object of My Affection: Attachment Security and Material Culture'. *Time and Mind* 11 (1): 23–39.
- Boehm, Christopher. 2000. 'Conflict and the Evolution of Social Control'. Journal of Consciousness Studies 7 (1–2): 79–101.
- Boehm, Christopher. 2011. 'Retaliatory Violence In Human Prehistory.' *The British Journal of Criminology* 51 (3): 518–34.
- Boehm, Christopher. 2012. *Moral Origins: The Evolution of Virtue, Altruism, and Shame*. New York: Basic Books.
- Boehm, Christopher. 2015. 'The Evolution of Social Control'. In: Alexandra Maryanski, Richard Machalek, and Jonathan H. Turner (eds.) *Handbook on Evolution and Society: Toward an Evolutionary Social Science*. Routledge: 424–40.
- Boesch, Christophe, Catherine Crockford, Ilka Herbinger, Roman Wittig, Yasmin Moebius, and Emmanuelle Normand. 2008. 'Intergroup Conflicts among Chimpanzees in Taï National Park: Lethal Violence and the Female Perspective.' *American Journal of Primatology* 70 (6): 519–32.
- Boyce, W. Thomas. 2016. 'Differential Susceptibility of the Developing Brain to Contextual Adversity and Stress'. *Neuropsychopharmacology* 41 (1): 142–62.
- Buttner, Alicia Phillips. 2016. 'Neurobiological Underpinnings of Dogs' Human-Like Social Competence: How Interactions between Stress Response Systems and Oxytocin Mediate Dogs' Social Skills.' *Neuroscience and Biobehavioral Reviews* 71 (December): 198–214.
- Cagan, Alex, and Torsten Blass. 2016. 'Identification of Genomic Variants Putatively Targeted by Selection during Dog Domestication.' *BMC Evolutionary Biology* 16 (1): 10.
- Castellano, Sergi, Genís Parra, Federico A. Sánchez-Quinto, Fernando Racimo, Martin Kuhlwilm, Martin Kircher, Susanna Sawyer, et al. 2014. 'Patterns of Coding Variation in the Complete Exomes of Three Neandertals.' *Proceedings of the National Academy of Sciences of the United States of America* 111 (18): 6666–71.
- Chang, F. M., J. R. Kidd, K. J. Livak, A. J. Pakstis, and K. K. Kidd. 1996. 'The World-Wide Distribution of Allele Frequencies at the Human Dopamine D4 Receptor Locus.' *Human Genetics* 98 (1): 91–101.
- Chen, Chuansheng, Michael Burton, Ellen Greenberger, and Julia Dmitrieva. 1999. 'Population Migration and the Variation of Dopamine D4 Receptor

(DRD4) Allele Frequencies around the Globe'. Evolution and Human Behavior: Official Journal of the Human Behavior and Evolution Society 20 (5): 309–24.

- Chen, Frances S., Robert Kumsta, Bernadette von Dawans, Mikhail Monakhov, Richard P. Ebstein, and Markus Heinrichs. 2011. 'Common Oxytocin Receptor Gene (OXTR) Polymorphism and Social Support Interact to Reduce Stress in Humans.' *Proceedings of the National Academy of Sciences of the United States of America* 108 (50): 19937–42.
- Churchill, Steven E. 2014. *Thin on the Ground: Neandertal Biology, Archeology and Ecology*. John Wiley & Sons.
- Cook, Peter F., Ashley Prichard, Mark Spivak, and Gregory S. Berns. 2016. 'Awake Canine fMRI Predicts Dogs' Preference for Praise vs Food.' *Social Cognitive and Affective Neuroscience* 11 (12): 1853–62.
- Copeland, Sandi R., Matt Sponheimer, Darryl J. de Ruiter, Julia A. Lee-Thorp, Daryl Codron, Petrus J. le Roux, Vaughan Grimes, and Michael P. Richards. 2011. 'Strontium Isotope Evidence for Landscape Use by Early Hominins.' *Nature* 474 (7349): 76–78.
- Coward, Fiona. 2015. 'Scaling up: Material Culture as Scaffold for the Social Brain.' *Quaternary International: The Journal of the International Union for Quaternary Research* 405: 78–90. DOI: https://doi.org/10.1016/j.quaint .2015.09.064.
- Coward, Fiona, and Clive Gamble. 2008. 'Big Brains, Small Worlds: Material Culture and the Evolution of the Mind'. *Philosophical Transactions of the Royal Society of London. Series B, Biological Sciences* 363 (1499): 1969–79.
- Crockford, Catherine, Ilka Herbinger, Linda Vigilant, and Christophe Boesch. 2004. 'Wild Chimpanzees Produce Group-Specific Calls: A Case for Vocal Learning?' *Ethology: Formerly Zeitschrift Fur Tierpsychologie* 110 (3): 221–43.
- Crofoot, Margaret C., and Richard W. Wrangham. 2010. 'Intergroup Aggression in Primates and Humans: The Case for a Unified Theory.' In: Peter M. Kappeler and Joan B. Silk (eds.) *Mind the Gap*: 171–95. Springer.
- Dannlowski, Udo, Harald Kugel, Dominik Grotegerd, Ronny Redlich, Nils Opel, Katharina Dohm, Dario Zaremba, et al. 2016. 'Disadvantage of Social Sensitivity: Interaction of Oxytocin Receptor Genotype and Child Maltreatment on Brain Structure'. *Biological Psychiatry* 80 (5): 398–405.
- de Bruin, Ruan, Andre Ganswindt, and Aliza le Roux. 2016. 'From Killer to Carer: Steroid Hormones and Paternal Behaviour'. *African Zoology* 51 (4): 173–82.

- De Dreu, Carsten K. W., Lindred L. Greer, Gerben A. Van Kleef, Shaul Shalvi, and Michel J. J. Handgraaf. 2011. 'Oxytocin Promotes Human Ethnocentrism'. *Proceedings of the National Academy of Sciences of the United States of America* 108 (4): 1262–66.
- DeLouize, Alicia M., Frederick L. Coolidge, and Thomas Wynn. 2017. 'Dopaminergic Systems Expansion and the Advent of Homo Erectus.' *Quaternary International: The Journal of the International Union for Quaternary Research* 427 (January): 245–52.
- de Quervain, Dominique J-F, Urs Fischbacher, Valerie Treyer, Melanie Schellhammer, Ulrich Schnyder, Alfred Buck, and Ernst Fehr. 2004. 'The Neural Basis of Altruistic Punishment'. *Science* 305 (5688): 1254–58.
- d'Errico, Francesco, and Chris B. Stringer. 2011. 'Evolution, Revolution or Saltation Scenario for the Emergence of Modern Cultures?' *Philosophical Transactions of the Royal Society of London. Series B, Biological Sciences* 366 (1567): 1060–69.
- Diekhof, Esther Kristina, Susanne Wittmer, and Luise Reimers. 2014. 'Does Competition Really Bring Out the Worst? Testosterone, Social Distance and Inter-Male Competition Shape Parochial Altruism in Human Males.' *PLoS One* 9 (7): e98977.
- Ding, Yuan-Chun, Han-Chang Chi, Deborah L. Grady, Atsuyuki Morishima, Judith R. Kidd, Kenneth K. Kidd, Pamela Flodman, et al. 2002. 'Evidence of Positive Selection Acting at the Human Dopamine Receptor D4 Gene Locus.' Proceedings of the National Academy of Sciences of the United States of America 99 (1): 309–14.
- Dingwall, Heather L., Kevin G. Hatala, Roshna E. Wunderlich, and Brian G. Richmond. 2013. 'Hominin Stature, Body Mass, and Walking Speed Estimates Based on 1.5 Million-Year-Old Fossil Footprints at Ileret, Kenya.' *Journal of Human Evolution* 64 (6): 556–68.
- Domínguez-Rodrigo, Manuel, and Lucía Cobo-Sánchez. 2017. 'A Spatial Analysis of Stone Tools and Fossil Bones at FLK Zinj 22 and PTK I (Bed I, Olduvai Gorge, Tanzania) and Its Bearing on the Social Organization of Early Humans.' *Palaeogeography, Palaeoclimatology, Palaeoecology* 488 (December): 21–34.
- Dunbar, Robin, Clive Gamble, and John Gowlett. 2014. *Thinking Big: How the Evolution of Social Life Shaped the Human Mind*. Thames & Hudson.
- Eisenegger, Christoph, Robert Kumsta, Michael Naef, Jörg Gromoll, and Markus Heinrichs. 2017. 'Testosterone and Androgen Receptor Gene

Polymorphism Are Associated with Confidence and Competitiveness in Men.' *Hormones and Behavior* 92 (June): 93–102.

- Féblot-Augustins, Jehanne. 2009. 'Revisiting European Upper Paleolithic Raw Material Transfers: The Demise of the Cultural Ecological Paradigm?' In: *Lithic Materials and Paleolithic Societies*: 25–46. Wiley-Blackwell.
- Feldman, Ruth. 2017. 'The Neurobiology of Human Attachments.' *Trends in Cognitive Sciences* 21 (2): 80–99.
- Feldman, Ruth, Ilanit Gordon, Moran Influs, Tamar Gutbir, and Richard P. Ebstein. 2013. 'Parental Oxytocin and Early Caregiving Jointly Shape Children's Oxytocin Response and Social Reciprocity.' Neuropsychopharmacology: Official Publication of the American College of Neuropsychopharmacology 38 (7): 1154–62.
- Feuerbacher, Erica N., and Clive D. L. Wynne. 2017. 'Dogs Don't Always Prefer Their Owners and Can Quickly Form Strong Preferences for Certain Strangers over Others.' *Journal of the Experimental Analysis of Behavior* 108 (3): 305–17.
- Flasbeck, Vera, Dirk Moser, Johanna Pakusch, Robert Kumsta, and Martin Brüne. 2019. 'The Association between Childhood Maltreatment and Empathic Perspective Taking Is Moderated by the 5-HTT Linked Polymorphic Region: Another Example of "Differential Susceptibility". *PLoS One* 14 (12): e0226737.
- Foley, Robert, and Clive Gamble. 2009. 'The Ecology of Social Transitions in Human Evolution.' *Philosophical Transactions of the Royal Society of London. Series B, Biological Sciences* 364 (1533): 3267–79.
- Fragkaki, Iro, Maaike Cima, and Isabela Granic. 2018. 'The Role of Trauma in the Hormonal Interplay of Cortisol, Testosterone, and Oxytocin in Adolescent Aggression.' *Psychoneuroendocrinology* 88 (February): 24–37.
- Fruth, Barbara, and Gottfried Hohmann. 2018. 'Food Sharing across Borders.' Human Nature 29 (2): 91–103.
- Fry, Douglas P., and Patrik Söderberg. 2013. 'Lethal Aggression in Mobile Forager Bands and Implications for the Origins of War.' *Science* 341 (6143): 270–73.
- Furuichi, Takeshi. 2011. 'Female Contributions to the Peaceful Nature of Bonobo Society.' *Evolutionary Anthropology* 20 (4): 131–42.
- Fuxjager, Matthew J., Brian C. Trainor, and Catherine A. Marler. 2016. 'What Can Animal Research Tell Us about the Link between Androgens and Social Competition in Humans?' *Hormones and Behavior* 92: 182–89.

- Gamble, Clive. 1998. 'Palaeolithic Society and the Release from Proximity: A Network Approach to Intimate Relations.' *World Archaeology* 29 (3): 426–49.
- Gamble, Clive. 2008. 'Kinship and Material Culture: Archaeological Implications of the Human Global Diaspora.' In: Nicholas J. Allen, Hilary Callan, Robin Dunbar, and Wendy James (eds.) *Early Human Kinship: From Sex to Social Reproduction*: 27–40. Oxford: Blackwell.
- Gamble, Clive, John Gowlett, and Robin Dunbar. 2011. 'The Social Brain and the Shape of the Palaeolithic.' *Cambridge Archaeological Journal* 21 (1): 115–36.
- Garcia, Justin R., James MacKillop, Edward L. Aller, Ann M. Merriwether, David Sloan Wilson, and J. Koji Lum. 2010. 'Associations between Dopamine D4 Receptor Gene Variation with Both Infidelity and Sexual Promiscuity'. *PLoS One* 5 (11): e14162.
- Garvin, Heather M., Marina C. Elliott, Lucas K. Delezene, John Hawks, Steven E. Churchill, Lee R. Berger, and Trenton W. Holliday. 2017. 'Body Size, Brain Size, and Sexual Dimorphism in Homo Naledi from the Dinaledi Chamber.' *Journal of Human Evolution* 111 (October): 119–38.
- Gelfand, Michele J., Jana L. Raver, Lisa Nishii, Lisa M. Leslie, Janetta Lun, Beng Chong Lim, Lili Duan, et al. 2011. 'Differences between Tight and Loose Cultures: A 33-Nation Study'. *Science* 332 (6033): 1100–04.
- Gillath, Omri, Phillip R. Shaver, Jong-Min Baek, and David S. Chun. 2008. 'Genetic Correlates of Adult Attachment Style.' *Personality & Social Psychology Bulletin* 34 (10): 1396–1405.
- Goodall, Jane. 1986. 'The Chimpanzees of Gombe: Patterns of Behavior.' Cambridge, MA: Belknap Press of Harvard University Press.
- Gordon, Ilanit, Orna Zagoory-Sharon, James F. Leckman, and Ruth Feldman. 2010. 'Oxytocin and the Development of Parenting in Humans'. *Biological Psychiatry* 68 (4): 377–82.
- Grebe, Nicholas M., Annika Sharma, Sara M. Freeman, Michelle C. Palumbo, Heather B. Patisaul, Karen L. Bales, and Christine M. Drea. 2021. 'Neural Correlates of Mating System Diversity: Oxytocin and Vasopressin Receptor Distributions in Monogamous and Non-Monogamous Eulemur.' *Scientific Reports* 11 (1): 3746.
- Hare, Brian. 2017. 'Survival of the Friendliest: Homo Sapiens Evolved via Selection for Prosociality.' *Annual Review of Psychology* 68 (January): 155–86.

- Hare, Brian, Victoria Wobber, and Richard Wrangham. 2012. 'The Self-Domestication Hypothesis: Evolution of Bonobo Psychology Is Due to Selection against Aggression.' *Animal Behaviour* 83 (3): 573–85.
- Heinrichs, Markus, Thomas Baumgartner, Clemens Kirschbaum, and Ulrike Ehlert. 2003. 'Social Support and Oxytocin Interact to Suppress Cortisol and Subjective Responses to Psychosocial Stress.' *Biological Psychiatry* 54 (12): 1389–98.
- Hori, Yusuke, Hisayo Kishi, Miho Inoue-Murayama, and Kazuo Fujita. 2013. 'Dopamine Receptor D4 Gene (DRD4) Is Associated with Gazing toward Humans in Domestic Dogs (Canis Familiaris).' Open Journal of Animal Sciences 3 (1): 54.
- Hrdy, Sarah B. 2011. Mothers and Others. Harvard University Press.
- Keefer, Lucas A., Mark J. Landau, Zachary K. Rothschild, and Daniel Sullivan. 2012. 'Attachment to Objects as Compensation for Close Others' Perceived Unreliability.' *Journal of Experimental Social Psychology* 48 (4): 912–17.
- Keefer, Lucas A., M. J. Landau, and D. Sullivan. 2014. 'Non-human Support: Broadening the Scope of Attachment Theory.' *Social and Personality Psychology Compass* 8 (9): 524–35.
- Kelley, Ann E., Terri Schochet, and Charles F. Landry. 2004. 'Risk Taking and Novelty Seeking in Adolescence: Introduction to Part I.' *Annals of the New York Academy of Sciences* 1021 (June): 27–32.
- Kidd, Kenneth K., Andrew J. Pakstis, and Libing Yun. 2014. 'An Historical Perspective on "The World-Wide Distribution of Allele Frequencies at the Human Dopamine D4 Receptor Locus". *Human Genetics* 133 (4): 431–33.
- Kis, Anna, Melinda Bence, Gabriella Lakatos, Enikő Pergel, Borbála Turcsán, Jolanda Pluijmakers, Judit Vas, et al. 2014. 'Oxytocin Receptor Gene Polymorphisms Are Associated with Human Directed Social Behavior in Dogs (Canis Familiaris).' *PLoS One* 9 (1): e83993.
- Kis, Anna, Anna Hernádi, Bernadett Miklósi, Orsolya Kanizsár, and József Topál. 2017. 'The Way Dogs (Canis Familiaris) Look at Human Emotional Faces Is Modulated by Oxytocin. An Eye-Tracking Study.' Frontiers in Behavioral Neuroscience 11 (October): 210.
- Kissel, Marc, and Nam C. Kim. 2018. 'The Emergence of Human Warfare: Current Perspectives'. *American Journal of Physical Anthropology* 168: 141–63.
- Kitayama, Shinobu, Anthony King, Carolyn Yoon, Steve Tompson, Sarah Huff, and Israel Liberzon. 2014. 'The Dopamine D4 Receptor Gene (DRD4)

Moderates Cultural Difference in Independent versus Interdependent Social Orientation'. *Psychological Science* 25 (6): 1169–77.

- Knutson, Brian, Scott Rick, G. Elliott Wimmer, Drazen Prelec, and George Loewenstein. 2007. 'Neural Predictors of Purchases.' *Neuron* 53 (1): 147–56.
- Kovalaskas, Sarah, James K. Rilling, and John Lindo. 2020. 'Comparative Analyses of the Pan Lineage Reveal Selection on Gene Pathways Associated with Diet and Sociality in Bonobos.' *Genes, Brain, and Behavior* 20 (3): e12715.
- Kurdek, Lawrence A. 2008. 'Pet Dogs as Attachment Figures.' *Journal of Social and Personal Relationships* 25 (2): 247–66.
- Lalueza-Fox, Carles, Antonio Rosas, Almudena Estalrrich, Elena Gigli, Paula F. Campos, Antonio García-Tabernero, Samuel García-Vargas, et al. 2011. 'Genetic Evidence for Patrilocal Mating Behavior among Neandertal Groups.' *Proceedings of the National Academy of Sciences of the United States of America* 108 (1): 250–53.
- Layton, Robert, Sean O'Hara, and Alan Bilsborough. 2012. 'Antiquity and Social Functions of Multilevel Social Organization Among Human Hunter-Gatherers'. *International Journal of Primatology* 33 (5): 1215–45.
- Lee, Richard B. 2014. 'Hunter-Gatherers on the Best-Seller List: Steven Pinker and the "Bellicose School's" Treatment of Forager Violence.' *Journal of Aggression, Conflict and Peace Research* 6 (4): 216–28.
- Lenfesty, Hillary L., and Thomas G. Fikes. 2017. 'How Does the Evolution of the Mammalian Autonomic Nervous System Help to Explain Religious Prosociality?' *Religion, Brain & Behavior* 7 (4): 305–8.
- Lucchesi, Stefano, Leveda Cheng, Karline Janmaat, Roger Mundry, Anne Pisor, and Martin Surbeck. 2020. 'Beyond the Group: How Food, Mates, and Group Size Influence Intergroup Encounters in Wild Bonobos.' *Behavioral Ecology: Official Journal of the International Society for Behavioral Ecology* 31 (2): 519–32.
- Luo, Yu L. L., Keith M. Welker, Baldwin Way, Nathan DeWall, Brad J. Bushman, Tim Wildschut, and Constantine Sedikides. 2019. '5-HTTLPR Polymorphism Is Associated with Nostalgia Proneness: The Role of Neuroticism.' *Social Neuroscience* 14 (2): 183–90.
- Mahajan, Neha, Margaret A. Martinez, Natashya L. Gutierrez, Gil Diesendruck, Mahzarin R. Banaji, and Laurie R. Santos. 2011. 'The Evolution of Intergroup Bias: Perceptions and Attitudes in Rhesus Macaques.' *Journal* of Personality and Social Psychology 100 (3): 387–405.

- Marwick, Ben. 2003. 'Pleistocene Exchange Networks as Evidence for the Evolution of Language.' *Cambridge Archaeological Journal* 13 (1): 67–81.
- Matthews, Luke J., and Paul M. Butler. 2011. 'Novelty-Seeking DRD4 Polymorphisms Are Associated with Human Migration Distance out-of-Africa after Controlling for Neutral Population Gene Structure.' *American Journal of Physical Anthropology* 145 (3): 382–89.
- McQuaid, Robyn J., Opal A. McInnis, Kimberly Matheson, and Hymie Anisman. 2015. 'Distress of Ostracism: Oxytocin Receptor Gene Polymorphism Confers Sensitivity to Social Exclusion.' *Social Cognitive and Affective Neuroscience* 10 (8): 1153–59.
- McQuaid, Robyn J., Opal A. McInnis, John D. Stead, Kimberly Matheson, and Hymie Anisman. 2013. 'A Paradoxical Association of an Oxytocin Receptor Gene Polymorphism: Early-Life Adversity and Vulnerability to Depression.' *Frontiers in Neuroscience* 7 (July): 128.
- Mehta, Pranjal H., Nicole M. Lawless DesJardins, Mark van Vugt, and Robert A. Josephs. 2017. 'Hormonal Underpinnings of Status Conflict: Testosterone and Cortisol Are Related to Decisions and Satisfaction in the Hawk-Dove Game.' *Hormones and Behavior* 92 (June): 141–54.
- Migliano, Andrea Bamberg, Abigail Page, Jesus Gomez-Gardenes, Sylvain Viguier, Mark Dyble, James Thompson, Nikhill Chaudhary, et al. 2016. 'High-Resolution Maps of Hunter-Gatherer Social Networks Reveal Human Adaptation for Cultural Exchange'. *bioRxiv*. DOI: https://doi.org /10.1101/040154.
- Miklosi, Adam. 2014. Dog Behaviour, Evolution, and Cognition. OUP Oxford.
- Mitani, John C., David P. Watts, and Sylvia J. Amsler. 2010. 'Lethal Intergroup Aggression Leads to Territorial Expansion in Wild Chimpanzees.' *Current Biology: CB* 20 (12): R507–8.
- Moffett, Mark W. 2013. 'Human Identity and the Evolution of Societies.' Human Nature 24 (3): 219–67.
- Montoya, Estrella R., David Terburg, Peter A. Bos, and Jack van Honk. 2012. 'Testosterone, Cortisol, and Serotonin as Key Regulators of Social Aggression: A Review and Theoretical Perspective.' *Motivation and Emotion* 36 (1): 65–73.
- Mrazek, Alissa J., Joan Y. Chiao, Katherine D. Blizinsky, Janetta Lun, and Michele J. Gelfand. 2013. 'The Role of Culture-Gene Coevolution in Morality Judgment: Examining the Interplay between Tightness-

Looseness and Allelic Variation of the Serotonin Transporter Gene.' *Culture and Brain* 1 (August): 100–17.

- Muller, Martin N. 2017. 'Testosterone and Reproductive Effort in Male Primates.' *Hormones and Behavior* 91 (May): 36–51.
- Narvaez, Darcia. 2014. *Neurobiology and the Development of Human Morality: Evolution, Culture, and Wisdom (Norton Series on Interpersonal Neurobiology)*. W. W. Norton & Company.
- Narvaez, Darcia, Tracy Gleason, Lijuan Wang, Jeff Brooks, Jennifer Burke Lefever, and Ying Cheng. 2013. 'The Evolved Development Niche: Longitudinal Effects of Caregiving Practices on Early Childhood Psychosocial Development.' *Early Childhood Research Quarterly* 28 (4): 759–73.
- Ne'eman, R., N. Perach-Barzilay, M. Fischer-Shofty, A. Atias, and S. G. Shamay-Tsoory. 2016. 'Intranasal Administration of Oxytocin Increases Human Aggressive Behavior.' *Hormones and Behavior* 80 (April): 125–31.
- Nelson, Emma, Campbell Rolian, Lisa Cashmore, and Susanne Shultz. 2011. 'Digit Ratios Predict Polygyny in Early Apes, Ardipithecus, Neanderthals and Early Modern Humans but Not in Australopithecus.' *Proceedings. Biological Sciences/The Royal Society* 278 (1711): 1556–63.
- Nelson, Emma, and Susanne Shultz. 2010. 'Finger Length Ratios (2D:4D) in Anthropoids Implicate Reduced Prenatal Androgens in Social Bonding.' *American Journal of Physical Anthropology* 141 (3): 395–405.
- Padmanabhan, Aarthi, and Beatriz Luna. 2014. 'Developmental Imaging Genetics: Linking Dopamine Function to Adolescent Behavior'. *Brain and Cognition* 89 (August): 27–38.
- Pandit, Sagar A., Gauri R. Pradhan, Hennadii Balashov, and Carel P. Van Schaik. 2016. 'The Conditions Favoring Between-Community Raiding in Chimpanzees, Bonobos, and Human Foragers.' *Human Nature* 27 (2): 141–59.
- Pearce, Eiluned, Rafael Wlodarski, Anna Machin, and Robin I. M. Dunbar. 2017. 'Variation in the β-Endorphin, Oxytocin, and Dopamine Receptor Genes Is Associated with Different Dimensions of Human Sociality.' *Proceedings of the National Academy of Sciences of the United States of America* 114 (20): 5300–5305.
- Pearce, Eiluned, Rafael Wlodarski, Anna Machin, and Robin I. M. Dunbar. 2018. 'Associations between Neurochemical Receptor Genes, 2D:4D, Impulsivity and Relationship Quality'. *Biology Letters* 14 (12). DOI: https:// doi.org/10.1098/rsbl.2018.0642.
- Pfattheicher, Stefan. 2016. 'Testosterone, Cortisol and the Dark Triad: Narcissism (but Not Machiavellianism or Psychopathy) Is Positively Related to

Basal Testosterone and Cortisol'. *Personality and Individual Differences* 97 (July): 115–19.

- Pisor, Anne C., and Martin Surbeck. 2019. 'The Evolution of Intergroup Tolerance in Nonhuman Primates and Humans.' *Evolutionary Anthropology* 28 (4): 210–23.
- Plavcan, J. Michael. 2012. 'Sexual Size Dimorphism, Canine Dimorphism, and Male-Male Competition in Primates.' *Human Nature* 23 (1): 45–67.
- Plavcan, J. Michael, Charles A. Lockwood, William H. Kimbel, Michael R. Lague, and Elizabeth H. Harmon. 2005. 'Sexual Dimorphism in Australopithecus Afarensis Revisited: How Strong Is the Case for a Human-Like Pattern of Dimorphism?' *Journal of Human Evolution* 48 (3): 313–20.
- Plavcan, J. M., and C. P. van Schaik. 1997. 'Intrasexual Competition and Body Weight Dimorphism in Anthropoid Primates'. *American Journal of Physi*cal Anthropology 103 (1): 37–68.
- Poyarkov, A. D., A. O. Vereshchagin, and P. L. Bogomolov. 2011. 'Study of Stray Dogs Population Volume 1.' *Zoologichesky Zhurnal* 90 (4): 498–504.
- Rilling, James K. 2011. 'The Neurobiology of Cooperation and Altruism.' In: Robert W. Sussman and C. Robert Cloninger (eds.) *Origins of Altruism and Cooperation*: 295–306. New York: Springer.
- Ríos, L., T. L. Kivell, C. Lalueza-Fox, A. Estalrrich, A. García-Tabernero, R. Huguet, Y. Quintino, M. de la Rasilla, and A. Rosas. 2019. 'Skeletal Anomalies in The Neandertal Family of El Sidrón (Spain) Support a Role of Inbreeding in Neandertal Extinction.' Scientific Reports 9 (February): 1697.
- Ríos, Luis, Antonio Rosas, Almudena Estalrrich, Antonio García-Tabernero, Markus Bastir, Rosa Huguet, Francisco Pastor, Juan Alberto Sanchís-Gimeno, and Marco de la Rasilla. 2015. 'Possible Further Evidence of Low Genetic Diversity in the El Sidrón (Asturias, Spain) Neandertal Group: Congenital Clefts of the Atlas.' *PLoS One* 10 (9): e0136550.
- Ruebens, Karen. 2013. 'Regional Behaviour among Late Neanderthal Groups in Western Europe: A Comparative Assessment of Late Middle Palaeolithic Bifacial Tool Variability.' *Journal of Human Evolution* 65 (4): 341–62.
- Sakamaki, Tetsuya, Heungjin Ryu, Kazuya Toda, Nahoko Tokuyama, and Takeshi Furuichi. 2018. 'Increased Frequency of Intergroup Encounters in Wild Bonobos (Pan Paniscus) Around the Yearly Peak in Fruit Abundance at Wamba.' *International Journal of Primatology* 39 (4): 685–704.
- Salimpoor, Valorie N., Iris van den Bosch, Natasa Kovacevic, Anthony Randal McIntosh, Alain Dagher, and Robert J. Zatorre. 2013. 'Interactions

between the Nucleus Accumbens and Auditory Cortices Predict Music Reward Value.' *Science* 340 (6129): 216–19.

- Sapolsky, Robert M. 2012. *The Trouble With Testosterone: And Other Essays on the Biology of the Human Predicament*. Simon and Schuster.
- Sapolsky, Robert M. 2012. 2017. *Behave: The Biology of Humans at Our Best and Worst*. Penguin.
- Shackelford, Todd K., and Ranald D. Hansen. 2015. *The Evolution of Morality*. Springer.
- Sikora, Martin, Andaine Seguin-Orlando, Vitor C. Sousa, Anders Albrechtsen, Thorfinn Korneliussen, Amy Ko, Simon Rasmussen, et al. 2017. 'Ancient Genomes Show Social and Reproductive Behavior of Early Upper Paleolithic Foragers.' *Science* 358 (6363): 659–62.
- Silk, Joan B., Jacinta C. Beehner, Thore J. Bergman, Catherine Crockford, Anne L. Engh, Liza R. Moscovice, Roman M. Wittig, Robert M. Seyfarth, and Dorothy L. Cheney. 2010. 'Strong and Consistent Social Bonds Enhance the Longevity of Female Baboons.' *Current Biology: CB* 20 (15): 1359–61.
- Snowdon, Charles T. 2011. 'Behavioral and Neuroendocrine Interactions in Affiliation.' In: Robert W. Sussman and C. Robert Cloninger (eds.) *Origins of Altruism and Cooperation*: 307–31. New York: Springer.
- Snyder-Mackler, Noah, Joseph Robert Burger, Lauren Gaydosh, Daniel W. Belsky, Grace A. Noppert, Fernando A. Campos, Alessandro Bartolomucci, et al. 2020. 'Social Determinants of Health and Survival in Humans and Other Animals.' *Science* 368 (6493). DOI: https://doi.org/10.1126/science. aax9553.
- Sobolewski, Marissa E., Janine L. Brown, and John C. Mitani. 2012. 'Territoriality, Tolerance and Testosterone in Wild Chimpanzees'. *Animal Behaviour* 84 (6): 1469–74.
- Spikins, Penny, Jennifer C. French, Seren John-Wood, and Calvin Dytham. 2021. 'Theoretical and Methodological Approaches to Ecological Changes, Social Behaviour and Human Intergroup Tolerance 300,000 to 30,000 BP.' Journal of Archaeological Method and Theory 28 (1): 53–75.
- Städele, Veronika, Vanessa Van Doren, Mathew Pines, Larissa Swedell, and Linda Vigilant. 2015. 'Fine-Scale Genetic Assessment of Sex-Specific Dispersal Patterns in a Multilevel Primate Society.' *Journal of Human Evolution* 78 (January): 103–13.
- Steinberg, Laurence. 2008. 'A Social Neuroscience Perspective on Adolescent Risk-Taking.' *Developmental Review: DR* 28 (1): 78–106.

- Takahashi, Hidehiko, Motoichiro Kato, Masato Matsuura, Dean Mobbs, Tetsuya Suhara, and Yoshiro Okubo. 2009. 'When Your Gain Is My Pain and Your Pain Is My Gain: Neural Correlates of Envy and Schadenfreude.' *Science* 323 (5916): 937–39.
- Taylor, S. E., L. C. Klein, B. P. Lewis, T. L. Gruenewald, R. A. Gurung, and J. A. Updegraff. 2000. 'Biobehavioral Responses to Stress in Females: Tendand-Befriend, Not Fight-or-Flight.' *Psychological Review* 107 (3): 411–29.
- Templeton, Alan R. 2015. 'Population Biology and Population Genetics of Pleistocene Hominins.' In: Winfried Henke and Ian Tattersall (eds.) Handbook of Paleoanthropology: Vol I: Principles, Methods and Approaches Vol II: Primate Evolution and Human Origins Vol III: Phylogeny of Hominids: 1–35. Berlin: Springer.
- Theofanopoulou, Constantina, Alejandro Andirko, and Cedric Boeckx. 2018. 'Oxytocin and Vasopressin Receptor Variants as a Window onto the Evolution of Human Prosociality'. *bioRxiv*. DOI: https://doi.org/10.1101/460584.
- Theofanopoulou, Constantina, Simone Gastaldon, Thomas O'Rourke, Bridget D. Samuels, Pedro Tiago Martins, Francesco Delogu, Saleh Alamri, and Cedric Boeckx. 2017. 'Self-Domestication in Homo Sapiens: Insights from Comparative Genomics.' *PLoS One* 12 (10): e0185306.
- Tompson, Steven H., Sarah T. Huff, Carolyn Yoon, Anthony King, Israel Liberzon, and Shinobu Kitayama. 2018. 'The Dopamine D4 Receptor Gene (DRD4) Modulates Cultural Variation in Emotional Experience.' *Culture and Brain* 6 (2): 118–29.
- Trinkaus, Erik. 2018. 'An Abundance of Developmental Anomalies and Abnormalities in Pleistocene People.' *Proceedings of the National Academy of Sciences of the United States of America* 115 (47): 11941–46.
- Trumble, Benjamin C., Daniel Cummings, Christopher von Rueden, Kathleen A. O'Connor, Eric A. Smith, Michael Gurven, and Hillard Kaplan. 2012. 'Physical Competition Increases Testosterone among Amazonian Forager-Horticulturalists: A Test of the "Challenge Hypothesis". Proceedings. Biological Sciences/The Royal Society 279 (1739): 2907–12.
- Trumble, Benjamin C., Adrian V. Jaeggi, and Michael Gurven. 2015. 'Evolving the Neuroendocrine Physiology of Human and Primate Cooperation and Collective Action.' *Philosophical Transactions of the Royal Society of London. Series B, Biological Sciences* 370 (1683): 20150014.
- Trut, Lyudmila, Irina Oskina, and Anastasiya Kharlamova. 2009. 'Animal Evolution during Domestication: The Domesticated Fox as a Model'. *BioEssays:*

News and Reviews in Molecular, Cellular and Developmental Biology 31 (3): 349–60.

- Vaidya, Jatin G., Brian Knutson, Daniel S. O'Leary, Robert I. Block, and Vincent Magnotta. 2013. 'Neural Sensitivity to Absolute and Relative Anticipated Reward in Adolescents.' *PLoS One* 8 (3): e58708.
- vanOyen Witvliet, Charlotte, Lindsey Root Luna, Jill V. VanderStoep, Robert D. Vlisides-Henry, Trechaun Gonzalez, and Gerald D. Griffin. 2018. 'OXTR rs53576 Genotype and Gender Predict Trait Gratitude.' *The Journal of Positive Psychology* 14 (4): 417–26.
- Watts, David P., Martin Muller, Sylvia J. Amsler, Godfrey Mbabazi, and John C. Mitani. 2006. 'Lethal Intergroup Aggression by Chimpanzees in Kibale National Park, Uganda.' *American Journal of Primatology* 68 (2): 161–80.
- Wiessner, Polly. 2002. 'Taking the Risk out of Risky Transactions: A Forager's Dilemma.' In: Frank K. Salter (ed.) *Risky Transactions: Trust, Kinship, and Ethnicity*: 21–43. Oxford: Berghahn Books.
- Wilson, Michael L., Christophe Boesch, Barbara Fruth, Takeshi Furuichi, Ian C. Gilby, Chie Hashimoto, Catherine L. Hobaiter, et al. 2014. 'Lethal Aggression in Pan Is Better Explained by Adaptive Strategies than Human Impacts'. *Nature* 513 (7518): 414–17.
- Wilson, Michael L., William R. Wallauer, and Anne E. Pusey. 2004. 'New Cases of Intergroup Violence Among Chimpanzees in Gombe National Park, Tanzania'. *International Journal of Primatology* 25 (3): 523–49.
- Wittemyer, G., I. Douglas-Hamilton, and W. M. Getz. 2005. 'The Socioecology of Elephants: Analysis of the Processes Creating Multitiered Social Structures.' *Animal Behaviour* 69 (6): 1357–71.
- Wobber, Victoria, Brian Hare, Susan Lipson, Richard Wrangham, and Peter Ellison. 2013. 'Different Ontogenetic Patterns of Testosterone Production Reflect Divergent Male Reproductive Strategies in Chimpanzees and Bonobos'. *Physiology & Behavior* 116–17 (May): 44–53.
- Wobber, Victoria, Brian Hare, Jean Maboto, Susan Lipson, Richard Wrangham, and Peter T. Ellison. 2010. 'Differential Changes in Steroid Hormones before Competition in Bonobos and Chimpanzees.' *Proceedings of the National Academy of Sciences of the United States of America* 107 (28): 12457–62.
- Wrangham, Richard. 2014. 'Did Homo Sapiens Self-Domesticate?' Presented at the Domestication and Human Evolution, Salk Institute - Conrad T. Prebys Auditorium, CARTA. Available at: https://carta.anthropogeny.org/events /sessions/did-homo-sapiens-self-domesticate. Accessed 01/03/21.

- Wrangham, Richard W. 2018. 'Two Types of Aggression in Human Evolution.' Proceedings of the National Academy of Sciences of the United States of America 115 (2): 245–53.
- Wrangham, Richard W. 2019a. 'Potential Sources of Homo Sapiens' Self-Domestication.' *Frontiers in Psychology* 10: 1914.
- Wrangham, Richard W. 2019b. 'Hypotheses for the Evolution of Reduced Reactive Aggression in the Context of Human Self-Domestication.' *Frontiers in Psychology* 10 (August): 1914.
- Wrangham, Richard W., and Dale Peterson. 1996. *Demonic Males: Apes and the Origins of Human Violence*. Houghton Mifflin Harcourt.
- Wrangham, Richard W., and Michael L. Wilson. 2006. 'Collective Violence: Comparisons between Youths and Chimpanzees.' *Annals of the New York Academy of Sciences* 1036 (1): 233–56.
- Wrangham, Richard W., Michael L. Wilson, and Martin N. Muller. 2006. 'Comparative Rates of Violence in Chimpanzees and Humans.' *Primates*; *Journal of Primatology* 47 (1): 14–26.
- Ziegler, Toni E., and Catherine Crockford. 2017. 'Neuroendocrine Control in Social Relationships in Non-Human Primates: Field Based Evidence'. *Hormones and Behavior* 91 (May): 107–21.
- Zink, Caroline F., and Andreas Meyer-Lindenberg. 2012. 'Human Neuroimaging of Oxytocin and Vasopressin in Social Cognition.' *Hormones and Behavior* 61 (3): 400–409.

CHAPTER 5

The Evolutionary Basis for Human Tolerance: human 'self-domestication'?

Abstract

The idea that humans could be 'self-domesticated' is certainly rather strange and unlikely-sounding, perhaps not entirely out of keeping with something we might expect to find in a science fiction novel. However, there is good evidence that changes in emotional tendencies and capacities in recent human evolution (after 300,000 years ago) followed some similar pathways to those seen in domesticated species. Furthermore, these changes are not necessarily limited to animals that have been deliberately domesticated by humans, with some of these developments also seen in bonobos, which, alongside chimpanzees, are our nearest living relatives. Though questions and debates remain about why and how these changes might have occurred, genetic and anatomical evidence, alongside changes in the archaeological record, support the notion that changes similar to domestication were occurring in humans.

The concept that the evolution of human emotional tendencies and capacities may have followed similar changes in increasing tolerance

(Abstract continued on next page)

How to cite this book chapter:

Spikins, P., 2022. *Hidden Depths: the origins of human connection*. Pp. 221–254. York: White Rose University Press. DOI: https://doi.org/10.22599/HiddenDepths.f. License: CC BY-NC 4.0

(Abstract continued from previous page)

seen in domestic animals is a challenging one. Rather than elevating modern humans above other animals, it would imply that some of the most crucial adaptations in our recent evolutionary past are shared with many other species. Moreover, with many traits changing under simple and single selection pressures, it contradicts any notion that human capacities are necessarily 'adaptive'. Many of our social traits may simply be emerging alongside key changes but have no adaptive role, or even be a disadvantage.

There are also added complexities. Increasing tolerance associated with self-domestication has largely been viewed as an entirely progressive development in the recent human past, opening up possibilities for more tolerant and connected communities to emerge and, in turn, enabling communities to become more resilient to resource shortfalls. However, there are costs and disadvantages to these changes in emotions, particularly at the individual level, which are rarely considered. Heightened sensitivities to social and cultural context, and hypersociability, bring increased vulnerabilities to disrupted emotional wellbeing in unsupportive contexts, as well as the types of challenges we associate with a certain eagerness to please. The emotional challenges that self-domestication brought may have been part of processes leading to compensatory mechanisms, such as attachment fluidity and tendencies to be driven to find additional emotional support and comfort outside of human relationships (discussed in Chapters 6 and 7).



Figure 5.1: A Russian domesticated red fox with 'Georgian white' fur colour (2015). Keyfedewa at English Wikipedia, CC BY 3.0 via Wikimedia Commons: https://commons.wikimedia.org/wiki/File:Georgian_white_Russian _domesticated_Red_Fox.jpg.

Introduction

Since 1959, and continuing today, a fascinating experiment into the domestication of a wild species has been taking place in Novosibirsk in Siberia. This experiment provided remarkable evidence for how quickly behavioural physiological and external changes can take place under selection for friendliness or tameness.

Dmitry Belyayev and, later, Lyudmila Trut directed experiments with the breeding of hundreds of farmed silver foxes (a subtype of red fox, *Vulpes vulpes*, with black fur). In each generation, the foxes that were most tolerant of humans were bred with each other to create increasingly 'tame' foxes (see Figure 5.1). Changes happened remarkably quickly. Foxes were notably more tame after only two generations, with floppy ears and changes in pigmentation occurring after 10 generations. Farmed foxes could be 'tamed' after about 30–35 generations of selection and eventually became keen to

interact with humans. This experiment remains the most remarkable example of rapid domestication of a wild animal yet recorded.

'Tame' foxes, in comparison to non-domesticated foxes, showed a range of cognitive, behavioural and physical differences from their wild counterparts. They showed a reduced fear response to new situations, and an increased friendliness to humans, from as young as one month old. They approached people and licked their faces, whining and barking to attract human attention. They were also better able to 'read' human expressions and were as successful as puppies at finding hidden food on the basis of human clues (Belyaev, Plyusnina, and Trut 1985; Belyaev and Trut 1975; Hare et al. 2005; Trut, Oskina, and Kharlamova 2009). As well as physiological changes, in many cases foxes showed a change in appearance, with changed pigmentation (black and white patterning), shorter tails, more upward 'waggy' tails, floppy ears, and underbite and overbite (dental abnormalities). They also showed a shortening and widening of the skull and changes in oestrus (some females began mating twice a year and so producing more litters). Neuroendocrine changes included a down-regulation of hypothalamic-pituitary-adrenal (HPA) axis activity and reduced basal and stress reactive cortisol levels (stress reactivity and fear response), higher serotonin levels, and changes in dopamine and norepinephrine (Belyaev, Plyusnina, and Trut 1985; Belyaev and Trut 1975; Hare et al. 2005; Trut, Oskina, and Kharlamova 2009). Though foxes had only been selected on the basis of their lack of aggression, these other traits seem to come as part of the wider package of 'domestication'.

These foxes, in effect, became more like dogs in both physical appearance and in temperament, being eager to please and enjoying human affection, and many were sold as pets.

Though no experiments have ever quite matched those with silver foxes, there are other cases of similar changes under pressures for tameness, reduced aggression or tolerance in other animals. Rats selected for tameness show similar changes in face shape, for example (Singh et al. 2017). Even less forcefully directed selection pressures can create similar changes. A long-term study for over 14 years of free-living wild house mice in Switzerland exposed to human handling as pups also demonstrated changes associated with domestication, including a reduction in snout length and change in pigmentation (Geiger, Sánchez-Villagra, and Lindholm 2018). What was particularly interesting about this latter study is that, in this case, mice were not being actively selected for aggression, simply being passively exposed to greater interaction with humans. They were always able to come and go as they wished, through holes in the barn used for the experiment. In a sense, then, perhaps these mice had 'self-domesticated' in response to a new adaptive niche in which food and freedom from predators was readily available as long as they could tolerate handling from humans. The same types of changes in snout length and braincase size, and in levels of sexual dimorphism, are even seen between rural and urban red foxes (*Vulpes vulpes*) in the UK, which match the changes occurring under 'domestication syndrome' (Parsons et al. 2020).

Perhaps most remarkably of all, similar genetic changes and changes in anatomy have been seen in recent human evolution. Similar morphological changes seen in the human face shape to those in 'domesticated' species in recent human evolution, and similarities in neurophysiological changes, make a strong argument for our having followed a similar evolutionary pathway, leading to our increasing friendliness and tolerance to unfamiliar individuals.

Human self-domestication?

The parallels between changes seen in Siberian silver foxes, other domesticated species such as dogs, and those in recent human evolution are perhaps surprising.

Similar genetic changes are implicated in both modern humans and domestic dogs, as well as in other domesticated species. These include signals of positive selection in specific genes including RNPC3, FAM172A, PLAC8L1, GRIK3 and BRA (Theofanopoulou et al. 2017). These key pathways influence neural crest cells (Wilkins, Wrangham, and Tecumseh Fitch 2014) and, in turn, hormone systems, as well as other aspects of cognition, biology and behaviour. Similarities across species seem to be explained by high-level genetic controls of many elements of responses – in effect, single changes may cascade down. In this way, cascading sets of changes influencing 'gut feelings' towards unfamiliar individuals explain an association between increasing friendliness or tameness with anatomical changes, particularly to the shape of the face (Singh et al. 2017).

Adaptive changes under pressures for increased tolerance are also reflected in human anatomical and physical changes. Anatomical changes, such as in face shape in humans occurring between 300,000 to 30,000 years ago, follow a similar trajectory to changes seen in other animals under domestication (Hare 2017; Hare, Wobber, and Wrangham 2012; Theofanopoulou, Gastaldon, and O'Rourke 2017; Theofanopoulou et al. 2017). Over the last 300,000 years, humans have experienced a flattening of their faces (Cieri et al. 2014; Godinho, Spikins, and O'Higgins 2018), reduction in cranial volume (Hare 2017), and reduced tooth size (Brace, Rosenberg, and Hunt 1987), as well as changes to the shape of the brain and the jaw (Theofanopoulou et al. 2017), which is seen in domesticated dogs; see Figure 5.2. The same changes are also seen in other 'domesticated animals' (such as sheep and cows), wild animals artificially selected for tameness such as rats (Singh et al. 2017) or ferrets (Hernádi et al. 2012) or 'self-domesticated' animals such as bonobos (Hare, Wobber, and Wrangham 2012). These include: changes in pigmentation; shorter face/muzzles; smaller teeth; smaller cranial capacities (and brain size reduction); a more juvenile-like appearance and temperament; reduction of sexual dimorphism and more frequent oestrous cycles, and so longer period of fertility, as well as (specific to species) floppy and reduced ears and curlier tails.

Many people argue that recent changes in physiology affecting avoidance behaviours and approach behaviours, as outlined above, warrant describing humans as a 'self-domesticated' species. Whether we should really term humans 'self-domesticated' is a matter of debate, and there are certainly a number of unknowns around what self-domestication really is or how it comes about.

It is not clear if the idea of humans becoming *self-domesticated* fully fits the changes taking place in recent human evolution. Some argue that these recent physiological changes are also in some way distinctive from those seen in 'domesticated' species, such as by affecting development in different ways. As a theory it is, after all, somewhat difficult to test (Sanchez-Vallagra 2019). As we shall see in Chapter 8, for archaic and modern humans, the generalisations *close-knit* and *approachable* may be more useful terms than an oversimplification into 'wild' and 'tame'.

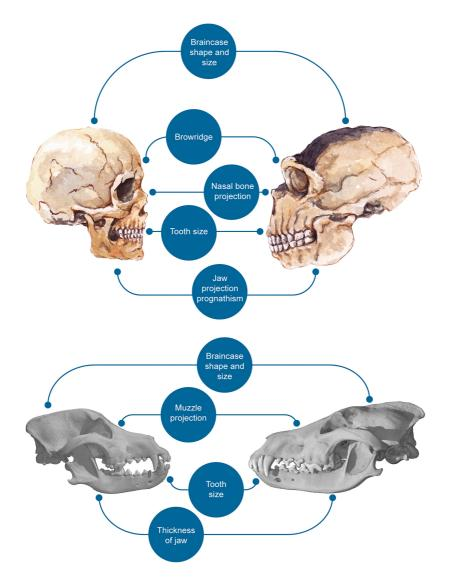


Figure 5.2: Salient craniofacial differences between modern humans (top left) and Neanderthals (top right), and between dogs (bottom left) and wolves (bottom right). The pattern of recent cranio-facial changes in modern humans (above) shows a remarkable similarity to that of domesticated animals such as dogs (below). CC BY 4.0, reproduced from: Theofanopoulou C, Gastaldon S, O'Rourke T, Samuels BD, Martins PT, et al. (2018), *Self-Domestication in Homo sapiens: Insights from Comparative Genomics*, PLoS One. Available at: https://journals.plos.org/plosone/article?id=10.1371 /journal.pone.0185306.

The process of domestication is often far more complex than it might appear. There may be many traits that change under single selection pressures, and many different selection pressures that might lead to similar changes (as discussed in Chapter 4). Reduced antisocial reactions to unfamiliar social situations can come about not only through the reduction in aggression but through a reduction in stress reactivity. The relationships that dogs develop with humans (discussed in more detail in Chapter 7) involve new types of approach behaviour that are equally, if not more, important than any reductions in aggression. There have been suggestions that it may not have been selection against aggression that was key to the Siberian experiment, as many of the adaptations shown by the Siberian silver foxes may have occurred prior to the experiment as a result of adaptations to the stresses of the farm environment in previous generations (Lord et al. 2020).

Whatever we decide to call changes in tolerance in human evolution, there is also debate over why and how this may have occurred (discussed in Chapter 4). Different theories have been put forward, ranging from selection for increased prosociality and friendliness (Hare 2017) to selection for reduced reactive aggression (Wrangham 2019), to the effects of secure food resources on female choice for less aggressive males (Gleeson and Kushnick 2018), to the pressures of ecological changes affecting the adaptive advantage of sharing between communities (Spikins et al. 2021). Others argue that alternative selection pressures, such as for self-control, were responsible (Shilton et al. 2020). We often tend to assume that it was unique internal social pressures that drove human self-domestication. However, it is equally possible that external ecological drivers played a key role (Spikins et al. 2021).

Despite the limitations of the term 'self-domestication', and that we are as yet in the early days of understanding how and why these changes take place, there are certainly important parallels in the ways in which hormones, physiology and anatomy change in human evolution that demonstrate similar changes to those seen in domesticated or self-domesticated species (Hare 2017; Wrangham 2014; Wrangham 2019). Many of the changes we see as humans become more externally socially tolerant share similarities with how other animals also react to selection pressures to become more friendly, less aggressive or more 'tame'.

Implications

The implications of humans following a similar pathway of changes in physiology, hormone systems and behaviours to domesticated species (such as dogs) and self-domesticated species (such as bonobos) are profound.

The rate of change seen in experimental and even semi-wild conditions demonstrates that marked changes in emotional capacities and tendencies, or perhaps *temperament*, could have occurred relatively rapidly in evolutionary terms. Extensive changes in behaviour under pressures to reduce aggression or increase approachability can result from even quite subtle changes in physiology, which can take place even over only a few generations. We should not necessarily expect changes in approach or avoidance behaviours to occur over the timescales of hundreds of thousands of years that we often associate with significant evolutionary changes.

The scope of changes occurring under a single selection pressure, from reduced aggression, approachability and eagerness to please to facial shape and pigmentation, also tells us something important. It is easy to assume that human traits evolved *for a reason*, and yet this diversity of traits associated with self-domestication demonstrate the folly of assuming adaptedness of human traits. It can be easy to assume that, if we can create a plausible story about how some aspect of our bodies or brains might have been adaptive, this should explain its existence. However, many, if not most, human traits probably emerged through the complex associations between different genes that came along for the ride when others were selected for, and might even have been a disadvantage.

Complex social emotions are one particular example of our tendency to assume adaptedness. Complex social emotions, created through an interplay of both affective and cognitive empathy (discussed in Chapter 1), are important motivators of our behaviour. We feel social emotions, such as guilt or gratitude, because of our understanding of what other people think or feel about us, and our understanding of what is expected of us or them. These social emotions tend to motivate us to behave in prosocial ways that help others. We can make a plausible argument for why gratitude may have been selected for, starting with reciprocal relationships, which we see in non-human primates, and becoming a basis for strong alliances based on give and take (Allen 2018). Certainly, gratitude plays an important function in our positive social relationships, encouraging support and mutual collaboration (Smith et al. 2017; Wood et al. 2010). Certain genes even predispose people to a greater likelihood of experiencing gratitude (vanOyen Witvliet et al. 2018). However, despite the advantages and link to particular genes, gratitude might equally simply be a side effect of changes in affective and cognitive empathy occurring for other reasons. Other complex social emotions, such as shame, do not even seem to serve even a useful function, with feelings of shame strongly associated with depression and motivating an unhelpful withdrawal from relationships (Gilbert 2000).

We prefer an ordered world, and a meaning to most elements of our existence, but nature does not always provide it.

Perhaps most significantly, the idea that many key changes in our social tendencies could align us with other animals, rather than elevating us above them, challenges our notion of human exceptionalism. We do not feel entirely comfortable with the notion that we might feel 'friendly' to strangers or eager to please others in ways not unlike those of pet dogs. However, appreciating that we are perhaps more animal than we think might be important for many reasons, not least of all in recognising that we are part of nature, and vulnerable to ecological changes as much as any other species.

The advantages of increasing tolerance

There is good reason to think that changes associated with increasing tolerance played a key role in the success and expansion of modern humans as a species.

Increasing tolerance has been argued to be associated with important developments such as reduced aggression and greater egalitarianism through levelling mechanisms (Wrangham 2019), increased collaboration (Hare 2017), more sophisticated language and communication (Thomas and Kirby 2018), enhanced self-awareness and creativity (Zwir et al. 2021), enhanced emotional expressivity in faces (Godinho et al. 2018), and even changes in body cognition, allowing more sophisticated tool use (Bruner and Gleeson 2019). Certainly, a new tolerance and capacity for external

social focus to human communities would have allowed connections to form between living groups and kin groups. At the same time, a reduction in stress reactivity accompanied by increased novelty seeking will have motivated the maintenance of distant social connections, reduced inbreeding, and created regional connected communities. Such connected communities, in turn, reduce the risks imposed by local resource shortfalls (Pisor and Surbeck 2019; Spikins et al. 2021). Forming external allies provides the possibility of creating large-scale resilient networks that buffer effects of ecological changes and, moreover, allow knowledge and culture to spread. Moreover, a certain playfulness, or attraction to novelty, may also at least partly explain extensive dispersions, and attraction towards new ways of doing things (discussed in Chapter 4).

Archaeological evidence supports a picture of many of these important changes in social behaviour appearing initially in Africa after 300,000 years ago and leading to a remarkable global expansion of 'modern humans'.

From around 300,000 years ago, certain populations of humans started to show changes in the crania, such as reductions in brow ridges and other changes in facial form that we associate with increasing tolerance (as discussed in Chapter 6) (Bergström 2021; Stringer and Galway-Witham 2017). At Jebel Irhoud in Morocco, for example, some of the human fossils dating to around 315,000 years ago have more modern human-like features, including a flatter face and much reduced brow ridge (Hublin et al. 2017; Richter et al. 2017). Across Africa, we see a diverse range of archaic and more modern-like characteristics in various fossils (Bräuer 2015). Crania from Omo 1 and Herto in Ethiopia with a more modern cranial shape appear around 195,000 and 165,000 years ago, respectively. These more modern forms are contemporary with a diverse set of other types of human, from robust descendants of *Homo erectus* to small-brained *Homo naledi*, following different evolutionary pathways (discussed in Part 3).

A combination of increasingly challenging and increasingly fragmented environments seems to have driven particular selection pressures on both physical and social characteristics. In this period, we also see material evidence for increased mobility in certain regions of Africa in the form of raw materials travelling further away from the source until their eventual discard. These extended distances of raw material transport may reflect more external-focusing social behaviours in human populations, and a greater ease with which longer-distance movements across many territories could take place. At around 300,000 years ago in the Olorgesailie basin in South Kenya, at a time of increasingly variable environments and periods of resource stress (Potts et al. 2018), we see raw material being procured from a wider area. From typically local raw material distance transfers of around five kilometres, we see new movements of obsidian of around 25 to 50 kilometres, and up to 95 kilometres in certain cases, implying interactions with neighbouring groups (Brooks et al. 2018). The distances over which materials are transported also increase in other regions. Middle Stone Age populations in the Kalahari imported preferred silcrete raw material from up to 295 kilometres, particularly during drier periods (Nash et al. 2013; Nash et al. 2016). Certain populations seem to be more mobile, and better able to negotiate moving through areas usually occupied by particular groups, or even exchanges with them.

Ecological factors play at least some role in these changes. Many environments become more challenging for survival in Africa after half a million years ago. Increasingly, aridification is evident in East Africa, and is associated with extinctions in the South Kenya Rift between 500,000 and 400,000 years ago (Owen et al. 2018). Alternating periods of arid and wetter conditions affected southern African environments, placing pressures on human populations in dry periods and prompting dispersions along wetter corridors (Kutzbach et al. 2020). Across the whole continent, highly diverse ecological contexts, the expansion and contraction of the Sahara, basin structure and variable topography provide a unique environment (Foley 2018) in which distinct subdivided populations seem to have emerged and periodically connected (Bergström 2021; Galway-Witham, Cole, and Stringer 2019; Scerri et al. 2018).

Increasingly harsh environments, environmental unpredictability and landscape diversity may have been significant factors in changing the selective advantages and disadvantages of dispositions towards unfamiliar individuals. Unpredictable environments will have led to an increased frequency of shortfalls in resources. Diverse and fragmented landscapes reduce the synchronicity of shortfalls, however, as different groups would not all have experienced shortfalls at the same time (Campenni, Cronk, and Aktipis 2017). Moreover, optimum conditions for peaceful interaction between groups occur in the most fragmented landscapes, as these are the contexts in which populations can control their interaction and maintain their own integrity (Rutherford et al. 2014). For human societies, pressures to share will have been exacerbated by a reliance on a far greater variety of resources – not only food and water but also flint raw materials for making tools, other resources such as salt (Pisor and Surbeck 2017) or even medicines (Spikins et al. 2021). Initially, changes in disposition towards unfamiliar individuals may simply have meant that interactions at the boundaries between living groups become more friendly and collaborative in nature, encouraging shared resource exploitation in these particular locations. Through time, the nature of intergroup collaboration could have become more sophisticated and, in turn, more effective in reducing the impact of unpredictable resources and frequent shortfalls (discussed in Spikins et al. 2021).

Increasing mobility and interaction is also evident from genetic evidence. For example, excursions of populations out of Africa into Europe led to interbreeding with early Neanderthals around 200,000 to 400,000 years ago (Posth et al. 2016). A modern human jawbone found at Misliya cave in Israel suggests modern humans were in the Near East by 180,000 years ago (Hershkovitz et al. 2018), whilst tooth remains in China also place modern humans there at least 100,000 years ago (Liu, Wu, and Xing 2016). Similarly, archaeological evidence places humans in Saudi Arabia at Jebel Faya as early as 125,000 years ago (Armitage et al. 2011; deMenocal and Stringer 2016; Groucutt et al. 2018). There is also evidence of greater movements within Africa, with climate changes also seeming to play a role in these patterns of migration (Lamb et al. 2018; Petraglia, Breeze, and Groucutt 2019; Rito et al. 2019; Timmermann and Friedrich 2016).

It is only following these anatomical and behavioural changes that we see the successful expansion of modern humans out of Africa, eventually replacing (with some low levels of interbreeding) previous archaic species and expanding into previously unoccupied regions, such as the far northern latitudes, the Americas and Australia (Bergström et al. 2021). Although there may be many questions about the timing and mechanisms of this 'global diaspora', it seems highly plausible that changes in social tolerance played a key role in these developments. Whilst there may also have been changes in cognition or culture during this period, changes in social tolerance (as discussed in Chapter 4) created connected communities, providing genetic

diversity, resilience to resource shortfalls and the cultural transmission of innovations (Spikins 2021).

All of these developments fit a clear picture of human 'progress'. Even the way we phrase changes, in terms of *archaic* or *modern* species (with no commonly accepted alternatives available), imposes a clear concept of progression toward ourselves as the better or 'modern' form. However, there is another side to the changes taking place. Increasing tolerance also brings emotional vulnerabilities. In making us more connected to the feelings of everyone around us, and not just our close kin, developments in potential connectedness and social awareness also bring increased vulnerability to feelings of insecurity when connections are not available, anxieties over what others think or feel about us, and even the predisposition towards other debilitating emotional disorders.

The constraints and disadvantages of increasing tolerance

As we have seen in Chapter 4, evolutionary changes affecting key hormonal responses and associated with increased social tolerance in recent human evolution affect many different realms of social behaviour. Changes in hormones affecting aggressive responses and stress reactivity increase tendencies and capacities to approach unfamiliar others, whilst those in exploratory and bonding hormones influence an increased social and emotional sensitivity.

Rather than a simple success story, increasing tolerance is best seen as more of a complex set of compromises, advantages, disadvantages and constraints. Some attention has been paid to this other side of the story in a focus on how new types of aggression, associated with labelling of outgroups as subhuman, might be associated with human self-domestication (Hare and Woods 2021). However, this alternative form of aggression remains difficult to identify in archaeological evidence, and emotional commitments to defend one's group against perceived others predate this transition (discussed in Chapter 3). Perhaps even more important is another disadvantage brought by tolerance, in this case potentially overlooked owing to our discomfort with vulnerability (discussed in the introduction to this volume). This comes from emotional vulnerabilities we continue to suffer today.

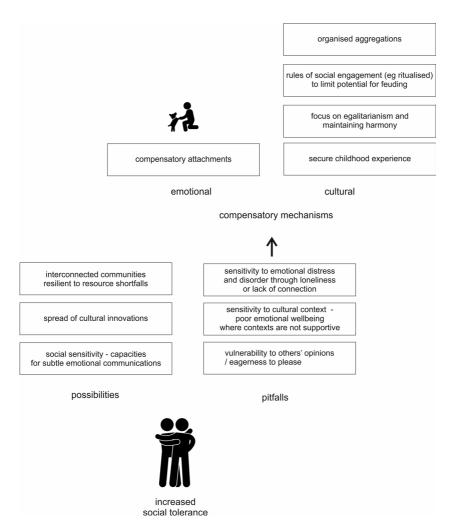


Figure 5.3: Representation of new styles of community connection developing in recent human evolution through neuroendocrine changes, leading to greater external tolerance and approachability. Penny Spikins, CC BY-NC 4.0.

Alongside the potentials that increased tolerance brings come pitfalls at both an individual and a community level, as well as a need for individual and cultural responses to emotional vulnerabilities (see Figure 5.3).

Most obviously, direct effects of recent genetic changes influence human vulnerability to specific emotional and cognitive disorders. Recent changes

in neurological plasticity are associated with the emergence of a greater number of deleterious alleles, bringing heightened susceptibility to the appearance of abnormalities, particularly those affecting cognition (Castellano et al. 2014; Cruz, Vilà, and Webster 2008; Theofanopoulou et al. 2017).

Most effects on our emotional vulnerability are more subtle, however. *Social understanding and being socially sensitive* is, perhaps, best seen as being more of a double-edged sword than a straightforward strength. In domesticated and self-domesticated species, we see better abilities to pick up human social cues, but at the same time as an increased eagerness for human social contact and a vulnerability to insecure attachments, for example. Like these other species, our neurological sensitivity to our social surroundings has come at the price of a greater vulnerability (Sherwood and Gómez-Robles 2017). Both dogs and humans are susceptible to attachment insecurity, for example (Bradshaw 2017). Without socially supportive environments and positive social interactions, both also suffer emotional distress and susceptibility to disorder. Heightened social sensitivities allow for sensitivity to social and cultural context in development, but also bring with them other effects.

This is even more evident when we consider contrasts in social sensitivity within human populations. Individuals found to have *enhanced* social capacities show a greater vulnerability to the effects of harsh social contexts (Assary et al. 2020). These include those associated with enhanced oxytocin-related sensitivities to facial expressions (Marsh 2019) and serotoninrelated sensitivities to social experience (Flasbeck et al. 2019), which elevate abilities to make friends easily and thrive in socially supportive contexts. In unsupportive contexts, these socially adept individuals suffer tendencies to depression and other emotional disorders (Dannlowski et al. 2016; McQuaid et al. 2013), as well as sensitivity to feelings of isolation (McQuaid et al. 2015). Taking an adaptive pathway towards increasing social sensitivity brings with it a notable cost, in terms of emotional wellbeing, which is felt in contexts where there is any lack of caring social support.

Because of recent changes in human evolution, we are all remarkably sensitive to the effects of loneliness, which has an even more pronounced effect on health than obvious physical onslaughts such as smoking (Holt-Lunstad et al. 2015; Leigh-Hunt et al. 2017). Compared with other apes, we also have a far greater desire, and need, for closeness and touch (Bzdok and Dunbar 2020; Hewlett et al. 2019). People who are simply playing an online game, cyberball, even feel acute pain similar to that of physical pain when they are excluded from playing with other contributors (Hartgerink et al. 2015). We are uniquely sensitive to signs of judgements from others, criticisms, or potential loss of status, and are all too prone to remodel these criticisms on ourselves, leading to tendencies towards anxiety or depression (Gilbert et al. 2009). Our drive to connect and belong, which forged large-scale human communities, brought with it heavy individual costs when our longed-for connections are missing.

In order to thrive emotionally we need extensive emotional connections, not only in childhood but throughout our lives. Without socially supportive environments through childhood, or what is perhaps best known as a loving home, we find it hard to handle our complex emotions. Around 25% of people in modern industrialised societies have some level of attachment disorder, or emotional insecurity though insecure attachment to their caregivers as infants or which develops in adulthood (Mikulincer and Shaver 2017), for example, with far-reaching effects. Insecure attachments affect not only trust and the quality of close emotional relationships but also many other aspects of our lives, such as our physiological reactions to challenging situations, our abilities to handle difficult feelings, our risks of suffering emotional disorders, our confidence to explore and even our physical health (Table 5.1).

This effect of emotional insecurity is not limited to childhood; it can also create changes in emotional wellbeing in adults. Even ideological indicators that our environment is not supportive can affect our sense of social and emotional security. Ideals of individualistic competition drive us to self-criticism and damaging levels of perfectionism, for example (Curran and Hill 2017). Subtle cultural effects are even so pervasive that a fascinating, if rather worrying, example of how sensitive we are to social context, even as adults, comes from research into how studying traditional self-interested economics affects social relationships. Economics is a discipline that, traditionally, particularly focused on the concept of individual rational self-interest and thus students felt surrounded by rationally self-interested (rather than

PHYSIOLOGICAL

Attachment insecurity leads to:

- increased distress at stressful events (Mikulincer and Florian 1998)
- greater physiological reaction to betrayal (Lawler-Row et al. 2006)
- increased cortisol levels (Jaremka et al. 2013)
- increased feelings of pain (Davies et al. 2009)
- impairments in immune system function (Gouin and MacNeil 2019; Jaremka et al. 2013)

COGNITIVE/EMOTIONAL

Attachment insecurity leads to:

- reduced abilities to regulate emotions (Mikulincer and Shaver 2018)
- reduced ability to suppress negative thoughts (Gillath et al. 2005)
- greater propensity to depression and anxiety (Bejinaru 2017)
- reduced confidence to explore new situations and new relationships (Feeney and Van Vleet 2010)
- reduced creative problem-solving (Mikulincer, Shaver, and Rom 2011)
- increased reaction of amygdala to threats (Norman et al. 2015)
- impaired prefrontal cortex development (Insel and Winslow 2011; Strathearn 2018)

SOCIAL DYNAMICS

Attachment insecurity leads to:

- reduced compassionate helping (Gillath, Shaver, and Mikulincer 2005; Mikulincer et al. 2005)
- a negative (vs positive) slant on others motivations (Mikulincer and Shaver 2005)
- increased negative orientation towards out-groups (Mikulincer and Shaver 2001; Saleem et al. 2015)
- greater conflict and violence in romantic relationships (Mikulincer and Shaver 2005)
- reduced tendencies to forgive offences or betrayal (Lawler-Row et al. 2006)

Table 5.1: Effects of attachment insecurity on human physiology, cognition, emotions and social dynamics.

caring) social actors in their imagined worlds during their degree. Marwell and Ames (1981), Frank et al. (1993), and more recently Bauman and Rose (2011), explored these effects in now-famous studies. They found that,

as they progressed through their degree, undergraduates in economics became less able to share and develop relationships based on trust, and less willing to contribute to the public good. Effectively, they changed their internal emotional schema towards social relationships, arguably becoming better prepared to survive in their perception of a self-oriented social environment around them. Despite thinking of ourselves to be individual independent beings, resilient to the opinions or attitudes of others around us, we are surprisingly vulnerable to the emotional tone of the social context we have experienced in the past and the one we live in today.

It is not difficult to see that human social sensitivities affect not only individuals but also communities. Individually, we are acutely emotionally vulnerable to our social context. As infants and children, we may benefit from a supportive context and become generous, trusting, confident to explore and emotionally resilient as adults. Alternatively, we may be affected by a lack of support and become less generous, less trusting and lacking in confidence, with effects even felt at the level of our feelings, or pain, or the functioning of our immune system. As adults, the same sensitivities continue to operate, leading us to thrive in supportive social groups and communities where there are supportive ideologies, and suffer in competitive or socially harsh groups, communities or ideologies. However, a larger-cultural-scale supportive community will tend to be populated with individuals who are more generous and collaborative, creating greater resilience through give and take, whilst, in unsupportive contexts, there will be a less collaborative ethic.

Compensatory mechanisms

Societies that have coped stably for thousands of years with the challenges posed by our emotional vulnerability show a number of adaptations that support both individual and collective wellbeing. Modern hunting and gathering societies, in particular, provide a good example. In such societies, people are equally concerned as in industrialised contexts about what others think or feel about them (Wiessner 2014) and, whilst attachment disorders may be rarer, they nonetheless still exist (Briggs 1970). However, over many thousands of years, such communities have learnt ways of providing emotional support that can counteract many of our vulnerabilities. For one thing, the emotional investment in infants is distributed amongst several different individuals who willingly give time and effort towards care of infants and children, providing many alternative sources of emotional support, and making shortfalls in emotionally supportive care much less likely. Children form strong bonds with unrelated adults, as well as with relatives (Hewlett and Lamb 2005; Hewlett, Lamb, and Levendecker 2000). Amongst some groups, such as the Bayaka, infants will spend as long in the arms of their fathers as in their mothers', and are often cared for by many other family members and non-kin (Hewlett, Lamb, and Leyendecker 2000). Moreover, learning is situated in an emotional context in which adults care about children's emotional wellbeing and understanding of the world (Boyette and Hewlett 2017). Furthermore, at a cultural scale, great efforts are made to promote harmony and constrain dominance (Boehm 2012), with constant communication within social groups, as well as great efforts to support social connections between groups through regular aggregations, rituals and celebrations (McDonald and Veth 2012). Rules and rituals also exist to prevent the escalation of conflicts. Many would link modern psychological distress with a loss of the sharing and caring ethic of hunter-gatherer communities (Gilbert 2021). These communities, so often seen as somehow 'primitive', have learnt what works to make societies and individuals resilient over thousands of years of living with our evolved emotional vulnerabilities.

We may think of our emotional vulnerabilities, and the risks they bring of pain and suffering, as weaknesses, but they exist through being essential to a shared communal strength and resilience against hard times. Connected communities would probably not have been possible without emotional vulnerabilities driving a need to connect to others and to belong to a larger community, the desires to feel valued, or concerns about reputation. As we explore in Chapters 8 and 9, other pathways with equally viable, albeit less connected, ways of living also existed. However, modern human ancestors built on motivations to care for others (discussed in Chapters 1 and 2) with recent changes in tolerance, adding further drives for new types of emotional connection. Because we need to belong and make wide social connections, we seek out others beyond our local group when, without such needs, we might be content with our local kin. Because we are driven to explore, we like to meet new and different peoples. Because we are sensitive to others' judgements, we seek to fulfil social roles and be accepted and respected. Because we are prone to loneliness, we seek extensive networks of friends and allies. Even expressions of vulnerability themselves promote trust and social connection (Evans and Krueger 2009; Strohkorb Sebo, Traeger, and Jung 2018). Furthermore, changes in human face shapes over the last 100,000 years allow much greater expression of emotions that make us vulnerable, such as insecurity or sympathy (Godinho, Spikins and O'Higgins 2018).

Our emotional vulnerabilities may also explain some of our uniquely human compensatory mechanisms. Whilst our desires to feel socially connected, and our need for affection, make us vulnerable to any lack of social support, they seem to have also provoked new ways of generating a feeling of belonging and connection to compensate for this vulnerability.

Human abilities to compensate for our emotional vulnerabilities through new types of support go well beyond those seen in other animals. Animal orphans, such as infant chimpanzees, sometimes form attachments to new parents, and in some cases these parents may even be a different species. However, for humans, compensatory attachments are widespread and go well beyond any replacement parent. We form much more common and in-depth attachments to non-human animals, which often play an important role in our lives. Yet, compensatory attachments that bolster our emotional wellbeing go well beyond other living beings and extend to spiritual beings, or even objects. As children, we often have imaginary friends or personified objects (such as a favourite teddy bear), with their own characters and personalities, for example, with personified objects being found across many different cultures. As adults, it is common to believe in an invisible and intangible god (Mackendrick 2012). Like imaginary companions, beliefs in spiritual beings often come to the fore at times of loneliness or anxiety, and comforting spiritual beings can have a significant impact on emotional wellbeing (Lenfesty and Fikes 2017). Compensatory attachments of other kinds, such as to pets or objects, come to the fore in adults in response to social isolation or loneliness (Niemyjska and Drat-Ruszczak 2013). Perhaps rather surprisingly, many people find greater comfort from their pets than their relatives (Serpell 2016), or feel closer to their god than to their friends (Niemyjska and Drat-Ruszczak 2013). Pets (Kurdek 2008) and objects (Bell and Spikins 2018b; Keefer and Landau 2014; Keefer et al. 2012) can act as psychological attachment figures. Much like a parent, they function in the same way to bolster confidence and wellbeing at times of insecurity. These compensatory attachments are extraordinarily rare, if even ever recorded, in other animals.

Whilst most sources of emotional support remain invisible archaeologically, some forms of compensatory attachments leave certain visible traces of their existence. In the following chapters, we will explore two examples. Firstly, in Chapter 6, we will consider a new attachment to cherished personal possessions, appearing after 100,000 years ago. Secondly, in Chapter 7, we will consider a new attachment to particular social animals, dogs, which appeared in the same period.

Like the Siberian foxes described at the start of this chapter, subtle changes in emotional responses in our ancestors had far-reaching effects on our lives.

Conclusions

Despite sounding rather bizarre as a concept, the notion that human emotional capacities and tendencies have travelled along similar pathways to those of domesticated species, such as dogs, or 'self-domesticated' species, such as bonobos, is broadly supported by genetic and anatomical evidence.

Quite why and how this transformation took place remains hotly debated. There are plausible arguments around internal causes, such as general pressures towards increasing friendliness throughout human evolution or selection pressures against reactive aggression, as well as external effects of ecological changes. Whatever the precise explanation, that these changes bring us closer to other animals, rather than further away, is significant to our perspectives of 'progress' in human origins.

Transformations in tolerance and friendliness appear to have been key to enabling connected communities to emerge, providing resilience to resource shortfalls through sharing beyond local groups. In turn, connected communities allow for innovations to spread rapidly, enabling quick technological responses to environmental changes. However, increasing social tolerance also brings disadvantages. Social sensitivity during development leaves individuals vulnerable to unsupportive contexts, with insecure attachments having widespread effects in many different realms of social life and even physical health. Compensatory cultural mechanisms to facilitate social connections such as aggregations may have partly mitigated these vulnerabilities. Equally, compensatory attachments to non-human beings may also have provided emotional comfort at times of stress.

Key points

- Human emotional capacities and tendencies towards increased tolerance in recent human evolution (after 300,000 years ago) seem to have followed similar paths to those seen in domesticated and self-domesticated species, with similar changes seen in anatomical and genetic evidence.
- The reasons for human 'self-domestication', as well as precisely what this means, remain debated.
- At the scale of human communities, increases in social tolerance provide the basis for the emergence of large-scale interconnected societies, which are resilient to resource shortfalls and are technologically responsive to ecological changes.
- At the scale of individuals, increased tolerance brings remarkable emotional sensitivities, but also vulnerabilities to the effects of insecure or unsupportive development.
- Compensatory attachments beyond those to other people may have emerged to provide additional emotional support at times of stress.

References

- Allen, Summer. 2018. The Science of Gratitude. A white paper prepared for the John Templeton Foundation by the Greater Good Science Center at UC Berkeley. Available at: https://ggsc.berkeley.edu/images/uploads /GGSC-JTF_White_Paper-Gratitude-FINAL.pdf?_ga=2.217126422 .1217948920.1544632649-1208319986.1540629117. Accessed 01/05/21.
- Armitage, Simon J., Sabah A. Jasim, Anthony E. Marks, Adrian G. Parker, Vitaly I. Usik, and Hans-Peter Uerpmann. 2011. 'The Southern Route "out of Africa": Evidence for an Early Expansion of Modern Humans into Arabia.' *Science* 331 (6016): 453–56.
- Assary, Elham, Helena M. S. Zavos, Eva Krapohl, Robert Keers, and Michael Pluess. 2020. 'Genetic Architecture of Environmental Sensitivity Reflects Multiple Heritable Components: A Twin Study with Adolescents.' *Molecular Psychiatry* June. DOI: https://doi.org/10.1038/s41380-020-0783-8.
- Bauman, Yoram, and Elaina Rose. 2011. 'Selection or Indoctrination: Why Do Economics Students Donate Less than the Rest?' *Journal of Economic Behavior & Organization* 79 (3): 318–27.
- Bejinaru, Mona-Maria. 2017. 'Effects of Repeated Attachment Security Priming on Depression and Anxiety in a Clinical Sample.' Doctoral thesis, University of Southampton. Available at: https://eprints.soton.ac.uk /411087. Accessed 01/05/21.
- Bell, Taryn, and Penny Spikins. 2018. 'The Object of My Affection: The Material Culture of Attachment'. *Time and Mind* 11 (1): 23–39.
- Belyaev, D. K., I. Z. Plyusnina, and L. N. Trut. 1985. 'Domestication in the Silver Fox (Vulpes Fulvus Desm): Changes in Physiological Boundaries of the Sensitive Period of Primary Socialization.' *Applied Animal Behaviour Science* 13 (4): 359–70.
- Belyaev, D. K., & Trut, L. N. 1975. 'Some Genetic and Endocrine Effects of Selection for Domestication in Silver Foxes'. In: Michael W. Fox (ed.) The Wild Canids. Their Systematics, Behavioral Ecology and Evolution. New York: Van Nostrand Reinhold: 416–26.
- Bergström, Anders, Chris Stringer, Mateja Hajdinjak, Eleanor M. L. Scerri, and Pontus Skoglund. 2021. 'Origins of Modern Human Ancestry'. *Nature* 590 (7845): 229–37.
- Boehm, Christopher. 2012. *Moral Origins: The Evolution of Virtue, Altruism, and Shame*. New York: Basic Books.

Boyette, Adam H., and Barry S. Hewlett. 2017. 'Teaching in Hunter-Gatherers.' *Review of Philosophy and Psychology* 9: 771–97.

Brace, C. Loring, Karen R. Rosenberg, and Kevin D. Hunt. 1987. 'Gradual Change in Human Tooth Size in the Late Pleistocene and Post-Pleistocene.' *Evolution; International Journal of Organic Evolution* 41 (4): 705–20.

- Bradshaw, John. 2017. *The Animals Among Us: The New Science of Anthrozoology*. Penguin.
- Bräuer, Günter. 2015. 'Origin of Modern Humans.' In: Winfried Henke and Ian Tattersall (eds.) *Handbook of Paleoanthropology*: 1749–79. Berlin: Springer.
- Briggs, Jean L. 1970. *Never in Anger: Portrait of an Eskimo Family*. Cambridge: Harvard University Press.
- Brooks, Alison S., John E. Yellen, Richard Potts, Anna K. Behrensmeyer, Alan L. Deino, David E. Leslie, Stanley H. Ambrose, et al. 2018. 'Long-Distance Stone Transport and Pigment Use in the Earliest Middle Stone Age.' *Science* 360 (6384): 90–94.
- Bruner, Emiliano, and Ben T. Gleeson. 2019. 'Body Cognition and Self-Domestication in Human Evolution.' *Frontiers in Psychology* 10 (May): 1111.
- Bzdok, Danilo, and Robin I. M. Dunbar. 2020. 'The Neurobiology of Social Distance.' *Trends in Cognitive Sciences* June. DOI: https://doi.org/10.1016/j.tics.2020.05.016.
- Campenni, Marco, Lee Cronk, and Athena Aktipis. 2017. 'Correlated Disasters and Need-Based Transfers: The Limits of Risk Pooling Systems in Simulated Ecologies.' *bioRxiv*. DOI: https://doi.org/10.1101/230607.
- Castellano, Sergi, Genís Parra, Federico A. Sánchez-Quinto, Fernando Racimo, Martin Kuhlwilm, Martin Kircher, Susanna Sawyer, et al. 2014. 'Patterns of Coding Variation in the Complete Exomes of Three Neandertals.' *Proceedings of the National Academy of Sciences of the United States of America* 111 (18): 6666–71.
- Cieri, Robert L., Steven E. Churchill, Robert G. Franciscus, Jingzhi Tan, and Brian Hare. 2014. 'Craniofacial Feminization, Social Tolerance, and the Origins of Behavioral Modernity.' *Current Anthropology* 55 (4): 419–43.
- Cruz, Fernando, Carles Vilà, and Matthew T. Webster. 2008. 'The Legacy of Domestication: Accumulation of Deleterious Mutations in the Dog Genome.' *Molecular Biology and Evolution* 25 (11): 2331–36.
- Curran, Thomas, and Andrew P. Hill. 2017. 'Perfectionism Is Increasing Over Time: A Meta-Analysis of Birth Cohort Differences From 1989 to 2016.' *Psychological Bulletin* 145 (4): 410–29.

- Dannlowski, Udo, Harald Kugel, Dominik Grotegerd, Ronny Redlich, Nils Opel, Katharina Dohm, Dario Zaremba, et al. 2016. 'Disadvantage of Social Sensitivity: Interaction of Oxytocin Receptor Genotype and Child Maltreatment on Brain Structure'. *Biological Psychiatry* 80 (5): 398–405.
- Davies, K. A., G. J. Macfarlane, J. McBeth, R. Morriss, and C. Dickens. 2009. 'Insecure Attachment Style Is Associated with Chronic Widespread Pain.' *Pain* 143 (3): 200–205.
- deMenocal, Peter B., and Chris Stringer. 2016. 'Human Migration: Climate and the Peopling of the World'. *Nature* 538 (7623): 49–50.
- Evans, A. M., and J. I. Krueger. 2009. 'The Psychology (and Economics) of Trust.' Social and Personality Psychology Compass 3 (6): 1003–1007.
- Feeney, Brooke C., and Meredith Van Vleet. 2010. 'Growing through Attachment: The Interplay of Attachment and Exploration in Adulthood.' *Journal of Social and Personal Relationships* 27 (2): 226–34.
- Flasbeck, Vera, Dirk Moser, Johanna Pakusch, Robert Kumsta, and Martin Brüne. 2019. 'The Association between Childhood Maltreatment and Empathic Perspective Taking Is Moderated by the 5-HTT Linked Polymorphic Region: Another Example of "Differential Susceptibility". PLoS One 14 (12): e0226737.
- Foley, Robert A. 2018. 'Evolutionary Geography and the Afrotropical Model of Hominin Evolution'. *Bulletins et Mémoires de La Société d'Anthropologie de Paris* 30 (1–2): 17–31.
- Frank, Robert H., Thomas Gilovich, and Dennis T. Regan. 1993. 'Does Studying Economics Inhibit Cooperation?' *The Journal of Economic Perspectives: A Journal of the American Economic Association* 7 (2): 159–71.
- Galway-Witham, Julia, James Cole, and Chris Stringer. 2019. 'Aspects of Human Physical and Behavioural Evolution during the Last 1 Million Years'. *Journal of Quaternary Science* 34 (6): 355–78.
- Geiger, Madeleine, Marcelo R. Sánchez-Villagra, and Anna K. Lindholm. 2018.'A Longitudinal Study of Phenotypic Changes in Early Domestication of House Mice.' *Royal Society Open Science* 5 (3): 172099.
- Gilbert, Paul. 2000. 'The Relationship of Shame, Social Anxiety and Depression: The Role of the Evaluation of Social Rank.' *Clinical Psychology & Psychotherapy* 7 (3): 174–89.
- Gilbert, Paul. 2021. 'Creating a Compassionate World: Addressing the Conflicts Between Sharing and Caring Versus Controlling and Holding Evolved Strategies.' *Frontiers in Psychology* 11: 3572.

- Gilbert, Paul, Kirsten McEwan, Rebecca Bellew, Alison Mills, and Corinne Gale. 2009. 'The Dark Side of Competition: How Competitive Behaviour and Striving to Avoid Inferiority Are Linked to Depression, Anxiety, Stress and Self-Harm'. *Psychology and Psychotherapy: Theory, Research and Practice* 82 (2): 123–36.
- Gillath, Omri, Silvia A. Bunge, Phillip R. Shaver, Carter Wendelken, and Mario Mikulincer. 2005. 'Attachment-Style Differences in the Ability to Suppress Negative Thoughts: Exploring the Neural Correlates.' *NeuroImage* 28 (4): 835–47.
- Gillath, Omri, Phillip R. Shaver, and Mario Mikulincer. 2005. 'An Attachment-Theoretical Approach to Compassion and Altruism.' In: Paul Gilbert (ed.) *Compassion: Conceptualisations, Research and Use in Psychotherapy*: 121–47. New York: Routledge.
- Gleeson, Ben Thomas, and Geoff Kushnick. 2018. 'Female Status, Food Security, and Stature Sexual Dimorphism: Testing Mate Choice as a Mechanism in Human Self-Domestication.' *American Journal of Physical Anthropology* 167 (3): 458–69.
- Godinho, Ricardo Miguel, Penny Spikins, and Paul O'Higgins. 2018. 'Supraorbital Morphology and Social Dynamics in Human Evolution.' *Nature Ecology & Evolution* 2: 956–61.
- Gouin, Jean-Philippe, and Sasha MacNeil. 2019. 'Attachment Style and Changes in Systemic Inflammation Following Migration to a New Country among International Students'. *Attachment & Human Development* 21 (1): 38–56.
- Groucutt, Huw S., Rainer Grün, Iyad A. S. Zalmout, Nick A. Drake, Simon J. Armitage, Ian Candy, Richard Clark-Wilson, et al. 2018. 'Homo Sapiens in Arabia by 85,000 Years Ago.' *Nature Ecology & Evolution* 2 (5): 800–809.
- Hare, Brian. 2017. 'Survival of the Friendliest: Homo Sapiens Evolved via Selection for Prosociality'. *Annual Review of Psychology* 68: 155–86.
- Hare, Brian, Irene Plyusnina, Natalie Ignacio, Olesya Schepina, Anna Stepika, Richard Wrangham, and Lyudmila Trut. 2005. 'Social Cognitive Evolution in Captive Foxes Is a Correlated by-Product of Experimental Domestication.' *Current Biology: CB* 15 (3): 226–30.
- Hare, Brian, Victoria Wobber, and Richard Wrangham. 2012. 'The Self-Domestication Hypothesis: Evolution of Bonobo Psychology Is Due to Selection against Aggression.' *Animal Behaviour* 83 (3): 573–85.

- Hare, Brian, and Vanessa Woods. 2021. *Survival of the Friendliest: Understanding Our Origins and Rediscovering Our Common Humanity*. Random House.
- Hartgerink, Chris H. J., Ilja van Beest, Jelte M. Wicherts, and Kipling D.
 Williams. 2015. 'The Ordinal Effects of Ostracism: A Meta-Analysis of 120 Cyberball Studies.' *PLoS One* 10 (5): e0127002.
- Hernádi, Anna, Anna Kis, Borbála Turcsán, and József Topál. 2012. 'Man's Underground Best Friend: Domestic Ferrets, Unlike the Wild Forms, Show Evidence of Dog-Like Social-Cognitive Skills.' *PLoS One* 7 (8): e43267.
- Hershkovitz, Israel, Gerhard W. Weber, Rolf Quam, Mathieu Duval, Rainer Grün, Leslie Kinsley, Avner Ayalon, et al. 2018. 'The Earliest Modern Humans Outside Africa.' *Science* 359 (6374): 456–59.
- Hewlett, Barry S., Jean Hudson, Adam H. Boyette, and Hillary N. Fouts. 2019.
 'Intimate Living: Sharing Space among Aka and Other Hunter-Gatherers.'
 In: Noa Lavi and David E. Friesem (eds.) *Towards a Broader View of Hunter Gatherer Sharing*: 39–56. McDonald Institute Conversations. Cambridge: McDonald Institute for Archaeological Research.
- Hewlett, Barry S., and Michael E. Lamb. 2005. *Hunter-Gatherer Childhoods: Evolutionary, Developmental, and Cultural Perspectives*. Transaction.
- Hewlett, Barry S., Michael E. Lamb, Birgit Leyendecker, and Axel Schölmerich. 2000. 'Internal Working Models, Trust, and Sharing among Foragers.' *Current Anthropology* 41 (2): 287–96.
- Holt-Lunstad, Julianne, Timothy B. Smith, Mark Baker, Tyler Harris, and David Stephenson. 2015. 'Loneliness and Social Isolation as Risk Factors for Mortality: A Meta-Analytic Review.' Perspectives on Psychological Science: A Journal of the Association for Psychological Science 10 (2): 227–37.
- Hublin, Jean-Jacques, Abdelouahed Ben-Ncer, Shara E. Bailey, Sarah E. Freidline, Simon Neubauer, Matthew M. Skinner, Inga Bergmann, et al. 2017. 'New Fossils from Jebel Irhoud, Morocco and the Pan-African Origin of Homo Sapiens.' *Nature* 546 (7657): 289–92.
- Insel, Thomas R., and James T. Winslow. 2011. 'The Neurobiology of Social Attachment.' In: Dennis Charney and Eric Nestler (eds.) *Neurobiology of Mental Illness*: 1337–48. Oxford: Oxford University Press.
- Jaremka, Lisa M., Ronald Glaser, Timothy J. Loving, William B. Malarkey, Jeffrey R. Stowell, and Janice K. Kiecolt-Glaser. 2013. 'Attachment Anxiety Is Linked to Alterations in Cortisol Production and Cellular Immunity.' *Psychological Science* 24 (3): 272–79.

- Keefer, Lucas A., Mark J. Landau, Zachary K. Rothschild, and Daniel Sullivan. 2012. 'Attachment to Objects as Compensation for Close Others' Perceived Unreliability.' *Journal of Experimental Social Psychology* 48 (4): 912–17.
- Keefer, Lucas A., and Mark J. Landau. 2014. 'Non-human Support: Broadening the Scope of Attachment Theory.' Social and Personality Psychology Compass 8 (9): 524–35.
- Kurdek, Lawrence A. 2008. 'Pet Dogs as Attachment Figures.' *Journal of Social and Personal Relationships* 25 (2): 247–66.
- Kutzbach, John E., Jian Guan, Feng He, Andrew S. Cohen, Ian J. Orland, and Guangshan Chen. 2020. 'African Climate Response to Orbital and Glacial Forcing in 140,000-Y Simulation with Implications for Early Modern Human Environments.' Proceedings of the National Academy of Sciences of the United States of America 117 (5): 2255–64.
- Lamb, Henry F., C. Richard Bates, Charlotte L. Bryant, Sarah J. Davies, Dei G. Huws, Michael H. Marshall, Helen M. Roberts, and Harry Toland. 2018. '150,000-Year Palaeoclimate Record from Northern Ethiopia Supports Early, Multiple Dispersals of Modern Humans from Africa.' Scientific Reports 8 (1): 1077.
- Lawler-Row, Kathleen A., Jarred W. Younger, Rachel L. Piferi, and Warren H. Jones. 2006. 'The Role of Adult Attachment Style in Forgiveness Following an Interpersonal Offense.' *Journal of Counseling & Development* 84 (4): 493–502.
- Leigh-Hunt, N., D. Bagguley, K. Bash, V. Turner, S. Turnbull, N. Valtorta, and W. Caan. 2017. 'An Overview of Systematic Reviews on the Public Health Consequences of Social Isolation and Loneliness.' *Public Health* 152 (November): 157–71.
- Lenfesty, Hillary L., and Thomas G. Fikes. 2017. 'How Does the Evolution of the Mammalian Autonomic Nervous System Help to Explain Religious Prosociality?' *Religion, Brain & Behavior* 7 (4): 305–8.
- Liu, W., X. J. Wu, and S. Xing. 2016. 'Emergence and Dispersal of Modern Humans: The Fossil Evidence from China.' Acta Anthropologica Sinica 35 (2): 161–71.
- Lord, Kathryn A., Greger Larson, Raymond P. Coppinger, and Elinor K. Karlsson. 2020. 'The History of Farm Foxes Undermines the Animal Domestication Syndrome.' *Trends in Ecology & Evolution* 35 (2): 125–36.
- Mackendrick, Kenneth G. 2012. 'We Have an Imaginary Friend in Jesus: What Can Imaginary Companions Teach Us About Religion?' *Implicit Religion* 15 (1). DOI: https://dx.doi.org/10.1558/imre.v15i1.61.

- Marsh, Abigail A. 2019. 'The Caring Continuum: Evolved Hormonal and Proximal Mechanisms Explain Prosocial and Antisocial Extremes.' *Annual Review of Psychology* 70 (January): 347–71.
- Marwell, Gerald, and Ruth E. Ames. 1981. 'Economists Free Ride, Does Anyone Else? Experiments on the Provision of Public Goods, IV.' *Journal of Public Economics* 15 (3): 295–310.
- McDonald, Jo, and Peter Veth. 2012. 'The Social Dynamics of Aggregation and Dispersal in the Western Desert.' In: Jo McDonald and Peter Veth (eds.) *A Companion to Rock Art*: 90–102. Chichester: Wiley-Blackwell.
- McQuaid, Robyn J., Opal A. McInnis, Kimberly Matheson, and Hymie Anisman. 2015. 'Distress of Ostracism: Oxytocin Receptor Gene Polymorphism Confers Sensitivity to Social Exclusion.' Social Cognitive and Affective Neuroscience 10 (8): 1153–59.
- McQuaid, Robyn J., Opal A. McInnis, John D. Stead, Kimberly Matheson, and Hymie Anisman. 2013. 'A Paradoxical Association of an Oxytocin Receptor Gene Polymorphism: Early-Life Adversity and Vulnerability to Depression.' *Frontiers in Neuroscience* 7 (July): 128.
- Mikulincer, Mario, and Phillip R. Shaver. 2005. 'Attachment Theory and Emotions in Close Relationships: Exploring the Attachment-Related Dynamics of Emotional Reactions to Relational Events.' *Personal Relationships* 12 (2): 149–68.
- Mikulincer, Mario, and Phillip R. Shaver. 2018. 'Attachment Orientations and Emotion Regulation.' *Current Opinion in Psychology* 25 (February): 6–10.
- Mikulincer, Mario, Phillip R. Shaver, Omri Gillath, and Rachel A. Nitzberg. 2005. 'Attachment, Caregiving, and Altruism: Boosting Attachment Security Increases Compassion and Helping.' *Journal of Personality and Social Psychology* 89 (5): 817–39.
- Mikulincer, Mario, Phillip R. Shaver, and Eldad Rom. 2011. 'The Effects of Implicit and Explicit Security Priming on Creative Problem Solving.' *Cognition & Emotion* 25 (3): 519–31.
- Mikulincer, Mario, and Viktor Florian. 1998. 'The Relationship between Adult Attachment Styles and Emotional and Cognitive Reactions to Stressful Events.' In: J. A. Simpson and W. S. Rholes (eds.) *Attachment Theory and Close Relationships*: 143–65. New York: Guilford Press.
- Mikulincer, Mario, and Phillip R. Shaver. 2001. 'Attachment Theory and Intergroup Bias: Evidence That Priming the Secure Base Schema Attenuates Negative Reactions to Out-Groups.' *Journal of Personality and Social Psychology* 81 (1): 97–115.

- Mikulincer, Mario, and Phillip R. Shaver. 2017. *Attachment in Adulthood: Structure, Dynamics, and Change*. 2nd ed. London: Guilford Press.
- Nash, David J., Sheila Coulson, Sigrid Staurset, J. Stewart Ullyott, Mosarwa Babutsi, Laurence Hopkinson, and Martin P. Smith. 2013. 'Provenancing of Silcrete Raw Materials Indicates Long-Distance Transport to Tsodilo Hills, Botswana, during the Middle Stone Age.' *Journal of Human Evolution* 64 (4): 280–88.
- Nash, David J., Sheila Coulson, Sigrid Staurset, J. Stewart Ullyott, Mosarwa Babutsi, and Martin P. Smith. 2016. 'Going the Distance: Mapping Mobility in the Kalahari Desert during the Middle Stone Age through Multi-Site Geochemical Provenancing of Silcrete Artefacts.' *Journal of Human Evolution* 96 (July): 113–33.
- Niemyjska, Aleksandra, and Krystyna Drat-Ruszczak. 2013. 'When There Is Nobody, Angels Begin to Fly: Supernatural Imagery Elicited by a Loss of Social Connection'. *Social Cognition* 31 (1): 57–71.
- Norman, Luke, Natalia Lawrence, Andrew Iles, Abdelmalek Benattayallah, and Anke Karl. 2015. 'Attachment-Security Priming Attenuates Amygdala Activation to Social and Linguistic Threat.' *Social Cognitive and Affective Neuroscience* 10 (6): 832–39.
- Owen, R. Bernhart, Veronica M. Muiruri, Tim K. Lowenstein, Robin W. Renaut, Nathan Rabideaux, Shangde Luo, Alan L. Deino, et al. 2018. 'Progressive Aridification in East Africa over the Last Half Million Years and Implications for Human Evolution.' *Proceedings of the National Academy of Sciences of the United States of America* 115 (44): 11174–79.
- Parsons, K. J., Anders Rigg, A. J. Conith, A. C. Kitchener, S. Harris, and Haoyu Zhu. 2020. 'Skull Morphology Diverges between Urban and Rural Populations of Red Foxes Mirroring Patterns of Domestication and Macroevolution.' *Proceedings. Biological Sciences/The Royal Society* 287 (June): 20200763.
- Petraglia, Michael D., Paul S. Breeze, and Huw S. Groucutt. 2019. 'Blue Arabia, Green Arabia: Examining Human Colonisation and Dispersal Models.'
 In: Najeeb M. A. Rasul and Ian C. F. Stewart (eds.) *Geological Setting, Palaeoenvironment and Archaeology of the Red Sea*: 675–83. Cham: Springer.
- Pisor, Anne C., and Martin Surbeck. 2017. 'Tolerance in Intergroup Encounters: Payoffs and Plasticity in Non-Human Primates and Humans.' *PeerJ Preprints* 5: e3400v3401.
- Pisor, Anne C., and Martin Surbeck. 2019. 'The Evolution of Intergroup Tolerance in Nonhuman Primates and Humans.' *Evolutionary Anthropology* 28 (4): 210–23.

- Posth, Cosimo, Gabriel Renaud, Alissa Mittnik, Dorothée G. Drucker, Hélène Rougier, Christophe Cupillard, Frédérique Valentin, et al. 2016. 'Pleistocene Mitochondrial Genomes Suggest a Single Major Dispersal of Non-Africans and a Late Glacial Population Turnover in Europe.' *Current Biology: CB* 26 (6): 827–33.
- Potts, Richard, Anna K. Behrensmeyer, J. Tyler Faith, Christian A. Tryon, Alison S. Brooks, John E. Yellen, Alan L. Deino, et al. 2018. 'Environmental Dynamics during the Onset of the Middle Stone Age in Eastern Africa.' *Science* 360 (6384): 86–90.
- Richter, Daniel, Rainer Grün, Renaud Joannes-Boyau, Teresa E. Steele, Fethi Amani, Mathieu Rué, Paul Fernandes, et al. 2017. 'The Age of the Hominin Fossils from Jebel Irhoud, Morocco, and the Origins of the Middle Stone Age.' *Nature* 546 (7657): 293–96.
- Rito, Teresa, Daniel Vieira, Marina Silva, Eduardo Conde-Sousa, Luísa Pereira, Paul Mellars, Martin B. Richards, and Pedro Soares. 2019. 'A Dispersal of Homo Sapiens from Southern to Eastern Africa Immediately Preceded the out-of-Africa Migration.' *Scientific Reports* 9 (1): 4728.
- Rutherford, Alex, Dion Harmon, Justin Werfel, Alexander S. Gard-Murray, Shlomiya Bar-Yam, Andreas Gros, Ramon Xulvi-Brunet, and Yaneer Bar-Yam. 2014. 'Good Fences: The Importance of Setting Boundaries for Peaceful Coexistence'. *PLoS One* 9 (5): e95660.
- Saleem, Muniba, Sara Prot, Mina Cikara, Ben C. P. Lam, Craig A. Anderson, and Margareta Jelic. 2015. 'Cutting Gordian Knots: Reducing Prejudice Through Attachment Security'. *Personality & Social Psychology Bulletin* 41 (11): 1560–74.
- Sánchez-Villagra, Marcelo R., and Carel P. van Schaik. 2019. 'Evaluating the Self-domestication Hypothesis of Human Evolution.' *Evolutionary Anthropology* 28 (3): 133–43.
- Scerri, Eleanor M. L., Mark G. Thomas, Andrea Manica, Philipp Gunz, Jay T. Stock, Chris Stringer, Matt Grove, et al. 2018. 'Did Our Species Evolve in Subdivided Populations across Africa, and Why Does It Matter?' Trends in Ecology & Evolution 33 (8): 582–94.
- Serpell, James A. 2016. *The Domestic Dog.* 2nd ed. Cambridge: Cambridge University Press.
- Sherwood, Chet C., and Aida Gómez-Robles. 2017. 'Brain Plasticity and Human Evolution,' Annual Review of Anthropology 46: 399–419.
- Shilton, Dor, Mati Breski, Daniel Dor, and Eva Jablonka. 2020. 'Human Social Evolution: Self-Domestication or Self-Control?' *Frontiers in Psychology* 11: 134.

- Singh, Nandini, Frank W. Albert, Irina Plyusnina, Lyudmila Trut, Svante Pääbo, and Katerina Harvati. 2017. 'Facial Shape Differences between Rats Selected for Tame and Aggressive Behaviors'. *PLoS One* 12 (4): e0175043.
- Smith, Adam, Eric J. Pedersen, Daniel E. Forster, Michael E. McCullough, and Debra Lieberman. 2017. 'Cooperation: The Roles of Interpersonal Value and Gratitude'. Evolution and Human Behavior: Official Journal of the Human Behavior and Evolution Society 38 (6): 695–703.
- Spikins, Penny, Jennifer French, Seren John-Wood, and Calvin Dytham. 2021. 'Theoretical and Methodological Approaches to Ecological Changes, Social Behaviour and Human Intergroup Tolerance 300,000 to 30,000 Bp.' *Journal of Archaeological Method and Theory* 28: 53–75.
- Strathearn, Lane. 2018. 'Exploring the Neurobiology of Attachment.' In: Peter Fonagy, Linda Mayes, and Mary Target (eds.) *Developmental Science and Psychoanalysis: Integration and Innovation*. 1st ed.: 117–40. London: Routledge.
- Stringer, Chris, and Julia Galway-Witham. 2017. 'Palaeoanthropology: On the Origin of Our Species.' *Nature* 546: 212–14.
- Strohkorb Sebo, S., M. Traeger, and M. Jung. 2018. 'The Ripple Effects of Vulnerability: The Effects of a Robot's Vulnerable Behavior on Trust in Human-Robot Teams.' HRI '18: Proceedings of the 2018 ACM/IEEE International Conference on Human-Robot Interaction, February 2018: 178– 86. DOI: http://dx.doi.org/10.1145/3171221.3171275.
- Theofanopoulou, Constantina, Simone Gastaldon, Thomas O'Rourke, Bridget D. Samuels, Pedro Tiago Martins, Francesco Delogu, Saleh Alamri, and Cedric Boeckx. 2017. 'Self-Domestication in Homo Sapiens: Insights from Comparative Genomics.' *PLoS One* 12 (10): e0185306.
- Thomas, James, and Simon Kirby. 2018. 'Self Domestication and the Evolution of Language'. *Biology & Philosophy* 33 (9). DOI: https://doi.org/10.1007 /s10539-018-9612-8.
- Timmermann, Axel, and Tobias Friedrich. 2016. 'Late Pleistocene Climate Drivers of Early Human Migration.' *Nature* 538 (7623): 92–95.
- Trut, Lyudmila, Irina Oskina, and Anastasiya Kharlamova. 2009. 'Animal Evolution during Domestication: The Domesticated Fox as a Model.' *BioEssays: News and Reviews in Molecular, Cellular and Developmental Biology* 31 (3): 349–60.
- vanOyen Witvliet, Charlotte, Lindsey Root Luna, Jill V. VanderStoep, Robert D. Vlisides-Henry, Trechaun Gonzalez, and Gerald D. Griffin. 2018. 'OXTR rs53576 Genotype and Gender Predict Trait Gratitude.' *The Journal of Positive Psychology* 14 (4): 1–10.

- Wiessner, Polly. 2014. 'Embers of Society: Firelight Talk among the Ju/'hoansi Bushmen.' *Proceedings of the National Academy of Sciences of the United States of America* 111 (39): 14027–35.
- Wilkins, Adam S., Richard W. Wrangham, and W. Tecumseh Fitch. 2014. 'The 'Domestication Syndrome' in Mammals: A Unified Explanation Based on Neural Crest Cell Behavior and Genetics'. *Genetics* 197 (3): 795–808.
- Wood, Alex M., Jeffrey J. Froh, and Adam W. A. Geraghty. 2010. 'Gratitude and Well-Being: A Review and Theoretical Integration.' *Clinical Psychology Review* 30 (7): 890–905.
- Wrangham, Richard. 2014. *Did Homo Sapiens Self-Domesticate?* Presented at the CARTA: Domestication and Human Evolution, Salk Institute, 10 October. Available at: https://carta.anthropogeny.org/events/sessions /did-homo-sapiens-self-domesticate. Accessed 21/06/21.
- Wrangham, Richard W. 2019. 'Potential Sources of Homo Sapiens' Self-Domestication.' *Frontiers in Psychology* 10: 1914.
- Zwir, I., C. Del-Val, M. Hintsanen, K. M. Cloninger, R. Romero-Zaliz, A. Mesa, J. Arnedo, et al. 2021. 'Evolution of Genetic Networks for Human Creativity.' *Molecular Psychiatry* April. DOI: https://doi.org/10.1038/s41380-021 -01097-y.

CHAPTER 6

Comforting Things: cherished possessions as sources of social comfort and security, from the Palaeolithic to the present

Abstract

All around us, almost all the time, we see objects with no obvious function that seem to play an important role in our lives. This apparently bizarre obsession with non-functional objects is one of the most obvious differences between ourselves and other animals. Our lives are filled with all kinds of objects, not just those with a practical function but a whole range of mementos such as photographs, or treasured childhood toys, or necklaces or bracelets whose special place in our hearts has little to do with physical appearance. Although many non-industrialised societies are far less materialistic, even constantly mobile hunting and gathering populations create and attach meaning to objects such as beads, figurines or amulets, which do not have any immediate practical function.

(Abstract continued on next page)

How to cite this book chapter:

Spikins, P., 2022. *Hidden Depths: the origins of human connection*. Pp. 255–293. York: White Rose University Press. DOI: https://doi.org/10.22599/HiddenDepths.g. License: CC BY-NC 4.0 Here, we consider the extent to which new emotional vulnerabilities may explain our apparently bizarre emotional attachment to certain treasured things and provide an explanation for the creation, significance and movement of many non-functional things in the archaeological record. We draw together evidence for an oftenoverlooked characteristic of cherished possessions - their capacity to provide comfort and a sense of connection and counteract loneliness. We then consider the characteristics of those kinds of objects that particularly inspire a sense of comfort and security in our own societies and the extent to which these characteristics can also be found in archaeological artefacts from the Upper Palaeolithic. There will have been many other aspects of meaning that are important in the creation and use of non-functional things by Palaeolithic societies. Nonetheless, the significance of new emotional vulnerabilities, and compensatory attachments to objects, appears to provide important insights. By moving away from the concept that our own species - modern humans - must have had a superior mind to other humans, we can begin to better understand how new vulnerabilities may have been integral to community resilience.

Understanding how we came to rely on cherished objects to bring us a sense of emotional security also leads to a better understanding of our human vulnerabilities and our need for warmth and social connection.



Figure 6.1: The treasured and now very shabby teddy bear belonging to Aileen Rogers and found on the body of her father, known as the Rogers teddy bear (1910–1915, housed in the Canadian War Museum). Artefact number 20040015-001 in the Canadian War Museum. For online catalogue with further details, see https://www.warmuseum.ca/collections /artifact/1368588. Photo copyright Canadian War Museum, all right reserved. Used with permission.

Introduction

In the early years of the 20th century, a Canadian girl called Aileen Rogers owned an unremarkable teddy bear. When Aileen was 10 years old, in 1916, her father, Lieutenant Lawrence Browning Rogers of the 5th Canadian Mounted Rifles, joined the army and was sent to the Western Front. He served as a medic in the trenches of the First World War. Aileen wanted to make her father feel better about being so far away and, hoping to keep him safe, she sent him her precious teddy bear in a care package. Lawrence treasured the bear and always carried it with him every day. He wrote in a letter:

Tell Aileen I still have the Teddy Bear and I will try to hang on to it for her. It is dirty and his hind legs are kind of loose but he is still with me.

Tragically, Lawrence was killed at Passchendaele in 1917 when tending the wounded, and the bear (who by that time had lost both legs and his eyes) was found with him and returned home. Its story gives us a profound sense of the love shared by Lawrence and his daughter, represented in her gift of the bear to him and how he always carried it with him. This small and very bedraggled teddy bear would later become one of the most significant artefacts in the Canadian War Museum (Figure 6.1).

By sending her father her teddy bear, Aileen sacrificed her own source of emotional support to give something similar to her father. For Lawrence, holding this bear close made his daughter somehow nearer to him (Bell and Spikins 2018; Spikins 2015). Our heart goes out to Aileen, and to her father, Lawrence, who so cared about his daughter that he carried the bear with him everywhere. This small object tells us a great deal about human love, loss and vulnerability.

Examples of objects with a similar power to comfort us are all around us today, as much as they were a hundred years ago. In March 2020, as the UK went into lockdown at the start of the COVID-19 crisis, for example, treasured objects seemed to take on a particular importance for many people, despite contributing nothing obvious in practical terms. During this period, an unusual and generally very low-budget programme became surprisingly popular. Around 7 million people watched *The Repair Shop*, a programme based on the careful repair of cherished but largely valueless possessions

brought in by members of the public. Many were regularly brought to tears. Credited with being one of the best programmes on television, *The Repair Shop* carefully cared for an assortment of treasured but broken and battered heirlooms, including stools and seats, teddy bears and varied toys, paintings, boxes and cases, which were restored and returned to their owners.

Why would *The Repair Shop* be so popular, and especially at the time of national crisis? Of course, there may be many different reasons, including nostalgia, escapism and a desire to find alternatives to throwaway culture. However, amongst these explanations, we cannot help but recognise that, as humans, we are unique in becoming remarkably attached to all kinds of valueless or impractical objects, and these attachments seem to become even more important at certain times. Our emotional relationships to treasured objects are not easily explained. This ability to form apparently one-way connections to entirely inanimate things, which cannot repay our emotional investments as people who care about us might be able to, might seem to be more of a weakness than a strength. We suffer at the loss of treasured personal possessions, and can invest tremendous time and effort in protecting and caring for these entirely non-human companions in our lives.

Our capacities to find emotional comfort in cherished possessions are unique, and nothing entirely the same seems to exist in other animals. However, these tendencies have been rather overlooked as an area of evolutionary research, and emotion is only just beginning to feature in archaeological or evolutionary discussions of past minds (Stade and Gamble 2019). We have focused, instead, on elevated cognitive capacities – how our increasingly complex human technology developed, how our aesthetic sense emerged or how artefacts may act as indicators of status or identity.

It is a little difficult to explain quite why the power of objects to give us a sense of social safety, and soothe, reassure and comfort us, should be somewhat sidelined. Of course, as we have seen, emotions tend to be thought of as overly complex, connected to bodily processes rather than mind, and are even seen as a somewhat woolly area of research in general (see the introduction to this volume). More than this, however, part of our reticence towards dealing with our emotional connection to cherished social objects may lie in our discomfort with our own vulnerability, particularly within a narrative of our own distant origins. We prefer to see our distant ancestors as entirely independent and invulnerable (as discussed in Chapter 2). Any tendency to seek out certain cherished possessions to provide us with reassurance thus makes us feel somewhat uncomfortable in demonstrating an apparently irrational need for such support.

There is certainly a sense of vulnerability about our connection to cherished things. Indeed, we can be so attached to certain objects that we grieve deeply if they are broken. We may even find it difficult to let go of things and start to hoard objects, as each small letting-go feels too great a loss to bear. Whilst our cherished personal possessions reflect the strength of our emotional connections to each other, it can also feel as though they bring us only a step away from hoarding things irrationally, and that to be irrational is dysfunctional. *Emotional vulnerability* such as this is rarely recognised as part of our evolutionary story.

How can an understanding of our emotional brain, and evolutionary changes in physiological responses affecting tolerance and social sensitivity, as discussed in Chapters 4 and 5, help us to understand the emergence of apparently impractical cherished possessions? Might new emotional vulnerabilities and new needs for connection and support explain a rise in cherished personal possessions with the emergence of modern humans?

The appearance of widespread non-functional objects in the archaeological record

That there seems to have been a proliferation of objects of art and adornment after the emergence of modern humans has been an accepted feature of the archaeological record for decades. There certainly seems to be a relationship between the origins of our own species in Africa after 300,000 years ago (discussed in Chapter 5) and the later appearance of widespread non-functional objects, such as beads or small portable figurines, after 100,000 years ago, with a particular proliferation after 45,000 years ago. This proliferation has traditionally been seen as an explosion of symbolism, reflecting new 'modern' capacities of thinking and expression to such an extent that it has been seen as the major 'origin myth' of our species (Hopkinson 2013). Apparently non-functional artefacts, often seen as early art or symbolism, certainly existed well before 100,000 years ago. Etched shells from Trinil in Java date to 500,000 years ago (Joordens et al. 2015), for example. The Berekhat Ram figurine from Israel, a natural stone whose human-like figures have been deliberately accentuated, dates to around 250,000 years ago (d'Errico and Nowell 2000). During the African Middle Stone Age, from around 400,000 to 300,000 years ago onwards, we see an increasing frequency of apparently symbolic artefacts at various locations (Coulson, Staurset, and Walker 2011; Kissel 2017; Kissel and Fuentes 2018) and evidence for a greater use of colouring materials such as ochres (Brooks et al. 2018).

What we see as 'symbolic' artefacts do, however, become much more prevalent after 100,000 years ago, which seems to indicate that objects that are not directly functional have taken on a new significance. As we have seen in Chapter 5, alongside changes in cranial and facial anatomy, we see extended movements of raw materials. This implies increased mobility and social connection in various places in Africa after 300,000 years ago, associated with the emergence of anatomically and cognitively 'modern' humans. We see the appearance of beads in North Africa after 100,000 years ago (Wadley 2021), for example, with particularly notable finds including 13 similar shells of Nassarius gibbosulus found at Taforalt in Morocco dating to 82,000 years ago (Bouzouggar et al. 2007). At Blombos cave in South Africa, 41 marine shells (of Nassarius kraussianus), perforated for suspension and showing wear from this use, were recovered in deposits dating to around 72,000 years ago (d'Errico, Vanhaeren, and Barton 2009; d'Errico et al. 2005). Several artefacts that have been seen as clear examples of early art and date to the period 100,000 to 70,000 years ago, including ochre fragments with incised crosshatch lines, have been found at Blombos cave and surrounding sites (Henshilwood et al. 2018; Tylén et al. 2020). Burials with clear examples of grave goods are seen in the Near East around 100,000 years ago, such as that at Skhul V, with a wild boar mandible placed in the hands of the individual who is interred, and that at Quafzeh 11, in which an individual is buried with fallow deer antlers on their chest (Hovers et al. 2003; Wadley 2021). These burials, as well as finds of perforated marine shells (Glycymeris) that had travelled over 40 kilometres and also date to 100,000-yearold deposits at Quafzeh, are associated with an early migration of modern humans out of Africa (Bouzouggar et al. 2007). Shells used as ornamentation are also associated with burial at Border cave in South Africa around 70,000 years ago (d'Errico and Backwell 2016). At this latter site, a perforated Conus shell is found with a four- to six-month-old infant. Later in the archaeological record, marine shells and ostrich eggshell beads, which are identical to those created and exchanged by modern Jo'huansi, appear in the archaeological record at around 42,000 years ago at Border cave in South Africa (d'Errico et al. 2012). These remain in use until modern times. The wide-spread use of beads of various forms extends to early Upper Palaeolithic communities as far apart as China (Wei et al. 2016) and Siberia (Lbova 2021). Clearly, beads, art and other items of ornamentation are playing newly significant and increasingly essential roles in people's lives.

The most well-known proliferation of beads and other personal ornaments, as well as small figurines, is that seen in Europe, particularly after 45,000 years ago alongside the movements of modern humans into this region (Mellars 2005; Vanhaeren and d'Errico 2006). These beads are not only produced from naturally occurring shells but also created out of mammoth ivory and soapstone, often circulating over huge areas along extended networks of communication (Heckel 2018). It is also during this period that we see the only documented, potentially systematic production of personal ornaments by Neanderthals in the form of the somewhat contentious Châtelperronian industries of south-west France (Caron et al. 2011, Gravina et al. 2018). Though a Neanderthal's capacity for symbolism is not in doubt (discussed in Chapter 9), objects such as shell ornaments or portable art are extremely rare.

It is not difficult to see why a relationship between the emergence of our own species and the proliferation of symbolic ornamentation and art has always been seen in terms of a cognitive advance, albeit over a delayed timeframe from the first emergence of our species. Cognitive differences are known to exist between modern humans and archaic humans such as Neanderthals (Bruner 2021). Art and ornamentation provide a physical, and aesthetically remarkable, image of what makes a 'modern' mind, seen in terms of a symbolic revolution (Klein 2008). Furthermore, this apparent cognitive advance seems also to have made new relationships possible. Beads, used as personal ornamentation in necklaces or on clothing, have traditionally been interpreted as a mechanism by which connections between groups could be made and maintained – as demonstrations, perhaps, of ethnic identity (Gamble 1991; Gamble 1998).

Much of this progressive narrative does not entirely fall into place, however. That changes in both anatomy and mobility significantly predate the appearance of such personal ornamentation poses a notable issue. Furthermore, whilst capacities for elaborate symbolism are ubiquitous, there is a pronounced concentration of expression in very specific regions and periods. Though depictive art dating from after the arrival of modern humans is found in Indonesia (Aubert et al. 2014), portable art and personal ornamentation are particularly widespread with the arrival of modern humans in Europe. What initially appeared to be a clear distinction between the symbolic capacities of Neanderthals and those of the early members of our own species has been eroded in recent years (Hoffmann et al. 2018). Furthermore, personal ornamentation and art emerged in South Africa from 100,000 to 70,000 years ago but then declined, before emerging again after 50,000 years ago. This makes little sense if some critical cognitive threshold is meant to have been crossed.

Increasingly, there is a sense that there must be other explanations for the proliferation of symbolism than cognitive superiority, though it is not entirely clear what these might be. However, the changes in emotional tendencies discussed in Chapters 4 and 5 provide a potential explanation. Rather than a cause, personal ornamentation may instead potentially be a side effect of changes in emotions and increasing social connectivity. Likewise, rather than a proliferation of symbolism demonstrating some exceptional cognitive advance, such as understanding of symbolism, an ability to be creative, or an elevated sense of imagination, these capacities might have equally existed in earlier humans but without an emotional need for elaborately created non-functional objects. As discussed in Chapter 5, elevated friendliness and social sensitivity often brings with it an almost desperate need for comfort and social connection. Indeed, we only need to take the most casual of glances at our close companions, dogs (discussed in Chapter 7) to appreciate how changes associated with domestication affect needs for social context (and it may be no coincidence that dogs are unusual in also sometimes showing strong attachments to objects). This raises the question of whether new relationships with objects might be a reflection of emotional changes rather than of elevated capacities in symbolic thought. Increased intergroup tolerance brings with it emotional vulnerabilities, particularly an extraordinary sensitivity to social surroundings, greater needs for social connection, and elevated susceptibility to the effects of any lack of attachment security, social connection or loneliness. Rather than signs of a cognitive advance, the increasing prevalence of non-functional artefacts and their distribution within social networks after 100,000 years ago could perhaps be far better explained, at least in part, by new vulnerabilities occurring with increased intergroup tolerance.

New emotional relationships to objects?

As humans, we seem to be uniquely capable of forming unusual *compensatory attachments* whenever human relationships fail to provide everything we need. By reaching out past our close human relationships into realms of real, part-real or entirely imagined companionships, we seem able to cope better with emotional vulnerabilities. These *beyond-human relationships* reflect our ability to imagine other social worlds, and an acute social focus, and they also reflect our need for this type of connection. These unique relationships have not always been part of the human experience, however.

Might a proliferation of non-functional objects after 100,000 years ago be, at least in part, explained by new needs for sources of emotional support?

To address this question, we will initially consider the nature of compensatory attachments to objects and how these objects can make us feel comforted and secure both as children and as adults, as well as their common characteristics in modern society. We will then move on to consider cultural and individual variations in these objects and attachments. Lastly, we will consider the characteristics of the archaeological record, which might argue for the significance of so-called 'symbolic' material culture as a source of emotional comfort and support.

Compensatory attachments to objects in childhood

As we have seen in Chapter 1, our childhood experience can provide us with important insights into the key elements of our adult emotional responses. Children's emotional attachments often present us with a simplified form of what becomes important to adults and may help us to understand the possible role of personal ornaments, portable art or other things seen as symbolic objects which we find archaeologically.

As children, we will all have sought compensatory relationships to cope with the day-to-day experiences of being alone. These compensatory attachments are many and varied. It is typical in the modern Western industrialised context for children to form close relationships with pets, or become attached to a particular comforting object such as a blanket or teddy bear, for example. However, of all of their attachments, it is those that children make to the rather curious phenomenon of *imaginary friends* that provide us with perhaps the most revealing insight into both our capacities and our needs to find sources of emotional support, often in what might appear to be unusual ways. Often sidelined as an area of research, children's imaginary friends give us an extraordinary insight into our ideal companions and the role of our social imagination in bolstering rather fragile human securities.

Children's imaginary friends used to be thought of as a reflection of some kind of emotional issue or even weakness. However, we now recognise that they are, instead, an effective means of bolstering emotional resilience. Imaginary friends appear to us as children when they are most needed. We tend to develop imaginary friends in response to times of loneliness and social stress, and to help to improve our sense of connection, self-esteem and security (Hoff 2004). They tend to be supportive, providing companionship and emotional support, and improving self-esteem. Children with imaginary friends tend to have better theory of mind abilities, and be more social (Giménez-Dasí, Pons, and Bender 2016; Taylor et al. 2013), and even create more interesting and elaborate stories (Trionfi and Reese 2009). They straddle the world of reality and imagination and, whilst children are aware that imaginary friends do not really exist (Taylor and Mottweiler 2008), imaginary friends seem so real that they provide the emotional support of an ideal friend (Majors 2013).

The character of imaginary companions may provide us with some important insights into ideal supportive figures for children, and how these then may relate to material objects. These companions are clearly not just a fleeting sense of something or someone but are fully formed individuals with not only physical characteristics but also separate lives and opinions. Taylor et al. (Taylor et al. 2004: 1178) described several examples, such as a child's imaginary friend called *Alicia*, who was an invisible eight-year-old female dog, with green fur and blue eyes, who lived under the child's bed. The child liked Alicia's good sense of humour but did not like that no one else could see her. Another child's imaginary companion was called *Rose* and was an invisible female squirrel, nine years old, with brown fur and hazel eyes, who lived in a tree in the yard and slept in her imaginary house. Imaginary friends can be close companions when children are lonely, enabling them to be more socially confident. Ella, a child of 11, explained how her imaginary friend *Polly* helped her become more confident as, without her, she says, 'I'd probably feel like very shy, 'cos before when I was like 3 years old, I wouldn't talk to anyone and when I got my imaginary friend, I got, I built up my confidence and if she wasn't there I'd probably be quite shy now' (Majors 2013: 560). Polly emerged when Ella was four years old and her grandmother died (Majors 2013: 555).

Children's choice of imaginary friends reflects certain common patterns (see Table 6.1). They often mimic those types of relationships that are most reassuring to them, such as with friendly furry animals, with powerful animals that might protect them, or with friends with combinations of human and

- are associated with higher levels of theory of mind, creativity, achievement and absorption in children and the adults they become (Kidd, Rogers, and Rogers 2010; Wigger, Paxson, and Ryan 2013)
- are known by their creators not to be 'real' (Taylor and Mottweiler 2008)

Table 6.1: Characteristics of imaginary companions.

animal features. Imaginary friends are most commonly human or animal, or a combination of the two, or even fantasy animals (Taylor et al. 2004: 1178). For example, one child's companion, called 'quack quack', was a duck with a human head and hands (Wigger, Paxson, and Ryan 2013). They tend to most often be mammals (perhaps unsurprising given a shared mammalian nurturance response) and particularly large mammals (for example, elephants or lions).

It is not surprising that medium-sized or large mammals are common imaginary friends. Being mammals, animals such as bears, elephants and horses share a common nurturing response with us. Also, given their size and intelligence, they seem to be more powerful caregivers or friends than rabbits or mice might be (Vanutelli and Balconi 2015). Furthermore, social and empathetic animals may be particularly comforting in ways that humans sometimes are not. Performance in a stressful test is enhanced more by the presence of a dog than a friend, for example (Allen et al. 1991). We might think that our friends could surely understand us better than an animal could. However, many of our stresses stem from worries about social judgements, and animals provide support that is more clearly non-judgemental. Mediumsized and large mammals seem popular choices as imaginary friends, therefore. They have the clearest abilities to protect, as well as befriend, and it seems no coincidence that the animals chosen as companions are those that seem most capable of understanding how we ourselves feel.

Children's personified objects share many common features with imaginary friends, perhaps not surprisingly. Personified objects, such as teddy bears, dolls or soft or hard animal toys, have personalities of their own and are seen as protectors (Morris, Reddy, and Bunting 1995). As such, these personified objects are typically imagined as comforting companions, similar to imaginary friends, albeit ones with a more tangible physical presence. So-called transitional objects, such as comfort blankets or teddy bears, even seem to play a crucial function in development, particularly in modern Western societies. They bridge a transition to independence and to being able to comfort oneself in the absence of a human caregiver (Winnicott 1953).

Whilst imaginary friends are protected from the distress of accidental loss, personified objects benefit from provoking a sense of touch and bringing

a certain permanence to children's lives. Whilst our imagination conjures up an ideal personality in these objects, such as nurturing caregiver or funloving companion, our sense of touch at the same time responds to the warmth and softness of favourite personified objects such as teddy bears in a very bodily way, and the very constancy of such objects provides an additional sense of security. Given their power to heal distress, it is no surprise that certain personified objects take on such important emotional roles. Most parents in a modern Western industrialised context understand only too well the powerful attachment infants can form to personified objects.

Compensatory attachments to objects in adulthood

We might imagine that tendencies to derive support from personified objects are discarded as we grow to adulthood. However, it seems that, rather than disappearing entirely, compensatory attachments to things that once comforted us seem to simply change in form, and often become far less visible, perhaps as we feel somewhat embarrassed by the role in our lives. Where invisible or intangible companions are concerned, beliefs in spiritual beings show many similarities with childhood imaginary friends (Mackendrick 2012). Creating in our imagination an ideal caregiver has a powerful effect in relieving stress and in reducing depression, anxiety and other emotional disorders (Gilbert 2014; Rockliff et al. 2008). Where physical and tangible replacements for companions are concerned, animal spirits and amulets or talismans often take similar forms to the animals chosen as personified objects (Varner 2008). Many people continue to cherish their childhood teddy bears, and others transfer their source of security into other forms such as jewellery (Bell and Spikins 2018). In this context, it is perhaps not surprising that personified objects attain the significance seen in The Repair Shop. We learn as children that teddy bears or dolls can be companions that, despite being inert, feel like they are living beings who are on our side (Keefer et al. 2012; Keefer, Landau, and Sullivan 2014).

Although each object has its own story and set of beliefs surrounding it, the way in which attachment objects affect us emotionally is remarkably similar from teddy bears to cherished gifts to photographs. Like genuine caregivers, such cherished objects stimulate the soothing neuroendocrine responses that make us feel cared for. We reach for our keepsakes when suffering pain and separation (Niemyjska 2019) and they affect us in turn. Remarkably, simply touching a teddy bear makes us feel more secure and also in turn to become a nicer person to be around (Tai, Zheng, and Narayanan 2011). Cherished personal objects that affect us in this way contribute to our sense of *social safeness*, a warm, soothing emotional state that protects us from stress (Armstrong et al. 2021; Gilbert et al. 2008) and mitigates against feelings of loneliness (Best et al. 2021). Research even shows brain changes in people who are lonely over a long time period and find support outside of human relationships. In their brains, regions known as the default network seem to have been particularly strengthened so that the kind of mentalising, reminiscence and imagination used in personifying objects can 'fill the social void' (Spreng et al. 2020: 1).

Different types of objects may provide comfort in different ways to different people. In some cases, what feels comforting is that the object, such as a teddy bear, seems to have its own personality or soul, and is capable of befriending or even protecting us. In other cases, however, objects connect us to particular people in our lives. A photograph has the most immediate effect in making us feel like someone might almost be there with us, but often clothes, or things that loved ones touched or used, often seem to transport us to their presence in other ways. These kinds of object have a powerful effect on emotional wellbeing by stimulating our sense of attachment security (Table 6.2), a trait which seems to have become more vulnerable to being disrupted as a result of recent evolutionary changes (described in Chapters 4 and 5).

Differences within human populations even hint at evolutionary selective mechanisms acting on physiological and emotional capacities, which may have influenced capacities to find comfort in things. Though people in general tend to anthropomorphise objects at times of stress, those with more social imagination, and a greater tendency to anthropomorphise objects, are those who find the greatest comfort in certain things at times of stress or loneliness (Keefer 2016). They seem better at visualising a comforting presence. Certain people are also more prone to feel nostalgic through objects, apparently relating to differences in serotonin receptor genes that make them more sensitive to negative experiences and more driven, therefore, to find security in comforting things and memories (Luo et al. 2019). Broad

Improvements in attachment security

Priming attachment and promoting social safeness with reminders of caring relationships:

- Thinking of attachments reduces noradrenergic stress response (Bryant and Chan 2015) and pain (Jakubiak and Feeney 2016).
- Thinking of a romantic attachment figure reduces blood pressure, to the same extent as having a romantic partner in the room (Bourassa, Ruiz, and Sbarra 2019).
- Thinking of attachments reduces painfulness of traumatic memories (Bryant and Foord 2016).
- Priming attachment security reduces negative reactions to out-groups (Mikulincer and Shaver 2001; Saleem et al. 2015).
- Priming attachment security reduces depression and anxiety (Carnelley et al. 2018).
- Fostering abilities to feel a sense of social safeness reduces loneliness (Best 2021).
- Repeated priming of attachment security by various means leads to more lasting secure attachment (Hudson and Fraley 2018).

Table 6.2: Ways in which objects can improve emotional wellbeing through fostering attachment security.

differences in social sensitivity, as we have seen in Chapter 5, also have a genetic component and affect widespread emotional vulnerabilities and potentials (Assary et al. 2020; Flasbeck et al. 2019).

Like dogs (Kurdek 2008), discussed in Chapter 7, or spiritual beings (Lenfesty and Morgan 2019; Niemyjska and Drat-Ruszczak 2013), cherished objects can even function emotionally like human attachment figures, giving us a sense of safety and promoting positive physiological effects (Keefer, Landau and Sullivan 2014; Keefer et al. 2012). These compensatory companionships can, in effect, reset our bodies away from competitive insecure and threat-based systems that damage not only our own health but also our social relationships, and towards more emotionally connected and healthy social schemas (Gilbert 2019). As we have seen in Chapters 4 and 5, these changes can affect our tolerance of differences or strangers, our willingness to explore, our sense of trust in our close relationships, and even our immune systems.

Are there common forms or features to cherished personal objects?

Disentangling which objects are emotionally significant as a source of social comfort can be challenging. Clearly, in modern Western societies with a focus on materialism, objects also fulfil many roles other than being comforting or useful, such as being signs of status or achievement, or providing some sense of comfort in familiarity without bringing with it a sense of supportive social connection. The boundaries between functional objects and those that provide comfort can also be fluid, and our grandfather's toolkit, belt or other practical items might be both useful and comforting, for example. Moreover, an old belt, a handmade box or cheap jewellery may carry real emotional significance for one person, yet appear to another to be of no value. We may not even acknowledge, or be able to articulate, why some particular object makes us feel cared for or socially supported.

Research into objects that provide comfort for adults in modern contexts does, however, provide some support for a continuity of common characteristics seen in children's personified objects to those that become significant objects for adults. Cherished possessions that provide a significant source of comfort often conform to certain forms, such as representing humans or animals and being easily portable (Bell and Spikins 2018); see Figure 6.2. Research on over 200 cherished personal objects (see Bell and Spikins 2018),



Figure 6.2: Examples of cherished personal possessions that can provide comfort. Left: Girl with teddy bear. Lisa Runnels, 2015, via Pixabay: https://pixabay.com/photos/girl-backside-woods-teddy-bear-961648/. Right: Brooch with photograph. Penny Spikins, CC BY-NC 4.0.

for example, revealed not only teddy bears kept by adults but other types of animals as well, such as a toy guinea pig recorded by a student as a constant stable presence reminding them of friends and family, or jewellery. Certain jewellery, including animal pendants, are described as providing comfort, much like speaking to parents or grandparents, and small animals, either as toys or figurines, are also described as being reminders of the feelings of being safe at home.

A common theme of continuity with childhood imaginary companions, described above, with common human or animal figures, albeit often in portable form, is evident. Objects that act like compensatory attachment figures also tend to be easily portable and show many signs of wear. Like our childhood caregiver, we want to be close to them, and touching them is important. Like imaginary friends, they also often take the form of modified animals, particularly large mammals, such as teddy bears or animal pendants. In this case, they are more likely to have 'a life of their own' as something similar to an attachment figure, rather than simply be intangible reminders of loved ones. Animals seem to have a certain power.

Any object can become meaningful and provide us with a sense of comfort, much like a caring attachment figure, but some types of objects – those representing animals, in particular, and which are able to be carried, held or worn – are more likely to fulfil this role.

Cultural variations

Culture and context affect the types of objects we may become attached to and, moreover, whether it is objects that we look to to provide us with comfort or if we seek support elsewhere, such as in companion animals (discussed in Chapter 7) or even in less tangible imaginary entities.

The role of cherished possessions is seen more clearly in some cultures, and at certain times. For example, whilst many people still believe that things like a preserved rabbit's foot could be 'lucky' (Thwaite 2020), historically there was a much greater function for charms and amulets and a belief that they had healing and protective properties. Nonetheless, common patterns of seeking support in *something* seem resilient, despite the differences in what seems the right sort of object to make us feel safe. The tendency for people

hiding in shelters in the London Blitz of 1940–1941 to carry lucky charms, including rabbits' feet, has, perhaps, some similarities to the changing significance of personally meaningful objects seen during the COVID-19 crisis. Whilst, in both cases, many people sought comfort from touching cherished objects, the form of the objects chosen has changed through time.

There is also much individual variation within any culture. For some people, cherished possessions, with their power to make us feel safe, secure and socially connected, are essential to make life bearable, whilst for others they may come into focus only at certain times of crisis, if at all. They are not always significant, or significant for everyone. Whether some people worry about appearing vulnerable, find it difficult to reach out for support, are anxious about objects being lost or find a sense of social warmth and safety elsewhere, there tends to be considerable variation in the personal significance attached to cherished possessions. A certain emotional austerity in modern contexts can even lead some people to have a sense of disdain for such things. Nonetheless, whatever the cherished objects, whether a rabbit's foot in the London Blitz or a grandfather's toolbox in the COVID-19 crisis, things provide comfort, security and safety for some people everywhere. Charms or talismans, in the form of beads and animal figurines carried or worn by adults, are found widely across many different cultures (Varner 2008).

Attachments outside of human relationships seem to be more necessary, and the bonds between people and things stronger, in cultural or social contexts of less social connection and support or where caring figures are not constantly present (Bowlby 1969; Fortuna et al. 2014). This makes sense of the relative scarcity of such objects in hunting and gathering communities. Such societies typically create supportive contexts during childhood development and adulthood, high levels of attachment security, and constant close physical contact during infancy (Hewlett et al. 2000). These are also societies with beliefs that include ubiquitous spiritual beings, the presence of which reduce loneliness. Furthermore, the constraints imposed by a highly mobile lifestyle and the significance of sharing and giving that is so central to modern foraging societies (Lavi and Friesem 2019; Peterson 1993) mean that few things are owned. However, objects continue to be a source of emotional comfort in these societies, albeit in different ways than in industrialised contexts. Cherished possessions providing some kind of social comfort are most evident in childhood. Often, as is the case of the Yamana of Tierra del Fuego, children's personified objects in hunting and gathering societies are made from perishable materials such as wood, skins or grasses (Gusinde 1986) and represent animals or people. Albeit crudely fashioned from organic materials, such birds, animals or human dolls are significant figures in children's lives. Only in very rare cases would any indication of these objects remain in the archaeological record (Langley 2020). Children's personified playthings, imagined to have their own thoughts, feelings and identities, are, however, found across all cultures (Hong and Townes 1976). For adults, highly portable items, such as beads, figurines or amulets, can be important emotionally (Wiessner 2014). For the Awá of Brazil, the act of making, using and carrying stone arrows is important for their sense of self (González-Ruibal et al. 2011). Whilst not practical, compared to alternative hunting weapons that are much more efficient, they are emotionally important, providing a sense of comforting familiarity, identity and tradition. In many other cases, objects are felt to be significant spiritually and have their own living identities. Even in hunting and gathering contexts, we see cherished possessions playing a role in many people's lives, albeit often being less visible or less relied upon than those we see in modern industrialised contexts.

The emotional role of cherished possessions, as well as animal companions or spiritual beings, in *keeping us sane* may be more important than we think. Objects are an example of non-human attachments that seem to play an important, and often unrecognised, role in supporting our emotional wellbeing, a role that is often left outside of our human evolutionary story.

Art in search of empathy – reappraising the proliferation of symbolic objects

Anyone who studies Upper Palaeolithic portable art and ornamentation quickly concludes that much about its precise meaning will remain lost in time. However, emotional insecurity can have far-reaching effects on us as individuals (such as limiting our capacities to explore, affecting our immune system or making us less trusting) and as communities (such as through hampering a sense of collaboration or willingness to forge relationships based on high levels of give and take), as discussed in Chapter 5, art and personal ornamentation may play an important role in counteracting these insecurities. That cherished objects can provide a sense of security, and even compensatory attachments where supportive others are lacking, may help us to understand some elements of 'symbolic' objects, particularly personal ornaments and portable art.

The timing of a proliferation of 'symbolic culture' after populations of modern humans spread into new regions may be explained in terms of newly evolved emotional vulnerabilities and new needs for support, rather than elevated symbolic capacities, imagination or creativity. After modern humans appear, the proliferation of such objects plausibly follows times of particular stress, for example. 'Symbolic' artefacts appear to particularly proliferate globally after the 'Adams event', 42,000 years ago, when we know that there were major environmental changes and extinction events, as well as decades of electrical storms, for example (Cooper et al. 2021). It seems at least plausible that people sought natural forms of comfort in creating animal-like objects. Moreover, further proliferation of such objects particularly appears as populations move into new and challenging regions of the globe. The emergence of elaborate art in Europe after 30,000 years ago also makes sense in terms of a particular context of elevated needs for social safeness, without any need to rely on narratives of European distinctiveness. Aurignacian beads number in their thousands, for example, and mark the progressive movement of modern humans across Europe (Mellars 2005; Vanhaeren and d'Errico 2006), when meeting existing archaic populations, as well as challenging environments, may have placed them under particular social stress. A proliferation of modern human personal ornamentation and art during the period of interaction between the two species has also been seen as a potential response to the presence of Neanderthals themselves (Greenbaum et al. 2018). That both species felt a greater need for compensatory attachments seems entirely plausible.

That what we see as an explosion of art and symbolism may be more related to a need to fill a void than to some elevated European capacity for imagination or innovation seems important. We like to see the European creators of elaborate and highly realistic art as uniquely talented, but an alternative perspective is one in which they were sensitive and emotionally vulnerable, within communities that faced challenges from their environments. Ice Age environments placed remarkable challenges on human communities, with often-radical shifts in climate leading to severe resource failures and localised extinctions. Moreover, people are likely to have been pushed into lower population densities or isolated refuges, where connections with others, and a sense of belonging, were difficult to sustain (Maier and Zimmermann 2017). Furthermore, and perhaps most importantly, there are indications of at least incipient or occasional hierarchisation in these societies (Pettitt 2020; Vanhaeren and d'Errico 2005; Wengrow and Graeber 2015). Depictive art is extremely rare in the most egalitarian of hunter-gatherer societies (Bird-David 2006), yet becomes more common in hierarchical societies where other people are competitors rather than allies, creating physiological arousal rather than safety. From this perspective, a drive for perfection may be motivated by insecure striving, and the widespread production and use of personal ornamentation, figurines and engraved objects a means of bolstering social security.

The form of portable art seen in European contexts also makes sense in terms of sources of emotional support and connection. As we have seen, children's imaginary friends take animal, human or combined forms, with a particular focus on large animals and on mammals as these companions naturally stimulate our sense of something which can protect us. These same forms tend to feel most comforting to us as adults, with easily portable objects that we can touch being most effective at making us feel secure. Whatever its cultural or individual meaning, portable art may have been important emotionally in terms of promoting a sense of safety and connection, particularly in difficult times. Similar motifs might, thus, naturally become prevalent in the more widely discussed cave art.

Some of the earliest and most famous of these portable art pieces come from south-west Germany, and date to not long after the arrival of modern humans into the region. Here, figurines of therianthropic (human-animal) forms or animals have been recovered. Particularly famous examples include a lion-headed figure from Hohlenstein-Stadel, dating to around 32,000 years ago (Kind et al. 2014; Piprani 2011); see Figure 6.3. Dating to the same period, at Hohle-Fels there are other, smaller pieces, including a waterbird, a smaller human-lion figurine, and a horse, for example (Conard 2003), and, at Vogelherd, a further horse figurine amongst other similar figurines (Dutkiewicz, Wolf, and Conard 2018). The form of portable art pieces seems significant, particularly as, amongst portable art pieces across Europe throughout the Upper Palaeolithic, large mammals tend to predominate (Figure 6.4). Characteristics of objects that may have had a spiritual meaning also seem to have tapped into shared human needs for compensatory attachment figures (see Table 6.3).



Figure 6.3: Lion-headed figure from Hohlenstein-Stadel, 40,000–35,000 years bp. Left: *Loewenmensch1*. Dagmar Hollmann, CC BY-SA 3.0, via Wikimedia Commons: https://commons.wikimedia.org/wiki/File:Loewenmensch1.jpg. Right: *Loewenmensch2*. Thilo Parg, CC BY-SA 3.0, via Wikimedia Commons: https://commons.wikimedia.org/wiki/File:Loewenmensch2.jpg.

Like both imaginary friends and personified objects, these objects, quite possibly held close and carried around for some time, typically represent those living beings that share a mammalian capacity to responding to our needs, and the size to viably protect and nurture us, such as mammoth, woolly rhino, felines, horse and bison. When we consider these famous examples, it is not hard to see how holding and touching such objects, and sensing a living and caring soul with them, might give a sense of comfort, stability and constancy.

We have appreciated for some time that personal objects, art and ornamentation can be important socially but, perhaps, ignored the emotional significance of such items. Attention has tended to focus on how nonfunctional items play a role in sharing and exchange systems in smallscale mobile societies, for example. That the exchange of gifts, like beads and personal ornaments, functions to sustain networks is clear in the




Figure 6.4: Small portable art figurines from Vogelherd cave, c. 35,000–30,000 years bp. Top: Horse. Museopedia, CC BY-SA 4.0, via Wikimedia Commons: https://commons.wikimedia.org/wiki/File:Pferd_Vogelherd_Kopie.jpg. Middle: Cave lion. Hermann Junghans, CC BY-SA 3.0 DE, via Wiki media Commons: https://commons.wikimedia.org/wiki/File:L%C3%B6we _Vogelherd-H%C3%B6hle.JPG. Bottom: Mammoth. Thilo Parg, CC BY-SA 3.0, via Wikimedia Commons: https://commons.wikimedia.org/wiki/File:Vogelherd_Mammut_2006.jpg.

Similarities between the characteristics of Upper Palaeolithic portable figurines and personal objects that promote comfort and security in modern contexts:

- small size (portable close to the body or able to be suspended next to the skin)
- preferential selection of large or socially complex mammals as figurines/ depictions (e.g. horse, elephant/mammoth, lion)
- rounded morphology (beyond that of the animal-human depicted): teddy bears have evolved to be more rounded through time, for example (Morris, Reddy, and Bunting 1995)
- signs of wear from frequent touch

Table 6.3: Similarities between the characteristics of Upper Palaeolithic portable figurines and personal objects that promote comfort and security in modern contexts.

anthropological context (Wiessner 2002). There is certainly a relationship between the exchange of items as gifts over many hundreds or thousands of kilometres and the maintenance of social networks (Ambrose 1998; Balme and Morse 2006; Dunbar, Gamble, and Gowlett 2014; Gamble, Gowlett, and Dunbar 2011). As Coward explains, since artefacts persist in time, they can be an aid to memory and a record of social relationships, acting as the scaffold for social understanding and making it possible to extend social networks (Coward 2016; Donald 2000; Jones 2007). However, the underlying emotional motivations behind the creation, exchange and use of cherished objects of art or ornamentation is rarely explored and may lie more in the realm of emotional comfort than in any calculated social exchange. Gifts such as beads, in ethnographic contexts, do cement social networks. However, they also play a far less socially strategic and more personal role in people's lives. More than simply representing identities, they make their wearers feel connected and safe (Morris and Preston-Whyte 1994). Personal ornamentation, such as beads, satisfy a feeling of needing touch and closeness, perhaps much like modern items like cherished necklaces or bracelets. Though the appearance of such objects may indicate new social capacities, they may also tell us about new vulnerabilities and emotional responses, and responses to social challenges.

A need for a sense of social safety does not answer all our questions about so-called art or symbolic objects, of course, and many existing interpretations have cast important insights into many other elements of their use. As we have seen in Chapter 3, archaeologists in recent years have increasingly appreciated the evolutionary basis by which the material culture around us influences how our minds work (Malafouris 2015). We have discussed and debated how material culture influences how we think (Knappett and Malafouris 2008), how material things can seem to be part of us (Coward 2010) and create our identities (Miller 2013), and even how material evidence reveals emotions, particularly those of grief (Tarlow 2012). It has become clear that objects can have 'agency', that is, a power to influence the world, almost like living things. Indeed, many ethnographically documented societies do not draw the rigid distinctions that we do between living things and inanimate objects (González-Ruibal 2012). These differing ontologies help us to understand the relationship between people and art (Ingold 2006; De Castro 2007). However, the concept of objects as a source of attachment, security or emotional comfort is rarely raised. Quite why this should be the case remains a mystery. Perhaps emotional insecurity seems too raw or too personal to contemplate, emotional attachments too much connected to bodily responses to seem sufficiently academic, or vulnerabilities too difficult to navigate. Whatever the reason, our emotional needs for social safeness and security, and our abilities to find this in compensatory attachments, including those to objects, are a much-understudied area.

There are also characteristics of portable art and ornamentation that do not entirely fit a role in terms of social safety. Portable art shares many characteristics with cave art, and yet the latter cannot be carried around to provide a sense of support and is even, in many cases, never seen again after its production. Even when we consider art that is portable, we can reflect that many such items may be shared rather than personal, though the connections this creates may themselves be part of the power of the items. Moreover, many such objects, including the lion-headed figure, were deliberately destroyed, something hard to bear in the context of emotional attachments, though perhaps demonstrating a certain ambiguity about the emotional power of such objects. Furthermore, it is entirely possible to argue, conversely, that some elevated social imagination is key to the way in which modern humans relate to their world, providing a new ability to create social safety through imagined relationships that may have been restricted prior to our own species. After all, we have seen that some children are more imaginative, more social, and more able than others to conjure imaginary friends, and some adults more prone to find solace in things, or other compensatory attachments, than others, and that these abilities have some genetic basis. Elevated social imagination may be prompted by the genetic changes occurring under self-domestication that we have discussed in Chapter 5. However, it seems at least plausible that new emotional needs and vulnerabilities are part of the explanation for the so-called symbolic explosion with modern humans.

Perhaps this is the right moment to turn ideas of a progressive elevated symbolic capacity of modern humans in general, and some elevated European capacity for the depictive art, on their heads. These may not have been people with some unique imagination or elevated symbolic capacities but, rather, sensitive and emotionally vulnerable populations reaching for objects as a source of support.

Conclusions

Our attachment to cherished possessions, and our capacity to derive comfort from them, are areas of human experience that are often ignored. However, when we consider these tendencies in more depth they give us an insight into several realms of our emotional lives – from our human sensitivity and need for connection to the flexibility of our attachment systems and ways in which we are able to seek out and find the social warmth and safeness we need. Faced with isolation or loneliness, from that caused by harsh environments or social stresses in the distant past, to wars and pandemics in modern times, we have remarkable ways of continuing to feel the social connections we need to thrive even in the absence of the people who care about us.

An understanding of our emotional vulnerabilities and responses suggests that Upper Palaeolithic portable art and ornamentation may be a product not only of our creativity but also of our need for a sense of social safety, connection and understanding. Much as we have experienced ourselves at times of war or crisis, portable items of Palaeolithic art and ornamentation reflect the responses of people who know what it is to be lonely and insecure about their role in the world. Reaching out to find a sense of connection and social safety in objects provides some social comfort. Moreover, this is not just about emotional wellbeing. When we feel more secure and socially safe, we are better people to be around, more open to new things, more tolerant of differences and perhaps just a little kinder than we would have been otherwise. In appreciating this, we should perhaps be less hasty to see anyone as overly sensitive when they feel attached to a precious heirloom, or to spend time caring for a treasured object.

Rather than demonstrating a human pinnacle of artistic talent, a proliferation of art and personal ornamentation alongside the global spread of modern humans may, rather, be a response to the need to accommodate new emotional vulnerabilities. Cherished objects seen as portable ornamentation or art, which become more common after 100,000 years ago and particularly prolific after 45,000 years ago, may be a product of new emotional vulnerabilities as much as, or even more than, cognitive advancements. The characteristics of objects which provide us with a sense of social connection and comfort in modern societies, and similarities to those of new regionally connected societies after 100,000 years ago, argue for a common role in providing comfort, alongside whatever other complex meaning they may hold. Hidden beneath the surface of our natural attraction to aesthetically pleasing things, it becomes evident that changing emotional capacities and vulnerabilities may prompt particular material objects to begin to play a new role in people's lives. As much as cherished personal possessions may be the most visible aspect of this in the archaeological record, it is reasonable to imagine whole realms of new compensatory attachments, including those towards imaginary or spiritual beings, as well as attachments to animals (explored in Chapter 7).

Many of the cherished personal objects left to us from the Upper Palaeolithic may, in some very human way, share similarities with the Rogers bear. Though we might not know *for whom* they provided reassurance or support or a sense of connection, we might nonetheless have the glimmerings of an understanding of how.

Key points

• We all share a capacity to find social comfort in things outside of close human social relationships, with cherished objects playing an important role in many of our lives. Compensatory attachments to these objects, as well as to other figures, imaginary, inanimate or non-human, can provide a sense of social safeness and security, and allow us to be more confident and resilient.

- The archaeological record shows a proliferation of 'symbolic objects' at times of particular stress, after 100,000 years ago, which can be explained as a response to physiological changes (discussed in Chapter 4 and 5). These changes enabled both greater external tolerance and approachability, and were also associated with elevated social and emotional sensitivities. Characteristics of compensatory attachment figures that provide emotional comfort in modern societies show similarities to new types of non-functional artefacts appearing at this time.
- New emotional vulnerabilities and sensitivities, rather than elevated and superior cognitive abilities, may explain a need to derive comfort from things and the proliferation of 'art' or 'symbolic' objects in the Upper Palaeolithic.

References

- Allen, K. M., J. Blascovich, J. Tomaka, and R. M. Kelsey. 1991. 'Presence of Human Friends and Pet Dogs as Moderators of Autonomic Responses to Stress in Women.' *Journal of Personality and Social Psychology* 61 (4): 582–89.
- Ambrose, Stanley H. 1998. 'Chronology of the Later Stone Age and Food Production in East Africa'. *Journal of Archaeological Science* 25 (4): 377–92.
- Armstrong, Benjamin F., Jonas P. Nitschke, Uliana Bilash, and David C. Zuroff. 2021. 'An Affect in Its Own Right: Investigating the Relationship of Social Safeness with Positive and Negative Affect.' *Personality and Individual Differences* 168 (January): 109670.
- Assary, Elham, Helena M. S. Zavos, Eva Krapohl, Robert Keers, and Michael Pluess. 2020. 'Genetic Architecture of Environmental Sensitivity Reflects Multiple Heritable Components: A Twin Study with Adolescents.' *Molecular Psychiatry* June. DOI: https://doi.org/10.1038/s41380-020-0783-8.
- Aubert, Maxime, Adam Brumm, Muhammad Ramli, Thomas Sutikna, E. Wahyu Saptomo, Budianto Hakim, Michael J. Morwood, Gerrit D. van den Bergh, Leslie Kinsley, and Anthony Dosseto. 2014. 'Pleistocene Cave Art from Sulawesi, Indonesia.' *Nature* 514 (7521): 223–27.
- Balme, Jane, and Kate Morse. 2006. 'Shell Beads and Social Behaviour in Pleistocene Australia'. *Antiquity* 80 (310): 799–811.
- Bell, Taryn, and Penny Spikins. 2018. 'The Object of My Affection: Attachment Security and Material Culture'. *Time and Mind* 11 (1): 23–39.
- Best, Talitha, Lee Herring, Chantelle Clarke, James Kirby, and Paul Gilbert. 2021. 'The Experience of Loneliness: The Role of Fears of Compassion and Social Safeness.' *Personality and Individual Differences* 183 (December): 111161.
- Bird-David, Nurit. 2006. 'Animistic Epistemology: Why Do Some Hunter-Gatherers Not Depict Animals?' *Ethnos* 71 (1): 33–50.
- Bourassa, Kyle J., John M. Ruiz, and David A. Sbarra. 2019. 'The Impact of Physical Proximity and Attachment Working Models on Cardiovascular Reactivity: Comparing Mental Activation and Romantic Partner Presence.' *Psychophysiology* 56 (5): e13324.
- Bouzouggar, Abdeljalil, Nick Barton, Marian Vanhaeren, Francesco d'Errico, Simon Collcutt, Tom Higham, Edward Hodge, et al. 2007. '82,000-Year-Old Shell Beads from North Africa and Implications for the Origins of

Modern Human Behavior.' Proceedings of the National Academy of Sciences of the United States of America 104 (24): 9964–69.

- Bowlby, John. 1969. *Attachment and Loss: Attachment*. Vol. I. New York: Basic Books.
- Brooks, Alison S., John E. Yellen, Richard Potts, Anna K. Behrensmeyer, Alan L. Deino, David E. Leslie, Stanley H. Ambrose, et al. 2018. 'Long-Distance Stone Transport and Pigment Use in the Earliest Middle Stone Age.' Science 360 (6384): 90–94.
- Bruner, Emiliano. 2021. 'Evolving Human Brains: Paleoneurology and the Fate of Middle Pleistocene'. *Journal of Archaeological Method and Theory* 28: 76–94.
- Bryant, Richard A., and Lilian Chan. 2015. 'Thinking of Attachments Reduces Noradrenergic Stress Response'. *Psychoneuroendocrinology* 60 (October): 39–45.
- Bryant, Richard A., and Rachael Foord. 2016. 'Activating Attachments Reduces Memories of Traumatic Images'. *PLoS One* 11 (9): e0162550.
- Carnelley, Katherine B., Mona-Maria Bejinaru, Lorna Otway, David S. Baldwin, and Angela C. Rowe. 2018. 'Effects of Repeated Attachment Security Priming in Outpatients with Primary Depressive Disorders.' *Journal of Affective Disorders* 234 (July): 201–6.
- Caron, François, Francesco d'Errico, Pierre Del Moral, Frédéric Santos, and João Zilhão. 2011. 'The Reality of Neandertal Symbolic Behavior at the Grotte Du Renne, Arcy-Sur-Cure, France'. *PLoS One* 6 (6): e21545.
- Conard, Nicholas J. 2003. 'Palaeolithic Ivory Sculptures from Southwestern Germany and the Origins of Figurative Art.' *Nature* 426 (6968): 830–32.
- Cooper, Alan, Chris S. M. Turney, Jonathan Palmer, Alan Hogg, Matt McGlone, Janet Wilmshurst, Andrew M. Lorrey, et al. 2021. 'A Global Environmental Crisis 42,000 Years Ago.' *Science* 371 (6531): 811–18.
- Coulson, Sheila, Sigrid Staurset, and Nick Walker. 2011. 'Ritualized Behavior in the Middle Stone Age: Evidence from Rhino Cave, Tsodilo Hills, Botswana.' *PaleoAnthropology* 2011: 18–61.
- Coward, Fiona. 2010. 'Small Worlds, Material Culture and Ancient Near Eastern Social Networks.' In: Robin Dunbar, Clive Gamble, and John Gowlett (eds.) Social Brain, Distributed Mind: 449–79. Oxford: Oxford University Press.
- Coward, Fiona. 2016. 'Scaling Up: Material Culture as Scaffold for the Social Brain.' *Quaternary International: The Journal of the International Union for Quaternary Research* 405 (A): 78–90.

- De Castro, Eduardo Viveiros. 2007. 'The Crystal Forest: Notes on the Ontology of Amazonian Spirits'. *Inner Asia* 9 (2): 153–72.
- d'Errico, Francesco, and Lucinda Backwell. 2016. 'Earliest Evidence of Personal Ornaments Associated with Burial: The Conus Shells from Border Cave.' *Journal of Human Evolution* 93 (April): 91–108.
- d'Errico, Francesco, Lucinda Backwell, Paola Villa, Ilaria Degano, Jeannette J. Lucejko, Marion K. Bamford, Thomas F. G. Higham, Maria Perla Colombini, and Peter B. Beaumont. 2012. 'Early Evidence of San Material Culture Represented by Organic Artifacts from Border Cave, South Africa.' *Proceedings of the National Academy of Sciences of the United States of America* 109 (33): 13214–19.
- d'Errico, Francesco, Christopher Henshilwood, Marian Vanhaeren, and Karen van Niekerk. 2005. 'Nassarius Kraussianus Shell Beads from Blombos Cave: Evidence for Symbolic Behaviour in the Middle Stone Age.' *Journal of Human Evolution* 48 (1): 3–24.
- d'Errico, Francesco, and April Nowell. 2000. 'A New Look at the Berekhat Ram Figurine: Implications for the Origins of Symbolism.' *Cambridge Archaeological Journal* 10 (1): 123–67.
- d'Errico, F., M. Vanhaeren, and N. Barton. 2009. 'Additional Evidence on the Use of Personal Ornaments in the Middle Paleolithic of North Africa.' *Proceedings of the National Academy of Sciences of the United States of America* 106 (38) 16051–56.
- Donald, Merlin. 2000. 'The Central Role of Culture in Cognitive Evolution: A Reflection on the Myth of the Isolated Mind.' In: Larry Nucci, Geoffrey B. Saxe, and Elliot Turiel (eds.) *Culture, Thought, and Development*: 19–38. New York: Psychology Press.
- Dunbar, Robin, Clive Gamble, and John Gowlett. 2014. *Thinking Big: How the Evolution of Social Life Shaped the Human Mind*. Thames & Hudson.
- Dutkiewicz, Ewa, Sibylle Wolf, and Nicholas J. Conard. 2018. 'Early Symbolism in the Ach and the Lone Valleys of Southwestern Germany.' *Quaternary International* 491: 30–45.
- Flasbeck, Vera, Dirk Moser, Johanna Pakusch, Robert Kumsta, and Martin Brüne. 2019. 'The Association between Childhood Maltreatment and Empathic Perspective Taking Is Moderated by the 5-HTT Linked Polymorphic Region: Another Example of "Differential Susceptibility". *PLoS One* 14 (12): e0226737.

- Fortuna, Keren, Liora Baor, Salomon Israel, Adi Abadi, and Ariel Knafo. 2014. 'Attachment to Inanimate Objects and Early Childcare: A Twin Study.' *Frontiers in Psychology* 5 (May): 486.
- Gamble, Clive. 1991. 'The Social Context for European Palaeolithic Art.' Proceedings of the Prehistoric Society 57 (1): 3–15.
- Gamble, Clive. 1998. 'Palaeolithic Society and the Release from Proximity: A Network Approach to Intimate Relations'. *World Archaeology* 29 (3): 426–49.
- Gamble, Clive, John Gowlett, and Robin Dunbar. 2011. 'The Social Brain and the Shape of the Palaeolithic.' *Cambridge Archaeological Journal* 21 (1): 115–36.
- Gilbert, Paul. 2014. 'The Origins and Nature of Compassion Focused Therapy.' The British Journal of Clinical Psychology/the British Psychological Society 53 (1): 6–41.
- Gilbert, Paul. 2019. 'Psychotherapy for the 21st Century: An Integrative, Evolutionary, Contextual, Biopsychosocial Approach.' *Psychology and Psychotherapy* 92 (2): 164–89.
- Gilbert, Paul, Kirsten McEwan, Ranjana Mitra, Leigh Franks, Anne Richter, and Hellen Rockliff. 2008. 'Feeling Safe and Content: A Specific Affect Regulation System? Relationship to Depression, Anxiety, Stress, and Self-Criticism.' *The Journal of Positive Psychology* 3 (3): 182–91.
- Giménez-Dasí, Marta, Francisco Pons, and Patrick K. Bender. 2016. 'Imaginary Companions, Theory of Mind and Emotion Understanding in Young Children.' *European Early Childhood Education Research Journal* 24 (2): 186–97.
- González-Ruibal, Alfredo. 2012. 'Archeology and the Study of Material Culture: Synergies With Cultural Psychology.' In: Jaan Valsiner (ed.) *The Oxford Handbook of Culture and Psychology*. Oxford Handbooks Online. DOI: https://dx.doi.org/10.1093/oxfordhb/9780195396430.013.0008.
- González-Ruibal, Alfredo, Almudena Hernando, and Gustavo Politis. 2011. 'Ontology of the Self and Material Culture: Arrow-Making among the Awá Hunter–Gatherers (Brazil).' *Journal of Anthropological Archaeology* 30 (1): 1–16.
- Gravina, Brad, François Bachellerie, Solène Caux, Emmanuel Discamps, Jean-Philippe Faivre, Aline Galland, Alexandre Michel, Nicolas Teyssandier, and Jean-Guillaume Bordes. 2018. 'No Reliable Evidence for a Neanderthal-Châtelperronian Association at La Roche-à-Pierrot, Saint-Césaire.' *Scientific Reports* 8 (1): 15134.

- Greenbaum, Gili, David E. Friesem, Erella Hovers, Marcus W. Feldman, and Oren Kolodny. 2018. 'Was Inter-Population Connectivity of Neanderthals and Modern Humans the Driver of the Upper Paleolithic Transition rather than Its Product?' *Quaternary Science Reviews* 27: 316–29.
- Gusinde, Martin. 1986. *Los Indios de Tierra del Fuego: Tomo 2, Los Yámana*. Centro Argentino de Etnología Americana.
- Heckel, Claire E. 2018. 'Reconsidering Production Organization in the Early Upper Palaeolithic: The Case for Specialized Production of Aurignacian Beads.' *Quaternary International: The Journal of the International Union for Quaternary Research* 491 (October): 11–20.
- Henshilwood, Christopher S., Francesco d'Errico, Karen L. van Niekerk, Laure Dayet, Alain Queffelec, and Luca Pollarolo. 2018. 'An Abstract Drawing from the 73,000-Year-Old Levels at Blombos Cave, South Africa.' *Nature* 562 (7725): 115–18.
- Hewlett, Barry S., M. E. Lamb, B. Leyendecker, and A. Schölmerich. 2000. 'Internal Working Models, Trust, and Sharing among Foragers.' *Current Anthropology* 41 (2): 287–97.
- Hoff, Eva V. 2004. 'A Friend Living inside Me—The Forms and Functions of Imaginary Companions.' *Imagination, Cognition and Personality* 24 (2): 151–89.
- Hoffmann, Dirk L., Diego E. Angelucci, Valentín Villaverde, Josefina Zapata, and João Zilhão. 2018. 'Symbolic Use of Marine Shells and Mineral Pigments by Iberian Neandertals 115,000 Years Ago.' *Science Advances* 4 (2): eaar5255.
- Hong, K. M., and B. D. Townes. 1976. 'Infants' Attachment to Inanimate Objects. A Cross-Cultural Study'. *Journal of the American Academy of Child Psychiatry* 15 (1): 49–61.
- Hopkinson, Terry. 2013. "Man the Symboller". A Contemporary Origins Myth.' *Archaeological Dialogues* 20 (2): 215–41.
- Hovers, Erella, Shimon Ilani, Ofer Bar-Yosef, and Bernard Vandermeersch. 2003. 'An Early Case of Color Symbolism: Ochre Use by Modern Humans in Qafzeh Cave.' *Current Anthropology* 44 (4): 491–522.
- Hudson, Nathan W., and R. Chris Fraley. 2018. 'Moving toward Greater Security: The Effects of Repeatedly Priming Attachment Security and Anxiety.' *Journal of Research in Personality* 74 (June): 147–57.
- Ingold, Tim. 2006. 'Rethinking the Animate, Re-Animating Thought'. *Ethnos* 71 (1): 9–20.

- Jakubiak, Brittany K., and Brooke C. Feeney. 2016. 'Keep in Touch: The Effects of Imagined Touch Support on Stress and Exploration.' *Journal of Experimental Social Psychology* 65: 59–67.
- Jones, Andrew. 2007. *Memory and Material Culture*. Cambridge: Cambridge University Press.
- Joordens, Josephine C. A., Francesco d'Errico, Frank P. Wesselingh, Stephen Munro, John de Vos, Jakob Wallinga, Christina Ankjærgaard, et al. 2015. 'Homo Erectus at Trinil on Java Used Shells for Tool Production and Engraving.' *Nature* 518 (7538): 228–31.
- Keefer, Lucas A. 2016. 'Is There Anybody Out There?' Journal of Individual Differences 37 (4): 231–38.
- Keefer, Lucas A., Mark J. Landau, Zachary K. Rothschild, and Daniel Sullivan. 2012. 'Attachment to Objects as Compensation for Close Others' Perceived Unreliability'. *Journal of Experimental Social Psychology* 48 (4): 912–17.
- Keefer, Lucas A., Mark J. Landau, and Daniel Sullivan. 2014. 'Non-human Support: Broadening the Scope of Attachment Theory.' *Social and Personality Psychology Compass* 8 (9): 524–35.
- Kidd, Evan, Paul Rogers, and Christine Rogers. 2010. 'The Personality Correlates of Adults Who Had Imaginary Companions in Childhood.' *Psychological Reports* 107 (1): 163–72.
- Kind, Claus-Joachim, Nicole Ebinger-Rist, Sibylle Wolf, Thomas Beutelspacher, and Kurt Wehrberger. 2014. 'The Smile of the Lion Man. Recent Excavations in Stadel Cave (Baden-Württemberg, Southwestern Germany) and the Restoration of the Famous Upper Palaeolithic Figurine.' Quartär 61: 129–45.
- Kissel, Marc. 2017. 'Symbolic Culture.' In: Todd K. Shackelford and Viviana A. Weekes-Shackelford (eds.) *Encyclopedia of Evolutionary Psychological Science*. Cham: Springer. DOI: https://doi.org/10.1007/978-3-319-16999 -6_3318-1.
- Kissel, Marc, and Agustín Fuentes. 2018. 'Behavioral Modernity'as a Process, Not an Event, in the Human Niche.' *Time and Mind* 11 (2): 163–83.
- Klein, Richard G. 2008. 'Out of Africa and the Evolution of Human Behavior.' *Evolutionary Anthropology* 17 (6): 267–81.
- Knappett, Carl, and Lambros Malafouris. 2008. *Material Agency: Towards a Non-Anthropocentric Approach*. Springer Science & Business Media.
- Kurdek, Lawrence A. 2008. 'Pet Dogs as Attachment Figures.' *Journal of Social and Personal Relationships* 25 (2): 247–66.

- Langley, Michelle C. 2020. 'Space to Play: Identifying Children's Sites in the Pleistocene Archaeological Record'. *Evolutionary Human Sciences* 2, E41. DOI: https://dx.doi.org/10.1017/ehs.2020.29.
- Lavi, Noa, and David E. Friesem. 2019. *Towards a Broader View of Hunter-Gatherer Sharing*. Cambridge: MacDonald Institute Monographs. DOI: https://doi.org/10.17863/CAM.47185.
- Lbova, Liudmila. 2021. 'Personal Ornaments as Markers of Social Behavior, Technological Development and Cultural Phenomena in the Siberian Early Upper Paleolithic.' *Quaternary International: The Journal of the International Union for Quaternary Research* 573 (January): 4–13.
- Lenfesty, Hillary L., and Thomas J. H. Morgan. 2019. 'By Reverence, Not Fear: Prestige, Religion, and Autonomic Regulation in the Evolution of Cooperation.' *Frontiers in Psychology* 10 (December): 2750.
- Luo, Yu L. L., Keith M. Welker, Baldwin Way, Nathan DeWall, Brad J. Bushman, Tim Wildschut, and Constantine Sedikides. 2019. '5-HTTLPR Polymorphism Is Associated with Nostalgia Proneness: The Role of Neuroticism.' Social Neuroscience 14 (2): 183–90.
- Mackendrick, Kenneth G. 2012. 'We Have an Imaginary Friend in Jesus: What Can Imaginary Companions Teach Us About Religion?' *Implicit Religion* 15 (1). Available at: https://journals.equinoxpub.com/IR/article/view/14867.
- Maier, Andreas, and Andreas Zimmermann. 2017. 'Populations Headed South? The Gravettian from a Palaeodemographic Point of View.' *Antiquity* 91 (357): 573–88.
- Majors, Karen. 2013. 'Children's Perceptions of Their Imaginary Companions and the Purposes They Serve: An Exploratory Study in the United Kingdom.' *Childhood* 20 (4): 550–65.
- Malafouris, Lambros. 2015. 'Metaplasticity and the Primacy of Material Engagement'. *Time and Mind* 8 (4): 351–71.
- Mellars, P. 2005. 'The Impossible Coincidence. A Single-Species Model for the Origins of Modern Human Behavior in Europe.' *Evolutionary Anthropology: Issues, News, and Reviews* 14 (1): 12–27.
- Mikulincer, M., and P. R. Shaver. 2001. 'Attachment Theory and Intergroup Bias: Evidence That Priming the Secure Base Schema Attenuates Negative Reactions to Out-Groups.' *Journal of Personality and Social Psychology* 81 (1): 97–115.

Miller, Daniel. 2013. The Comfort of Things. John Wiley & Sons.

Morris, Jean, and Eleanor Preston-Whyte. 1994. *Speaking with Beads: Zulu Arts from Southern Africa*. New York: Thames and Hudson.

- Morris, Paul H., Vasu Reddy, and R. C. Bunting. 1995. 'The Survival of the Cutest: Who's Responsible for the Evolution of the Teddy Bear?' *Animal Behaviour* 50 (6): 1697–1700.
- Niemyjska, Aleksandra. 2019. 'When Do Keepsakes Keep Us Together? The Effect of Separation from a Partner on Directing Attachment to Inanimate Objects'. *Personal Relationships* 26 (2): 262–85.
- Niemyjska, Aleksandra, and Krystyna Drat-Ruszczak. 2013. 'When There Is Nobody, Angels Begin to Fly: Supernatural Imagery Elicited by a Loss of Social Connection'. *Social Cognition* 31 (1): 57–71.
- Peterson, Nicolas. 1993. 'Demand Sharing: Reciprocity and the Pressure for Generosity among Foragers.' *American Anthropologist* 95 (4): 860–74.
- Pettitt, Paul. 2020. 'Social Ecology of the Upper Palaeolithic: Exploring Inequality through the Art of Lascaux.' In: Luc Moreau (ed.) *Social Inequality before Farming*. McDonald Institute for Archaeological Research. DOI: https://doi.org/10.17863/CAM.60632.
- Piprani, John. 2011. 'Material Culture, Behavior, and Identity: The Human Body as Experiential Nexus.' *Time and Mind* 4 (3): 325–35.
- Rockliff, Helen, Paul Gilbert, Kirsten McEwan, Stafford Lightman, and David Glover. 2008. 'A Pilot Exploration of Heart Rate Variability and Salivary Cortisol Responses to Compassion-Focused Imagery.' *Clinical Neuropsychiatry* 5 (3): 132–39.
- Saleem, Muniba, Sara Prot, Mina Cikara, Ben C. P. Lam, Craig A. Anderson, and Margareta Jelic. 2015. 'Cutting Gordian Knots: Reducing Prejudice Through Attachment Security'. *Personality & Social Psychology Bulletin* 41 (11): 1560–74.
- Spikins, Penny. 2015. *How Compassion Made Us Human*. Barnsley: Pen and Sword.
- Spreng, R. Nathan, Emile Dimas, Laetitia Mwilambwe-Tshilobo, Alain Dagher, Philipp Koellinger, Gideon Nave, Anthony Ong, et al. 2020. 'The Default Network of the Human Brain Is Associated with Perceived Social Isolation.' *Nature Communications* 11 (1): 6393.
- Stade, Cory, and Clive Gamble. 2019. 'In Three Minds: Extending Cognitive Archaeology with the Social Brain.' In: Karenleigh A. Overmann and Frederick L. Coolidge (eds.) *Squeezing Minds from Stones: Cognitive Archaeology and the Evolution of the Human Mind*: 319. Oxford: Oxford University Press.
- Tai, Kenneth, Xue Zheng, and Jayanth Narayanan. 2011. 'Touching a Teddy Bear Mitigates Negative Effects of Social Exclusion to Increase Prosocial Behavior'. *Social Psychological and Personality Science* 2 (6): 618–26.

- Tarlow, Sarah. 2012. 'The Archaeology of Emotion and Affect.' Annual Review of Anthropology 41 (1): 169–85.
- Taylor, Marjorie. 2001. *Imaginary Companions and the Children Who Create Them*. Oxford University Press.
- Taylor, Marjorie, Stephanie M. Carlson, and Lynn Gerow. 2001. 'Imaginary Companions: Characteristics and Correlates.' In: Robert Stuart (ed.) *Theory in Context and Out*: 179–98. Westport, CT: Ablex Publishing.
- Taylor, Marjorie, Stephanie M. Carlson, Bayta L. Maring, Lynn Gerow, and Carolyn M. Charley. 2004. 'The Characteristics and Correlates of Fantasy in School-Age Children: Imaginary Companions, Impersonation, and Social Understanding.' *Developmental Psychology* 40 (6): 1173–87.
- Taylor, Marjorie, Alison B. Sachet, Bayta L. Maring, and Anne M. Mannering. 2013. 'The Assessment of Elaborated Role-Play in Young Children: Invisible Friends, Personified Objects, and Pretend Identities.' Social Development 22 (1): 75–93.
- Taylor, Marjorie, and Candice M. Mottweiler. 2008. 'Imaginary Companions: Pretending They Are Real but Knowing They Are Not.' *American Journal of Play* 1 (1): 47–54.
- Thwaite, Annie. 2020. 'A History of Amulets in Ten Objects.' *Science Museum Group Journal* 11. DOI: http://dx.doi.org/10.15180/191103.
- Trionfi, Gabriel, and Elaine Reese. 2009. 'A Good Story: Children with Imaginary Companions Create Richer Narratives.' *Child Development* 80 (4): 1301–13.
- Tylén, Kristian, Riccardo Fusaroli, Sergio Rojo, Katrin Heimann, Nicolas Fay, Niels N. Johannsen, Felix Riede, and Marlize Lombard. 2020. 'The Evolution of Early Symbolic Behavior in Homo Sapiens.' *Proceedings of the National Academy of Sciences of the United States of America* 117 (9): 4578–84.
- Vanhaeren, Marian, and Francesco d'Errico. 2005. 'Grave Goods from the Saint-Germain-La-Rivière Burial: Evidence for Social Inequality in the Upper Palaeolithic.' *Journal of Anthropological Archaeology* 24 (2): 117–34.
- Vanhaeren, Marian, and Francesco d'Errico. 2006. 'Aurignacian Ethno-Linguistic Geography of Europe Revealed by Personal Ornaments.' *Journal* of Archaeological Science 33 (8): 1105–28.
- Vanutelli, Maria Elide, and Michela Balconi. 2015. 'Empathy and Prosocial Behaviours. Insights from Intra- and Inter-Species Interactions.' *Rivista Internazionale Di Filosofia E Psicologia* 6 (1): 88–109.

- Varner, Gary R. 2008. *The History & Use of Amulets, Charms and Talismans*. Lulu Press.
- Wadley, Lyn. 2021. 'What Stimulated Rapid, Cumulative Innovation After 100,000 Years Ago?' *Journal of Archaeological Method and Theory* 28 (1): 120–41.
- Wei, Yi, Francesco d'Errico, Marian Vanhaeren, Feng Li, and Xing Gao. 2016. 'An Early Instance of Upper Palaeolithic Personal Ornamentation from China: The Freshwater Shell Bead from Shuidonggou 2.' PLoS One 11 (5): e0155847.
- Wengrow, David, and David Graeber. 2015. 'Farewell to the "Childhood of Man": Ritual, Seasonality, and the Origins of Inequality.' *The Journal of the Royal Anthropological Institute* 21 (3): 597–619.
- Wiessner, Polly. 2002. 'Taking the Risk out of Risky Transactions: A Forager's Dilemma.' In: Frank K. Salter (ed.) *Risky Transactions: Trust, Kinship, and Ethnicity*: 21–43. Oxford: Berghahn Books.
- Wiessner, Polly. 2014. 'Embers of Society: Firelight Talk among the Ju/'hoansi Bushmen'. Proceedings of the National Academy of Sciences of the United States of America 111 (39): 14027–35.
- Wigger, J. Bradley, Katrina Paxson, and Lacey Ryan. 2013. 'What Do Invisible Friends Know? Imaginary Companions, God, and Theory of Mind.' *The International Journal for the Psychology of Religion* 23 (1): 2–14.
- Winnicott, D. W. 1953. 'Transitional Objects and Transitional Phenomena; a Study of the First Not-Me Possession.' *The International Journal of Psycho-Analysis* 34 (2): 89–97.

CHAPTER 7

In the Company of Wolves: compensatory attachments and the human-dog bond

Abstract

Why are we able to form such an intense emotional bond with other animals, such as dogs, despite them being so different from ourselves in so many ways? In this chapter, we consider the human emotional vulnerabilities that drove our close relationships with canids. We explore how an understanding of compensatory attachments can provide a new perspective on the inclusion of wolves into human societies, and the significance of their dog descendants to our emotional wellbeing today.

We first explore the roles of dogs in present hunting and gathering societies, and the potential significance of bringing wolf companions into our emotional lives. We find that, whilst there are considerable cultural differences, dogs and people have a capacity to form remarkably strong bonds, and dogs can take up a sometimes uncomfortable position as *almost human*.

(Abstract continued on next page)

How to cite this book chapter:

Spikins, P., 2022. *Hidden Depths: the origins of human connection*. Pp. 295–339. York: White Rose University Press. DOI: https://doi.org/10.22599/HiddenDepths.h. License: CC BY-NC 4.0

(Abstract continued from previous page)

We then ask whether the domestication of wolves may have been more influenced by human emotional needs than we may have currently assumed. Whilst we tend to view the domestication of wolves as a process engineered by humans, and indicative of our particular elevated capabilities or intelligence, our emotional vulnerability and capacity to make compensatory attachment may have had a key role to play.

A closer consideration of our shared evolutionary history reveals that wolves and humans share a deep past of becoming incrementally closer to each other in terms of social emotional motivations. As we have seen in Part 1, selection pressures over the last 2 million years moved human emotional motivations closer to those of highly collaborative social carnivores such as wolves, whilst, as we have seen in Chapters 4 and 5, the period 300,000 to 30,000 years ago brought new capacities to make novel relationships, and new emotional vulnerabilities. During this period, the emotional motivations of wolves seem to have moved closer to those of humans through living in close proximity.

Wolf domestication is, perhaps, best seen as a two-way process in which each species moved to fill an emotional gap in each other's lives.



Figure 7.1: Artwork: Sympathy, c. 1878, Briton Rivière. Photo: Tate. Used with permission.

Introduction

Why have we developed such close relationships with many species of animals, and with dogs in particular?

Across human cultures and historical periods, there is often a recognition that animals can play an important emotional role in our lives. Dogs and humans can share a remarkably close emotional bond, as shown in this late 19th-century painting by Briton Riviere entitled *Sympathy*, *c*. 1878 (Figure 7.1). Despite our evolutionary separation, we seem to understand each other.

We find dogs almost everywhere that there are people. As early explorers came across indigenous peoples on almost every continent, they also encountered their dogs (Figure 7.2). The explorers themselves were all too familiar with dogs as hunting aids, working animals or companions, and the presence of dogs in people's lives, even in the farthest reaches of the world, went largely unnoticed. Yet here is an entirely different species, living alongside and in close relationships with people. That we would develop such a close relationship with a descendant of wolves is truly remarkable, and not necessarily easy to explain.




Figure 7.2: Dogs were almost ubiquitous wherever colonists met indigenous hunting and gathering populations. This late 19th-century drawing of an indigenous Australian 'native encampment' shows a dog asleep in the foreground. *Native Encampment* (detail). Edwin Carton Booth, 1876. Image: Skinner Prout, Public domain, via Wikimedia Commons: https:// commons.wikimedia.org/wiki/File:Native_Encampment_by_Skinner _Prout,_from_Australia_(1876,_vol_II).jpg.

Not only did almost all the hunter-gatherer societies that explorers encountered share their lives with dogs but occasional accounts also demonstrated perhaps surprising levels of affection for them. This indicates that these dogs often played an emotional, rather than simply functional, role in the people's lives. The Swedish explorer Lumholtz, cited in Serpell (2016b), for example, recorded the remarkable level of affection that indigenous huntergatherers in Australia gave to their dogs (dingoes). He notes that the peoples he met treated their dogs:

With greater care than they bestow on their own children. The dingo is an important member of the family; it sleeps in the huts and gets plenty to eat, not only of meat but also with fruit. Its master never strikes, but merely threatens it. He caresses it like a child, eats the fleas off it, and then kisses it on the snout. ... When hunting, sometimes it refuses to go any further, and its owner has then to carry it on his shoulders, a luxury of which it is very fond. (Serpell 2016b: 302)

The anthropologist Betty Meehan later added support to this picture, commenting:

It is clear that for some members of the Anbarra community, dogs and especially pups fulfilled an important emotional role. Every Anbarra person loved 'puppies', and, as far as we could interpret, treated them tenderly as if they were human babies. They forced food upon them, cuddled and talked to them, slept with them and carried them around. (Meehan, Jones, and Vincent 1999: 100)

Perhaps most tellingly, such accounts demonstrate that dogs could move into people's emotional lives where human social connections were sometimes not enough. Meehan continues to describe, for example, the case of a woman who was an older and less favoured wife who fought with her husband and sister and saw little of her son. She had an unusually large number of dogs (about 10), with whom she slept at night, often engaging in animated conversations with them. Her dogs were devoted to her and she, in turn, carefully fed and cared for them. She even made a small cloth shelter similar to those made when women were giving birth for one of the female dogs when she had a litter of puppies (Meehan, Jones, and Vincent 1999).

Stories of dogs transforming people's lives by being loyal companions and sources of emotional support are even more common in modern societies. Dogs are awarded medals for bravery in combat and for risking their lives to save their owners, and we even build statues to dogs who have shown extraordinary loyalty. They often take up a role as an ever-present source of affection and loyalty, and are seen as our 'best friend', with us through all adversity. Dogs traditionally play a role as the willing companions and source of emotional support for children (Figure 7.1) and, as adults, research has even shown that, in modern Western societies, only romantic partners are preferred above our pet dogs as a source of emotional support in times of stress (Hart and Yamamoto 2016; Meehan, Massavelli, and Pachana 2017). There are numerous accounts of how dogs have saved people from depression and loneliness, or isolation, or have transformed their lives in other ways. Most of us will have experienced some kind of close interaction with the descendants of tame wolves who now share our lives. Dogs play a significant role in people's lives across the world, whether living as close companions, as is typical in many modern industrial societies, as working dogs, or as free-ranging dogs associated with human settlements.

What can an understanding of the evolutionary background to human evolved emotional dispositions contribute to our understanding of how dogs came to take up such an important role in many of our lives? Might the emotional sensitivities and vulnerabilities we have discussed in Chapters 4 and 5 play a more important role in the emerging relationship between people and wolves during the Upper Palaeolithic than has previously been assumed?

Here, we first consider insights from ethnographic contexts before considering what we can learn from dogs in modern contexts. We reappraise the archaeological evidence for the 'domestication' of wolves to consider if human emotional vulnerabilities may have played a more significant role in bringing dogs into human lives than we generally appreciate.

Dogs in recent ethnographic contexts

As we have seen in Chapter 1, many hunter-gatherer groups keep a range of different animals as pets, including birds and monkeys, and it seems that these animals play a certain emotional role (Bradshaw 2017). They seem to stimulate similar types of reactions to those we have to our own infants, and some of our tendencies to care for animals may stem from the selective value of demonstrating a reputation as someone sensitive to the needs of the vulnerable (Bradshaw 2017) (see Chapter 4). However, dogs are unique in certain ways in the level of intimacy that they have with human lives (MacLean et al. 2017). It has been dogs who most clearly adapted themselves to suit life with humans, as well as humans who adapted ourselves to suit life with dogs. They are found sharing their lives with hunting and gathering peoples from Australia (Figure 7.2) to Tierra del Fuego (Figure 7.3), to East Africa (Figure 7.4).

Dogs as a form of technology

At first sight, the presence of dogs in ethnographically documented societies seems to be explained through their usefulness in various tasks. Certainly, we often see cases in which dogs perform some kind of useful function (Brougham 2018). Arctic hunter-gatherers depended on teams of dogs to get around their landscape, and to carry the tools they needed to hunt and the meat from animals they hunted, for example (Figure 7.5). Further to the south, in less extreme conditions, North American societies also used dogs as pack animals using travois (a type of sled using two poles; see Figure 7.6). Dogs can also help in hunting, in effect making up for the relatively ineffective senses we inherit as primates. They have a remarkable ability to track prey and are also adept at killing small animals. Women in Central Australian groups commonly used dogs to flush out small game,



Figure 7.3: This photograph, taken around 1930, shows dogs accompanying Selk'nam hunters in Tierra del Fuego. Unknown author. Public domain, via Wikimedia Commons: https://commons.wikimedia.org/wiki /File:Selknam_cazando.jpg.



Figure 7.4: Modern Hadzabe of East Africa returning from a hunt with their dogs. *Hadazbe Returning from Hunt*. Andreas Lederer, CC BY 2.0, via Wikimedia Commons: https://commons.wikimedia.org/wiki/File:Hadazbe _returning_from_hunt.jpg.



Figure 7.5: Inuit coming down Tree River by sled. J. J. O'Neill, CC BY-SA 4.0, via Wikimedia Commons: https://commons.wikimedia.org/wiki/File:Inuit _coming_down_Tree_River_by_sled_(38571).jpg.




Figure 7.6: This depiction, published in 1917, shows indigenous North American hunter-gatherers of the Bison area travelling between encampments using dogs with travois to carry their loads. Clark Wissler, Public domain, via Wikimedia Commons: https://commons.wikimedia.org/wiki /File:The_American_Indian_Fig_11.jpg.

for example (Balme and O'Connor 2016). Hunters in lowland neotropics of South America increase their hunting efficiency when hunting medium or large rodents, such as agoutis or pacas, by using dogs to find and corner, or flush out, these animals (Koster 2008; Koster 2009). Moreover, dogs' highly attuned senses can be important in defence, such as acting as watchdogs in the event of intergroup feuding (Koster 2009). Many speculate that, in the Palaeolithic, dogs may have played a role in defence against the dangerous predators such as cave lions or hyenas that were common at the time (Germonpré, Fedorov, et al. 2017). Dogs are even used in some societies as a source of wool or furs (Germonpré et al. 2020). Some authors have even argued that domesticated wolves or proto-dogs played a key role in the decline of large carnivores during the Ice Age, as well as in the overhunting of large game, particularly mammoths (Germonpré, Fedorov, et al. 2017; Shipman 2015a; Shipman 2015b).

However, there is another side to the story.

Dogs as playing a role in emotional wellbeing

Ancient dogs may not have been as useful as we might imagine, nonetheless. The range of uses of dogs in recent ethnographic contexts may be a little misleading as these functions often depend on particular morphologies or traits that developed well after domestication and are specific to certain tasks, such as large robust physiques suited to carrying loads. Despite what we might imagine, unspecialised dogs are not always useful hunting aids. Dogs that live amongst forest-living hunter-gatherers in Central Africa, for example, only appreciably increase yields when hunting small animals such as pouched rats. They can actively interfere with more collaborative hunts of large game (Lupo 2017). Meehan, considering the use of dogs amongst the Ambarra of Australia, for example, concludes that most camp dogs were 'absolutely hopeless at hunting' (Meehan, Jones, and Vincent 1999: 102). This is an observation mirrored in other studies (Balme and O'Connor 2016; Smith and Litchfield 2009), though some argue that dogs may have been useful in hunting in some contexts (Koungoulos and Fillios 2020). It has been argued that the efficient hunting of large animals such as kangaroos would only have been possible in Australia through the introduction of highly bred and trained European dogs (Meehan, Jones, and Vincent 1999). Dogs may be useful when tracking and flushing out small game, but seem likely to have been a hindrance in hunting large game, which they may well have tended to scare away. Much of the usefulness of dogs for carrying loads may also be a result of later morphological changes following domestication. Wolves themselves are agile and nimble, rather than robust, with only distinctive stocky breeds used in carrying loads in North American contexts (Brougham 2018). Even some of the potential usefulness of dogs to alert us to dangers may have developed well after proto-dogs began to share their lives with humans. Though modern dogs bark frequently, for example, barking is very rare in wolves (Bradshaw 2017). Many societies, such as the Martu of Australia, have many dogs but make no use of them to hunt or for any other economic function (Lupo 2017).

Attitudes towards dogs in small-scale societies can reveal interesting insights into their potential relationship to humans in the distant past. However, the picture of human relationships to dogs in such contexts is complicated.

There are certainly examples of contexts in which dogs are treated with disdain and even abuse. Amongst many Central African populations, such as the Aka, dogs are often treated harshly (Lupo 2011). Even when considered useful in hunting, dogs may nonetheless not necessarily be treated with much respect (Serpell 2016). Many of the ways in which dogs are treated can also seem alien to our cultural perspective. Dogs may be a source of food, with the consumption of dogs recorded in both ethnographic and archaeological contexts, for example (Clutton-Brock 1995; Germonpré, Lázničková-Galetová, et al. 2017; Serpell 2016a). However, when we look more deeply, we can see that cultural beliefs about dogs can play a major role in our attitudes towards them. The Aka, for example, treat dogs harshly as they are seen as reincarnations of witches or sorcerers, and so dangerous (Lupo 2011). These reactions are not, therefore, particularly surprising. Believing dogs to be dangerous also leads to an equal lack of empathy in modern contexts (Jordan 1975; Serpell 2016a). As we have seen in Chapter 1, our tendency to empathise with anybody or any being is much influenced by our beliefs about them, and dogs are no different. Our modern Western sensibilities can also affect our understanding of what it might mean in emotional terms for dogs to be seen as food. Eating dogs can be a very practical response. That there were dogs that were eaten does not necessarily mean that there were not also dogs that were much loved, or even that dogs that were eaten were not mourned. In some cultures in which dogs are killed and eaten, this often happens in a ritual context as sacrifices who are mourned (Clutton-Brock 1995). Moreover, even where dogs are seen as simply a source of food, there are often certain dogs that are seen as being appropriate for being companions, whilst others are destined to be eaten (Serpell 2016).

Almost everywhere, dogs are recognised as sharing an intelligence and emotional capacities not unlike our own (Serpell 2016a).

Rather than their differences, it is their very similarity to humans that tends to be the root cause of some of the least empathetic treatment of dogs. Whilst dogs might seem similar to us in many emotional ways, they cannot behave according to human social rules or understandings. They lack any understanding of past or future, understand our language in only the very crudest of ways, and often behave in ways that are seen by human standards as immoral or disgusting (Serpell 2016b). They are, thus, often punished for behaviour that is simply following their instincts because of our own gut feelings that they *should have known better*. Being rather too much like humans also makes them easy scapegoats for displaced aggression (Singer 1978), and it is dogs that are the animals most frequently abused cross-culturally (Gray and Young 2011). For example, amongst the Matinen of Indonesia, whilst men form close relationships with their hunting dogs, carrying them around and even taking them to bed with them at night, women tend to treat them aggressively. This is interpreted as a displacement of their frustrations at gender inequalities that it is difficult to express overtly (Broch 2008). Dogs found in many archaeological contexts have been subject to aggression, as demonstrated from tooth loss and tooth fractures (Losey et al. 2014). Rather than not being similar enough to fit into human society, dogs can be *too close for comfort*.

For better or worse, dogs often occupy a liminal zone, in some respects animal but often seen as human-like. If they do not quite fit human ideals of how they ought to behave, or if cultural beliefs impose misplaced motivations on them, they can be subject to abuse.

The very humanness that can cause aggression towards them also makes them a frequent source of emotional support, however.

There are several ways in which dogs often play an important emotional role in recent hunter-gatherer contexts. Dogs are occasionally kept explicitly as companions, such as is recorded amongst the Iňupiag (Germonpré et al. 2020). More commonly, however, dogs are frequent playthings and companions for children in almost all foraging contexts (Gray and Young 2011); see Figure 7.7. They are also often treated as infants, and, perhaps rather surprisingly from our cultural sensitivities, breastfeeding of puppies is common (Simoons and Baldwin 1982). These puppies, even as adult dogs, will be seen as sufficiently human-like, as having somehow taken on something important from a person, that the thought of eating them would be repugnant (Bradshaw 2017; Serpell 1987). Adult dogs can fill the place of close kin for whom one would have intense loyalties and go to great lengths to look after and protect, and who provide an important source of reassurance and emotional support. It is not unusual for dogs to be present and much cared for without seeming to perform any useful function. They may be cared for when ill or injured, provoke a distinct sense of grief at their passing, and are sometimes buried with their owners, or even individually (Serpell 2016b).

Amongst northern-latitude animistic traditions for which people, animals and objects all have a distinct spiritual essence, dogs can have a particular



Figure 7.7: Children, in particular in hunting and gathering contexts, often develop a close relationship with dogs, especially puppies. This photograph from the American Museum of Natural History shows Inuit children playing with their pet dogs, *c*. 1900. Internet Archive Book Images, no restrictions, via Wikimedia Commons: https://commons.wikimedia.org/wiki/File:The _American_Museum_journal_(c1900-(1918))_(18162508871).jpg.

position within human social relationships. Individual animals of other species, such as reindeer, are seen as more of a collective spirit, whilst dogs may reveal their individual soul (Losey et al. 2011). Rather than all dogs being almost human, however, it is rather more the case that *some dogs* reveal themselves to be human-like. Much like we may view other people with little regard, yet others as a means of achieving our own ends, and others we may care deeply for, dogs can occupy very different roles in the lives of humans. Those who were not seen to display a particularly human spirit may be discarded at death; others may be afforded a human-like burial in keeping with the human-like soul (Losey et al. 2011). Each dog, like each human, has their own individual identity.

Sometimes, dogs in ethnographically documented contexts are treated with what we might view as too much, rather than too little, affection, or at

least with too great a leniency, being permitted to behave freely with few constraints despite the consequences. Perhaps surprisingly, dogs are almost never trained in the sense we might understand the word of being subject to positive or negative reinforcement, but rather they are expected to learn from imitation (Koster 2009), much as is typical of childhood social learning (Hewlett, Lamb, and Leyendecker 2000). This extreme level of tolerance towards dogs can be the cause of problems. Serpell describes, for example, how the Onges from the Andaman Islands are so loving towards their dogs that they have become a pest, far outnumbering the human population, creating constant flea infestations and common bites and keeping people awake at night with continuous barking and howling (Serpell 2016b, after Cipriani 1966).

The relationship between indigenous Australian hunter-gatherers and dingoes, an ancient lineage of dog unique to the region, is perhaps one of the most enlightening.

Dingoes are particularly significant because their evolutionary history and behaviours lie somewhere between wolves and modern free-ranging dogs (Crowther et al. 2014; Miklosi 2014), discussed in more detail in Chapter 8. Dingoes can hunt, parent and share food collaboratively, much as wolves do, yet are more tolerant of humans (Miklosi 2014). Dingoes are somewhat more like wolves in social terms than our other modern dogs, making them perhaps our best analogy for early proto-dogs. Their abilities to hold human gaze, important in bonding, lies for example between that of wolves and dogs (Johnston et al. 2017).

Given that their abilities to share goals and understand human emotional responses are somewhat reduced compared to 'domestic' dogs, that some of the closest relationships between humans and dogs are between indigenous Australian populations and dingoes is perhaps surprising. It is almost as if, by being less useful, they become more significant emotionally.

Perhaps more than any other dogs seen in ethnographic contexts, it is dingoes that were most clearly filling an emotional gap in people's lives. Whilst there is some evidence that, after European colonisation, imported domesticated dogs may have been useful hunting aids (Koungoulos and Fillios 2020), possibly even for large game such as kangaroos, the usefulness of dingoes in hunting is much less evident. Their use as a type of technology was limited. Dingoes mostly served a function as hunting aids for women hunting small game, and as 'blankets', and did not hunt large game or carry loads (Balme and O'Connor 2016; Smith and Litchfield 2009). In contrast, it is their role as companions and as a source of emotional support that is the most evident (Meehan, Jones, and Vincent 1999). Dingo puppies would commonly be breastfed and be companions and playthings for children, and treated with a great deal of affection (Balme and O'Connor 2016). Dingoes in Anbarra society in Arnhem Land provided a psychological defence against malevolent spirits, and played a particularly important role as companions for children and the elderly (Meehan, Jones, and Vincent 1999). Dingoes appear to have been treated 'almost as members of the family rather than as personal property' (Gunn, Whear, and Douglas 2010, after Berndt and Berndt 1988).

Despite their intimate relationship with people, dingoes were far from domesticated as we might understand the term. Adults were usually not deliberately fed but would scavenge for food, could suffer from diseases and could often be undernourished (Smith and Lichfield 2009). Their affiliation with people would often loosen as they became adult dogs, when they became less appealing to humans. Except in the case of a few favoured animals, adult dogs would usually return to free-ranging communities, which lived in more distant association with human groups (Gunn, Whear, and Douglas 2010). Only in a few rare circumstances were breeding adult populations integrated into indigenous communities (Smith and Lichfield 2009). This relationship with dingoes demonstrates how emotionally close people can come to animals that are effectively 'wild' without these groups being significantly dependent on each other, economically or practically.

Overall, it is clear that in hunting and gathering contexts, as in modern Western industrialised societies, dogs can play an important role in making the emotional context of childhood feel more supportive and in being a friend to adults when they feel they need one. Moreover, where there is a lack of connection or a sense of loneliness in human relationships, dogs can provide the emotional support to fill the gap. As we have seen in Chapter 5, this is not just important for individuals but for societies as a whole. Bolstering our sense of being socially safe through attachments to dogs makes individuals both more resilient, and better able to develop relationships based on trust and generosity, and also fosters more social collaboration at a community level. Studies of the psychological significance of dogs in modern contexts can help us to understand the emotional role that they can play.

Dogs as sources of emotional support in modern industrialised contexts

What drives the remarkable intimacy between humans and dogs? Recent research in modern industrialised contexts has given us some important insights. We have discovered that dogs share many of our most critical emotional capacities. They are emotionally capable of forming strong bonds of love and affection, and can understand and empathise with many of our feelings (Albuquerque et al. 2016; Kis et al. 2017; Nagasawa et al. 2015; Turcsán et al. 2015). Dogs synchronise their stress levels with ours (Sundman et al. 2019), and even share a similar physiological reaction to crying babies (Yong and Ruffman 2014). A study of children in Spain, aged between six and 13, showed that they rated dogs as similar to humans on scores of cognitive and emotional capacities, such as intelligence and abilities to feel pain or happiness, for example (Menor-Campos, Hawkins, and Williams 2018). To them, dogs did not seem to be so different to humans.

Dogs can act in lieu of people as a source of emotional support in adults (as discussed in Chapter 5). They can even act in a way that is psychologically a little like parents as attachment figures. This means that, when we are with a dog with which we are emotionally attached, the release of opiates like oxytocin and beta endorphin make us feel safe and calm (Beetz et al. 2012; Kis, Ciobica, and Topál 2017; Kis et al. 2017). They make us feel loved and cared for, provide a 'safe haven' and give us the confidence and self-esteem to approach any difficulties we face (Kurdek 2008; MacLean and Hare 2015). Dogs can have a significant impact on improving emotional wellbeing (Brooks et al. 2018). As we have seen in Chapter 5, this is important not just for individuals but for societies as a whole, as bolstering our sense of social safety through the emotional support of dogs both makes individuals more resilient and fosters more social collaboration within communities. In Chapter 6, we discussed how a closer attachment to cherished objects seemed to have developed during the COVID-19 lockdown in the UK. Alongside many other pets, pet dogs were even more important, maintaining emotional wellbeing for many people (Ratschen et al. 2020; Shoesmith et al. 2021).

The support provided by dogs not only compensates for where social relationships may be deficient but also complements the support of people around us, even when supportive relationships are abundant. That dogs are not judgemental can sometimes mean that they are more effective means of emotional support in certain situations, for example. When having to complete a stressful or demanding task, it is often the company of a dog that is even more beneficial than that of a friend (Allen et al. 1991). That dogs share with us a beating heart and a capacity to care about us, to express affection and to show a certain level of empathy, can have a profound effect. Far from being a passive part of our lives or an object of functional use, dogs in modern societies certainly seem to be playing an important emotional role, and providing a means by which we are better able to cope with our own emotional vulnerabilities. They may fill a specific emotional void at the particular point it appears, but dogs also fulfil many of our basic emotional needs and respond to vulnerabilities that are part of our everyday lives. As we have seen in Chapter 5, dogs, or other sources of feelings of warmth, security and social safeness, do not just make us individually healthier but also make societies more collaborative and resilient. Much like comforting objects, discussed in Chapter 6, our close relationships with dogs in modern industrialised contexts tells us about a remarkable human capacity to find comfort, warmth and emotional safety outside of close human bonds. Much like our dependence on comforting objects today, our relationships with pet dogs also illustrates the additional needs for comfort and social support that our rather disconnected and isolated modern societies impose.

The process by which wolves came to be 'tame' is often seen as one that demonstrates the elevated intelligence of modern humans, and a new drive and capacity to control the environment, including animals, to our own ends. Could tame wolves or early dogs have, instead, been incorporated into human societies as a response to new emotional vulnerabilities?

Reappraising the domestication of wolves from the perspective of emotional vulnerabilities

Interpretation of the mechanisms underlying wolf domestication to date have tended to emphasise the practical or economic usefulness of either side of the wolf-human relationship. Wolves are seen as domesticated through being functionally useful for people (as described above) whose new elevated cognitive abilities paved the way for domestication, and people are seen as serving as a source of scraps of food to scavenge (Jung and Pörtl 2018).

A reappraisal of the archaeological evidence, in the context of our understanding of the evolution of our increasingly socially attuned and yet emotionally vulnerable minds, allows us to cast a new perspective on the socalled 'domestication' of wolves. Rather than elevated cognitive capacities, and economic drivers, it may have been human emotional vulnerabilities, alongside similar sensitivities in wolves themselves, that drove strong bonds between humans and wolves.

Archaeological evidence

Research into wolf domestication has tended to first focus on the *timing* of wolf domestication as the primary means of understanding how it occurred. The exact timing of the sustained domestication of wolves remains in debate, and the process almost certainly took many thousands of years. Genetic evidence, for example, suggests that there were very probably multiple points of domestication across Europe and Asia, as well as many instances of continued interbreeding between proto-dogs and wolves (Caspermeyer 2017; Godinho et al. 2011; Skoglund et al. 2015). In North America, for example, around half of grey wolves have a black coat coloration that came from interbreeding with populations of dogs arriving with humans into the continent (Bradshaw 2017). The earliest traceable genetic ancestor of modern dogs lived around 15,000 to 20,000 years ago (Cagan and Blass 2016; Druzhkova et al. 2013; Skoglund et al. 2015). However, the complexity of intermixing within the genetic record means that the first wolves came to live in close proximity to humans many thousands of years prior to this point (Freedman and Wayne 2017). Either earlier protodogs living in close proximity to humans left no direct descendants or the confusion created by high degrees of interbreeding with wolf populations makes their existence almost impossible to identify (Larson et al. 2012; Skoglund et al. 2015).

Potential evidence exists of morphological changes, typical of domestication (or, as we have seen in Chapter 4, something best described as *increasing tolerance or tameness*) occurring in wolves not long after modern humans entered Europe. Wolves, or perhaps even proto-dogs, dating to around 30,000 years ago in Europe, show a reduction in size and in snout length, for example (Germonpré, Lázničková-Galetová, and Sablin 2012). However, these interpretations remain somewhat contentious, as it may be difficult to differentiate such changes from morphologies that may have existed in contemporary wolf populations (Boudadi-Maligne and Escarguel 2014; Germonpré et al. 2015; Morey 2014). Nonetheless, a proto-dog from Razboinichya cave in Siberia, dated to 33,000 years ago and similar to those in Europe, also shares many features with modern dogs, rather than wolves (Druzhkova et al. 2013; Ovodov et al. 2011). Entirely conclusive evidence may be difficult to find, but there is certainly suggestive evidence that wolves took up close relationships with humans not long after modern humans arrived in Europe.

It is what archaeological evidence can tell us about the nature of the relationship between humans and dogs that is perhaps the most interesting.

Perhaps surprisingly, there seems to be limited evidence that dogs perform a functional role, though this evidence might, of course, be rather difficult to find. Neolithic dogs from Siberia may show certain signs of being used as load animals through osteoarthritic changes in the limbs (Losey et al. 2011). However, these results remain speculative. Equally, these are late examples and, as we have seen, load animals tend to be a rather specialised breed. Specialised forms of dog do not seem to appear until late in the archaeological record. The earliest possible example of a specific form of dog is that of Late Glacial small dogs found the south-west (Pont d'Ambon and Montespan) and north of France (Le Closeau), of which 49 examples date from 15,000 years ago onwards (Pionnier-Capitan et al. 2011). However, whether these dogs are notably smaller than wolves as a side effect of domestication or through some functional advantage of a smaller size that made life alongside humans more successful, such as for catching rodents or being less costly to feed, is difficult to determine.

Evidence for how people treated their dogs is more revealing. That the deaths of dogs or proto-dogs prompted certain rituals or practices gives us some indication of, at least, intense conflicting feelings towards dogs and, in many cases, what was likely to have been a sense of grief at their passing.

The act of burying a dog at death, or carrying out a particular ritual, much as we might for a human, almost certainly indicates an appreciation of the unique identity of dogs within human lives. Early proto-dogs or wolves, dating to around 30,000 years ago, found at Předmostí in the Czech Republic, for example, include one individual found with a large bone inserted between its jaws after death (Germonpré, Lázničková-Galetová, and Sablin 2012), potential evidence of a certain human drive to nurture this animal with food. Several contemporary proto-dogs also have holes that have been incised into the crania, which have been interpreted as a potential intention to allow their souls to be released into an afterlife (Germonpré, Lázničková-Galetová, and Sablin 2012).

Somewhat later in time, we see the appearance of dog burials. Dogs may have been buried as spiritual protectors or as beings with a human-like soul, and we may never entirely understand the motivations for interring dogs as if they were humans. It is not uncommon for certain groups, such as the Aka, who usually accord little respect or dignity to dogs, to nonetheless sometimes bury a particularly good hunting dog as a sign of respect for their contribution (Serpell 2016b). Nonetheless, many burials do appear to demonstrate the particularly significant role of dogs in people's lives, a little like that of a family member (Morey 2006).

Probably the earliest accepted dog burial is that of a dog buried within a double grave of a 50-year-old man, a 20- to 25-year-old woman, and another dog, at Bonn-Oberkassel in Germany around 14,000 years ago (Janssens et al. 2018; Morey 2010). The site was excavated over a hundred years ago, making the precise dating of this burial, and the details of placement of the people and the dog, rather uncertain. However, it is not details of stratigraphy or orientation of remains that are the most significant element of this burial. Instead, it is that the remains document probably one of the earliest cases of apparent care that seems to have been given to a dog during a lengthy period of illness. The dog, a juvenile who died at about 27 to 28 weeks, suffered from canine distemper, as well as periodontal disease (probably related to associated immune deficiency). It was severely ill from 19 weeks onwards, and would have been unlikely to survive without considerable care, which has been interpreted as an indication of a close emotional bond with the people who must have looked after it (Janssens et al. 2018).

Dog burials become more common from the end of the glacial period. More securely dated dog burials have been recovered at the North American sites of Koster and Stillwell II in Illinois dating from around 10,000 years ago (Perri et al. 2019). Here, three dogs were buried in clearly demarcated pits, with a certain level of care. Dogs must have accompanied some of the earliest colonists into the Americas (Perri et al. 2021).

The practice of burying certain dogs at death is seen in many contexts (Morey 2006). Some of the most famous dog burials date to the Holocene. Perhaps the most well known are those from the Late Mesolithic site of Skateholm in Sweden, dating to about 6,500 to 5,500bp. These burials seem to fit with the perception of dogs as remarkably human-like seen in animistic contexts (Larsson 1990). Within the large hunter-gatherer cemetery at Skateholm, there are 14 dog burials, each of which seems to indicate a dog with a certain status or personality who may have been significant at the time. In one case, a woman and dog were buried together, with the body of the dog situated above the women's legs. In another case, a single dog was buried alone, and was interred with more grave goods than other human burials, including flint flakes, red deer antler and a stone hammer. Red ochre was also often scattered over the dogs' corpses (Larsson 1990; Morey 2010).

Robert Losey has interpreted dog burials by Holocene foragers societies in the Cis-Baikal as signs of dogs that were seen as having human-like souls (Losey et al. 2011). Further potential evidence for care of an injured dog comes from this region, where a dog (or proto-dog/wolf) found at Ust'-Khaita and dated to around 12,000 years ago had suffered a puncture wound to the crania and scapula that had healed, possibly suggesting care from humans (Losey et al. 2013). In an animistic understanding of the world, typical of many hunting and gathering societies, certain dogs may have shown themselves to be human-like and, thus, a human-like treatment at death may also have seemed most appropriate. Perhaps for this reason, dog burials seem to be particularly associated with forager societies in the Cis-Baikal, rather than later pastoralists whose worldviews may have been less in keeping with attributing a human agency to animals (Losey et al. 2013). A dog at Pad'-Kalashnikova, dating to around 6,900 years ago, was individually buried in a sitting or crouched position, for example (Figure 7.8). Another, buried at Ust'-Belaia around 6,800 years ago, was buried wearing a



Figure 7.8: Prehistoric dog burial from Pad'-Kalashnikova. Image copyright Losey et al. (2013): https://doi.org/10.1371/journal.pone.0063740.g006. Shared under the Creative Commons Attribution Licence CC BY 4.0.

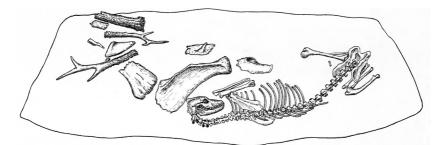


Figure 7.9: Prehistoric dog burial from Ust'-Belaia, Siberia. Image copyright Losey et al. (2013): https://doi.org/10.1371/journal.pone.0063740.g007. Shared under the Creative Commons Attribution Licence CC BY 4.0.

necklace of red deer teeth, as well as some antler and other faunal remains (Losey et al. 2013); see Figure 7.9.

Other burials apparently indicating much affection for dogs include that in a Natufian (pre- or early agricultural) context at Ein Mallaha, in Israel. Here, the 11,000- to 12,000-year-old burial of a puppy was associated with an elderly

individual whose left wrist was partially under the forehead of the puppy, interpreted as denoting an affectionate relationship (Morey 2010).

Other canids also played an apparently emotionally significant role in people's lives, even if this did not lead to full domestication. There are even cases where foxes have been buried in a human-like way. An extinct fox was found buried alongside humans in the 2,000- to 3,000-year-old hunter-gatherer cemetery of Loma de los Muertos in Patagonia, for example, interpreted as indicating some particular emotional relationship, or recognition of the fox as somehow human-like (Prates 2014). Similarly, a burial of a red fox, dated to 14,000 years ago, was also found alongside human graves in a pre-Neolithic context at 'Uyun al-Hammam in Israel (Maher et al. 2011). These foxes may have been, at least in some understanding of the term, *friendly* towards humans. Whilst it is dogs who have particularly taken up a widespread role in our lives, canids in general share many emotional similarities and needs to humans as close relationships with foxes, as well as their ready domestication (discussed in Chapters 4 and 5) illustrate. There are often cases of orphaned foxes in recent times that develop a close relationship with humans. Clarence Birdseye, writing in 1955, described adopting an orphan wild Peruvian fox when living near Lima, for example, which he described as being 'as tame as any dog or cat' (Birdseye 1956). The fox, named Susie, lived with Clarence and his wife for over 18 months and was affectionate with them, calling for them when needing assistance, though always remaining nervous of strangers. Other burial evidence suggests an even wider range of animals in close relationship with people. Most famously, cats develop close relationships without being 'domesticated'. At the pre-pottery Neolithic site of Shillourokambus in Cyprus, an eight-month-old cat was buried with its presumed human owner around 9,500 years ago (Vigne et al. 2004).

Artefacts can also provide important clues to human–wolf relationships. The depiction of dogs or wolves, or the use of their bones, in personal ornaments may also indicate a close relationship to humans. Wolf or dog teeth are commonly suspended as jewellery in the Upper Palaeolithic, far more frequently than those of food animals such as reindeer, or even of other carnivores (Germonpré, Lázničková-Galetová, and Sablin 2012). Wolves often carry particular important meanings to people in North American mythology (Pierotti and Fogg 2017), and the teeth of dogs themselves might potentially have been worn in reflection of their significance, much like human teeth were also suspended as jewellery during the same period.

Across the prehistoric world, dogs are also sometimes depicted within art. At the pre-Neolithic site of Shuwaymis in Saudi Arabia, for example, a rock art frieze depicts people hunting horses with several dogs, some of which are on leads (Guagnin, Perri, and Petraglia 2018). However, in Upper Palaeolithic Europe, in contrast, dogs are conspicuous by their near complete absence. Like humans, dogs are rarely, if ever, depicted and, if they are, it is rather schematically, in contrast to the careful and evocative images made of animals such as horse and bison (Montañés 2018). Within the hundreds of images of other animals in the corpus of European Upper Palaeolithic art, only a few depictions of wolves exist. These include a cave art depiction of a wolf with a reindeer, dated to 11,000bp, at Altxerri in northern Spain (Sieveking 1979) and one at Font de Gaume in south-west France, dated to 17,000 years ago, as well as occasional depictions on plaquettes. This unwillingness to depict wolves or dogs, seen also in Australian Aboriginal art (Gunn, Whear, and Douglas 2010), may reflect an ideological discomfort with the imposition of otherness that depiction imposes (Bird-David 2006).

The timing and location of some of the earliest evidence of a close relationship between humans and dogs may also be a telling indicator of their role. As we have seen in Chapter 6, survival in Ice Age Europe and Siberia placed not only economic but also emotional pressures on human populations, conditions that also fostered a closer relationship to wolves. Whilst these relationships with wolves may have brought functional advantages such as load-carrying or hunting in cold northern climates, these are only likely to have developed well after early domestication. Furthermore, it is in those contexts in which we see early evidence of potential inequalities. Early Upper Palaeolithic (Gravettian and Epigravettian) sites in Central and Eastern Europe, for example, demonstrate differential burial types, specialisation in production and/or remains of monumental architecture, which may indicate some level of ranking, even if seasonal or occasional (Wengrow and Graeber 2015). It is possible that dogs were some type of prestige possession (Germonpré et al. 2020), although elevated stresses imposed by ranked hierarchies (discussed in Chapter 5), on top of existing emotional vulnerabilities, may perhaps better explain their incorporation into human communities.

Archaeologists have tended to focus on the functional elements of the transformation of wolves into domestic dogs and on the precise timing of domestication. Much of the archaeological evidence tells a rather different and perhaps more important story, however, of the emerging and complex emotional bond between humans and increasingly tame wolves as each adapted to each other (Losey, Nomokonova, and Fleming 2018).

Similar evolutionary pathways in dogs and humans

It perhaps is not difficult to see, on reflection, that human emotional vulnerabilities and need for compensatory attachments (discussed in Chapters 4 and 5) may be an important part of the explanation for why people drew animals such as wolves more closely into their lives. As we have seen, compensatory attachment figures such as dogs can fill a gap in people's lives. The emotional support and companionship they provide can, in bolstering a sense of emotional security, boost confidence, an ability to be social, abilities to explore, and resilience to depression, as well as affecting immune systems and health in many ways. Even when there is no emotional 'gap' in people's lives, dogs can give us a sense of belonging, friendship and, even, community. They can make us better people.

The roots of our close relationships lie far back beyond the transition we know as domestication. Important similarities exist between wolves/dogs and humans, despite the evolutionary distance, which may explain what drew humans and wolves to each other. A closer consideration reveals that the stage was set for a particularly close relationship well before the start of the Upper Palaeolithic. As we have seen in Chapter 1, between around 3 million and 1 million years ago, early humans moved into a similar niche to that already occupied by social carnivores. This transition was made possible through emotional changes, not simply changes in analytical thinking, bringing human emotional motivations more into line with those of highly collaborative social carnivores. From here came the roots of our social similarities with wolves. Our shared heritage as collaborative hunters gives us a remarkable loyalty to group members, inhibitory control over emotions, the drives to share food and care for infants and the vulnerable, a sense of justice, creative play (even as adults), social understanding, and strong motivations to collaborate toward shared goals. Wolves, like humans, are highly sensitive to the emotions of individuals around them, and care deeply about the wellbeing of everyone in their living group (Table 7.1).

As a result of shared heritage as highly social and collaborative hunters, people and wolves (as well as dogs) share:

- motivations to take risk on behalf of others and loyalty to other members of the group
- motivations to share (wolves share food fairly, though this capacity is lost in dogs) (Marshall-Pescini et al. 2017)
- inhibitory control (Marshall-Pescini, Virányi, and Range 2015)
- motivations to care for vulnerable young, even if not direct offspring (seen most clearly in collaborative parenting in wolves; however, dogs can be caring and protective of other young including human young)
- motivations to collaborate in a shared goal (Range and Virányi 2014)
- sense of fairness and justice (Essler, Marshall-Pescini, and Range 2017; Palagi et al. 2016; Pierce and Bekoff 2012)
- social imaginative play, even as adults (Bekoff 2001)
- social intelligence, including at least some rudimentary understanding of others' perspectives (Heberlein et al. 2016)
- sensitivity to facial expressions as indicators of emotion (Hobkirk 2019)

Table 7.1: Ancient shared emotional capacities and drives between humansand wolves (as well as dogs).

Other transformations in emotional motivations and the nature of social connections occurred later, and at somewhat different periods for modern humans and wolves. For humans, it was changes in tolerance, and human emotional dispositions more broadly, beginning in Africa after 300,000 years ago and described in Chapter 5, which paved the way for new relationships. At this stage, people seem to have become more confident in new situations and less stressed by unfamiliarity, whilst at the same time being more socially and emotionally sensitive. For dogs, it was only once humans reached Europe and Asia, where they interacted with wolves, that we see the same types of changes taking place as they interacted more closely with humans. A cascade of changes resulting from alterations in key genes provoked changes in proto-dogs to also make them more friendly to people, more open to new experiences, more sensitive to their social environment and, in turn, more vulnerable to a lack of social connection and support; see Table 7.2.

Whilst, of course, there are profound differences, important social and emotional changes took place within both modern humans and proto-dogs. The As a result of a shared transition to increased tolerance/friendliness, humans and dogs both show:

- tendencies to seek out novelty (Gácsi et al. 2005; Miklosi 2014)
- abilities to follow subtle gestural and emotional clues (Hare and Tomasello 2005)
- hypersociability, e.g. infants motivated to explore new relationships with strangers (Shuldiner et al. 2017; Feuerbacher and Wynne 2017), and there are similar genetic underpinnings to human and dog hypersociability (vonHoldt et al. 2017)
- a period of socialisation in infancy, which guides orientations and expectations towards others in adulthood (Miklosi 2014)
- sensitivity/vulnerability to a lack of social support and emotional connection (Miklosi 2014)
- a tendency to look for help from others to solve problems (Miklósi et al. 2003; Gácsi et al. 2005)
- abilities to have a dual identity relating in one way to one species and in different ways to another (Bradshaw 2017), including abilities to relate to humans/dogs as alternative attachment figures (Kis et al. 2014; Nagasawa et al. 2015; Thielke and Udell 2017)
- tendencies to seek compensatory attachments in objects (dogs can also have attachment objects) (unpublished survey, University of Bristol Veterinary school)
- attention to eye gaze, and abilities to form attachments and oxytocinrelated bonds with other species (Kis et al. 2014; Kis et al. 2017; Nagasawa et al. 2015; Topál et al. 2005). Alongside these changes we also see changes in facial musculature allowing expressions of vulnerability (Raghanti 2019)

Table 7.2: Recent shared emotional capacities and drives between humans and dogs.

same capacities for relatively rapid evolutionary changes in the hypothalamic-pituitary-adrenal (HPA) axis existed in both species (Jung and Pörtl 2018). Within the broad characteristics already associated with domestication/self-domestication (including decreased aggression, increased gregariousness, modified adrenal gland function, changes in neurotransmitter levels, a prolonged juvenile period), dogs and humans share specific genetic changes (discussed Chapter 7), such as changes associated with hypersociability (vonHoldt et al. 2017). Moreover, dogs and humans appear to share two further evolutionary adaptations that facilitate their relationships with each other. Firstly, changes in particular parts of the brain affecting desires to please/conformity, focus on others versus self, and increased social sensitivity (the ventral striatum) seem to affect both species (Raghanti 2019). Secondly, changes in the eye muscles and expressivity around the eye (affecting abilities to show vulnerability or make 'puppy dog eyes') may also have affected both species (Godinho, Spikins, and O'Higgins 2018; Kaminski et al. 2019; Raghanti 2019).

Whilst so different in so many ways, some aspects of both human and dog emotional motivations and sensitivities have *converged* in evolutionary terms (Figure 7.10). Both at several million years ago, and more recently, both species have been those that took evolutionary pathways towards

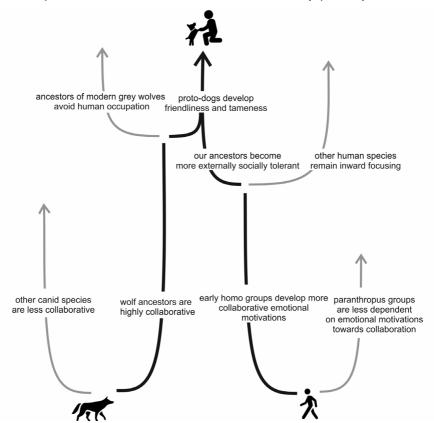


Figure 7.10: Illustration showing evolutionary convergence of elements of human and wolf-dog social emotional dispositions. Penny Spikins, CC BY-NC 4.0.

firstly increasing collaboration and secondly increased tolerance and approachability. Other species took different routes. Some hominin ancestors followed less-collaborative paths that were not dependent on collaborative hunting, whilst some canids became solitary hunters. Likewise, some archaic humans did not turn towards the external focus and emotional sensitivity of our own species but, rather, to an inward focus (discussed in Part 3), and some wolf ancestors became more avoidant of humans rather than tolerant of them. Our particular paths brought us together (discussed further in Chapter 8), whilst others led further apart.

Of course, it is not only dogs that have played an emotional role within human lives for a large part of our evolutionary past. Many people develop strong attachment and derive emotional support from many other animals, not only pets but also wild animals, which share our lives. Perhaps as far back as over a million years ago, animals came to mean something more to people than simply being a source of food. The creation of elephant bone handaxes, for example, suggests that some kind of meaning, or even symbolism, was attached to the use of elephant bones (Lev and Barkai 2015; Zutovski and Barkai 2015). The appearance and extinction of animals mattered to past humans in emotional terms (Halfon and Barkai 2020). By the time of archaic humans such as Neanderthals, some animals seem to hold important meanings. Neanderthals attached significance to certain birds, for example, probably using their feathers for adornment (Finlayson et al. 2012; Morin and Laroulandie 2012). People have interacted with many animals in different ways through our evolutionary past, and not simply as a source of food (Shipman 2010).

Dogs, however, share not only social similarities but also many of our emotional vulnerabilities. Like humans, they are highly sensitive to others' distress, affected themselves emotionally and driven to respond. They form strong attachments and, like humans, thrive in the context of loving and caring relationships, but are susceptible to a lack of closeness, affection and touch. They are susceptible to loneliness and sensitive to cruelty. Through our mutual demonstration and response to vulnerabilities, we develop relationships based on trust.

Why wolves, and later dogs, came to play such a key role in our lives makes sense within this larger evolutionary understanding of our shared emotional vulnerabilities.

How did wolves become close to humans?

When we discuss early wolves as 'hunting aids', almost like a new type of tool, we likely miss their significance in people's lives and, in turn, some of the key factors bringing wolves and people closer together.

The relationship between indigenous Australian groups and their dingoes may give us far more insights into the nature of early 'domestication' than when we look at modern, highly trainable dog breeds. Instead of economic benefits to either, there is evidence here of a genuine drawing together in emotional terms. Dingoes occupy a space that is neither 'tame' nor 'wild', frequently living outside of human settlements and not necessarily being fed by humans, perhaps not too different from the relationships early protodogs might have had with Upper Palaeolithic humans. Yet, at the same time, there is a remarkable intimacy to their relationships to people. Children play with puppies, and adult dingoes can form close relationships with certain people. It is certainly not too fanciful to imagine that the route to domestication lay with particularly sensitive people, perhaps isolated or hurt by trauma, who found friendship, companionship and emotional stability in similarly sensitive and emotionally vulnerable wolves.

What initially drew wolves closer to humans? Whilst there have been general assumptions that domestication began when more tolerant wolves learnt to scavenge from human settlements (Coppinger and Coppinger 2001), the observation that highly mobile foragers rarely produce anything like a waste dump calls this into question (Jung and Pörtl 2018). Instead, it seems most likely that the tamest of the wolves may have begged or scrounged for food, or lived independently, interacting with humans out of curiosity and companionship. Packs of Arctic wolves are tolerant of human proximity and interaction, for example (Smith and Litchfield 2009). As with dingoes, orphan wolf pups may have been the playthings of children, with some adult dogs then remaining attached to human groups. Wild wolves can form close relationships with people (see Figure 7.11), and can collaborate in shared goals. However, this relationship takes considerable time and effort, and shows little of the ease with which modern dogs integrate into human life. Wolves or early proto-dogs living within human groups probably became rather difficult to deal with, or even dangerous, as they got older. Most adult wolves may have entirely drifted away, or lived on



Figure 7.11: Wolves can be socialised to be friendly towards people. Photograph shows a socialised wolf enjoying affectionate contact. Vilmos Vincze from Hungary, CC BY 2.0, via Wikimedia Commons: https://commons.wiki media.org/wiki/File:He_can_stand_stroking,_too..._(27205424372).jpg.

the outskirts of human groups, scrounging any food that became available, drifting back into lives as entirely wild wolves with only a few remaining in close relationships with humans.

With time, the changing socioecology of those wolves that became more integrated into human communities, or even simply scrounged for food, would have influenced the evolutionary selection pressures that they experienced (Marshall-Pescini et al. 2017). Being able to tolerate closeness to humans would have been an advantage, as would a certain openness to new experiences and new relationships, setting in train a sequence of genetic changes towards increasing friendliness. These increasingly friendly wolves would have been better able to develop a new kind of relationship with humans. Humans, in turn, may have begun to protect and care for adult wolves and their puppies within human settlements, with their descendants eventually becoming lineages that were more isolated from their wild counterparts. The increased sensitivity to social support and emotional vulnerability of proto-dogs, which comes with increasing friendliness, will have matched similar vulnerabilities in humans. Proto-dogs could not only have been able to provide an additional source of affection and stimulation to infants, and a pleasing sense of reward for nurturance to adults, but also to plug an emotional gap left through an attachment system highly sensitive to any deficiencies in social surroundings (Kurdek 2008). It is not difficult to see how such proto-dogs could become an emotional safety net after the emergence of modern humans, who, as we have seen in Chapter 5, were now increasingly moving between new groups, encountering new people and living lives that sometimes failed to provide the supportive social relationships they craved. Moreover, as wolves themselves also changed, it may no longer have been viable emotionally to be a lone wolf, with human companionship preferable to loneliness for wolves isolated from a pack, much as wolf companionship well have been preferable to loneliness for humans feeling isolated or lonely themselves. In both species, their recent hypersociality may have enabled a new kind of relationship, but may also have driven each towards the other.

Increasingly friendly wolves will have been less dangerous companions, better able to understand humans, less stressed by human environment, and more likely to stay for longer within a human group (Morey and Jeger 2015). They may have begun not only to act differently but to look morphologically distinct, even while still showing some levels of interbreeding with their wilder relatives. Certainly, the genetic record suggests many thousands of years of interaction and hybridisation between tame and wild animals. Sustained domestication, demanding that humans protected wolves from being driven away or killed for food in times of famine, probably depended on genuine emotional attachments (Bradshaw 2011). At times and places where isolation and loneliness (such as from ecological conditions limiting contacts between human groups), or social stress (such as from more competitive and hierarchical social dynamics), became more pronounced, even closer attachments may have developed.

With time, proto-dogs will have become ever more emotionally attuned to humans, to the point at which they could seem almost disturbingly humanlike. For dogs, this would have meant both the potential for strong personal bonds with people, but also the possibility of becoming scapegoats for human relationships, and subject to aggression for the areas in which they failed to fulfil human expectations. Their capacity to share goals, and contentment with performing roles that were useful, such as hunting, defence and carrying loads, also allowed them to become a form of technology as well as a friend.

Rather than being a new technology first, and friends second, the story of wolf domestication may have been one in which nurturance and friendship came first, and in which emotional vulnerabilities of both species played a key role.

The journey shared between humans and wolves prompts not only further questions about that relationship but also leads to reflections about ourselves as supposedly independent from the natural world and the animals around us. When we consider the closeness of our relationship to dogs, and their wolf ancestors, we cannot help but reflect on the oddity of our humanfocused narrative of human origins. Our social story is almost always taught as one in which human social relationships are the only ones of significance. However, it is clear that, throughout our evolutionary past, our hearts and minds have been intertwined with those of other animals, of which dogs are only one example. Children will have played with the young of other species, and adults will have developed relationships with wild animals that crossed their paths, or even ones that took residence in their settlements. The relationships we developed with wolves, and the dogs that they became, are just one example of this intimacy.

Our shared journeys also prompt us to reflect on the other pathways, and evolutionary journeys towards other species which were often equally viable, albeit less intimately connected. We explore one of these alternative pathways taken by humans in Part 3.

Conclusions

Though we tend to see human origins in a rather individualistic and independent way (as discussed in the introduction to this volume), it is clear that our evolutionary past has been one of a close connection to animals living around us. This relationship with the natural world is far more intimate than we tend to acknowledge. Ecology, and relationships to other animals, played an important role in the evolution of human compassion, as we have discussed in Part 1. However, human closeness and interdependence with other animals developed even further after 300,000 years ago, as discussed here. Where our relationship with wolves is concerned, even the line between 'human' and 'animal' itself becomes blurred. Members of this entirely different, and only very distantly related, species become our companions and friends, and even members of our communities. Of all the animals with which we share our lives, it is the descendants of wolves that seem to have by far the greatest capacities to affect us emotionally.

The so-called 'domestication' of wolves was more likely to have been a process in which both humans and ancestral wolves moved physically and emotionally closer to each other, rather than a one-sided imposition by humans for some economic gain. We often think of the creation of the 'domestic' dog as some kind of human achievement in which dogs have been co-opted to suit our needs, a little like cleverly adopting a new type of technology. However, insights from our understanding of the emotional brain, and the new emotional vulnerabilities that developed during the period 300,000 to 30,000 years ago, suggest, in contrast, that our shared emotional motivations may have had a much more important role to play than we might imagine, and that our emotional vulnerabilities, rather than our intellect, may have driven us together.

Key points

- Our evolutionary history is typically represented as one in which humans were independent from other animals, or even dominated nature. In reality, our evolutionary past has been about interdependence with the natural world. Moreover, other animals have played not just an economic role but important social and emotional roles in our lives.
- Of all the animals with which we interact or share our lives, it is dogs with which we show the strongest emotional bonds. Dogs can fill a gap in many of our emotional lives, particularly in modern industrialised contexts, providing important emotional support and companionship, as well as complementing existing human social relationships.

- We have traditionally assumed that the domestication of wolves occurred due to their functional usefulness as an aid in hunting, in defence or in carrying loads, and through elevated human ingenuity. However, these practical functions are largely dependent on specialised breeds or training, and are likely to have developed long after a close relationship between people and wolves emerged.
- Wolves and humans share a common background of evolutionary pressures on their emotions, despite the phylogenetic distance which separates us. The explanation for an increasing closeness between humans and wolves, and the so-called 'domestication' of the wolf, may lie in shared emotional needs and vulnerabilities between the two species.

References

- Albuquerque, Natalia, Kun Guo, Anna Wilkinson, Carine Savalli, Emma Otta, and Daniel Mills. 2016. 'Dogs Recognize Dog and Human Emotions'. *Biology Letters* 12 (1): 20150883.
- Allen, K. M., J. Blascovich, J. Tomaka, and R. M. Kelsey. 1991. 'Presence of Human Friends and Pet Dogs as Moderators of Autonomic Responses to Stress in Women'. *Journal of Personality and Social Psychology* 61 (4): 582–89.
- Balme, Jane, and Susan O'Connor. 2016/6. 'Dingoes and Aboriginal Social Organization in Holocene Australia.' *Journal of Archaeological Science: Reports* 7: 775–81.
- Beetz, Andrea, Kerstin Uvnäs-Moberg, Henri Julius, and Kurt Kotrschal. 2012. 'Psychosocial and Psychophysiological Effects of Human-Animal Interactions: The Possible Role of Oxytocin.' Frontiers in Psychology 3 (July): 234.
- Bekoff, M. 2001. 'Social Play Behaviour. Cooperation, Fairness, Trust, and the Evolution of Morality'. *Journal of Consciousness Studies* 8 (2): 81–90.
- Berndt, Ronald Murray, and Catherine Helen Berndt. 1988. *The World of the First Australians: Aboriginal Traditional Life: Past and Present*. Aboriginal Studies Press.
- Bird-David, Nurit. 2006. 'Animistic Epistemology: Why Do Some Hunter-Gatherers Not Depict Animals?' *Ethnos* 71 (1): 33–50.
- Birdseye, Clarence. 1956. 'Observations on a Domesticated Peruvian Desert Fox, Dusicyon.' *Journal of Mammalogy* 37 (2): 284–87.
- Boudadi-Maligne, Myriam, and Gilles Escarguel. 2014. 'A Biometric Re-Evaluation of Recent Claims for Early Upper Palaeolithic Wolf Domestication in Eurasia'. *Journal of Archaeological Science* 45 (May): 80–89.
- Bradshaw, John. 2011. In Defence of Dogs. Penguin.
- Bradshaw, John. 2017. The Animals Among Us: The New Science of Anthrozoology. Penguin.
- Broch, Harald Beyer. 2008. 'Gender and Matinen Dogs.' *Asian Anthropology* 7 (1): 57–77.
- Brooks, Helen Louise, Kelly Rushton, Karina Lovell, Penny Bee, Lauren Walker, Laura Grant, and Anne Rogers. 2018. 'The Power of Support from Companion Animals for People Living with Mental Health Problems: A Systematic Review and Narrative Synthesis of the Evidence.' *BMC Psychiatry* 18 (1): 31.

- Brougham, Tahlisa. 2018. 'Dogs and the Hands That Feed: The Utility of Dogs in Hunter-Gatherer Societies'. *Human Relations Area Files - Cultural Information for Education and Research*, 6 November 2018. Available at: https://hraf.yale.edu/dogs-and-the-hands-that-feed-the-utility-of-dogs -in-hunter-gatherer-societies. Accessed 06/06/20.
- Cagan, Alex, and Torsten Blass. 2016. 'Identification of Genomic Variants Putatively Targeted by Selection during Dog Domestication.' *BMC Evolutionary Biology* 16 (1): 10.
- Caspermeyer, Joseph. 2017. 'A Tale of Dog and Man: Tibetan Mastiff Found to Gain High-Altitude Adaptation after Domestication by Interbreeding with the Tibet Gray Wolf.' *Molecular Biology and Evolution* 34 (3): 775–76.
- Cipriani, Lidio. 1966. The Andaman Islanders. Weidenfeld and Nicolson.
- Clutton-Brock, Juliet. 1995. 'Origins of the Dog: Domestication and Early History.' In: James Serpell (ed.) *The Domestic Dog: Its Evolution, Behaviour and Interactions with People*: 7–20. Cambridge: Cambridge University Press.
- Coppinger, Raymond, and Lorna Coppinger. 2001. Dogs: A Startling New Understanding of Canine Origin, Behavior & Evolution. Simon and Schuster.
- Crowther, Mathew S., Melanie Fillios, N. Colman, and Mike Letnic. 2014. 'An Updated Description of the Australian Dingo (Canis Dingo Meyer, 1793).' *Journal of Zoology* 293 (3): 192–203.
- Druzhkova, Anna S., Olaf Thalmann, Vladimir A. Trifonov, Jennifer A. Leonard, Nadezhda V. Vorobieva, Nikolai D. Ovodov, Alexander S. Graphodatsky, and Robert K. Wayne. 2013. 'Ancient DNA Analysis Affirms the Canid from Altai as a Primitive Dog.' *PLoS One* 8 (3): e57754.
- Essler, Jennifer L., Sarah Marshall-Pescini, and Friederike Range. 2017. 'Domestication Does Not Explain the Presence of Inequity Aversion in Dogs.' *Current Biology: CB* 27 (12): 1861–65.e3.
- Feuerbacher, Erica N., and Clive D. L. Wynne. 2017. 'Dogs Don't Always Prefer Their Owners and Can Quickly Form Strong Preferences for Certain Strangers over Others.' *Journal of the Experimental Analysis of Behavior* 108 (3): 305–17.
- Finlayson, Clive, Kimberly Brown, Ruth Blasco, Jordi Rosell, Juan José Negro, Gary R. Bortolotti, Geraldine Finlayson, et al. 2012. 'Birds of a Feather: Neanderthal Exploitation of Raptors and Corvids.' *PLoS One* 7 (9): e45927.
- Freedman, Adam H., and Robert K. Wayne. 2017. 'Deciphering the Origin of Dogs: From Fossils to Genomes.' Annual Review of Animal Biosciences 5 (February): 281–307.

- Gácsi, Márta, Borbála Győri, Ádám Miklósi, Zsófia Virányi, Enikő Kubinyi, József Topál, and Vilmos Csányi. 2005. 'Species-Specific Differences and Similarities in the Behavior of Hand-Raised Dog and Wolf Pups in Social Situations with Humans.' *Developmental Psychobiology* 47 (2): 111–22.
- Germonpré, Mietje, Sergey Fedorov, Petr Danilov, Patrik Galeta, Elodie-Laure Jimenez, Mikhail Sablin, and Robert J. Losey. 2017. 'Palaeolithic and Prehistoric Dogs and Pleistocene Wolves from Yakutia: Identification of Isolated Skulls.' *Journal of Archaeological Science* 78: 1–19.
- Germonpré, Mietje, Martina Lázničková-Galetová, Elodie-Laure Jimenez, Robert Losey, Mikhail Sablin, Hervé Bocherens, and Martine Van Den Broeck. 2017. 'Consumption of Canid Meat at the Gravettian Předmostí Site, the Czech Republic.' *Fossil Imprint* 73 (3–4): 360–82.
- Germonpré, Mietje, Martina Lázničková-Galetová, and Mikhail V. Sablin. 2012. 'Palaeolithic Dog Skulls at the Gravettian Předmostí Site, the Czech Republic.' *Journal of Archaeological Science* 39 (1): 184–202.
- Germonpré, Mietje, Martina Lázničková-Galetová, Mikhail V. Sablin, and Hervé Bocherens. 2020. 'Could Incipient Dogs Have Enhanced Differential Access to Resources among Upper Palaeolithic Hunter-Gatherers in Europe?' In: Luc Moreau (ed.) *Social Inequality before Farming*. McDonald Institute for Archaeological Research. DOI: https://doi.org/10.17863 /CAM.60631.
- Germonpré, Mietje, Mikhail V. Sablin, Martina Lázničková-Galetová, Viviane Després, Rhiannon E. Stevens, Mathias Stiller, and Michael Hofreiter.
 2015. 'Palaeolithic Dogs and Pleistocene Wolves Revisited: A Reply to Morey (2014).' Journal of Archaeological Science 54: 210–16.
- Godinho, Raquel, Luis Llaneza, Juan C. Blanco, Susana Lopes, Francisco Álvares, Emilio J. García, Vicente Palacios, Yolanda Cortés, Javier Talegón, and Nuno Ferrand. 2011. 'Genetic Evidence for Multiple Events of Hybridization between Wolves and Domestic Dogs in the Iberian Peninsula.' *Molecular Ecology* 20 (24): 5154–66.
- Godinho, Ricardo Miguel, Penny Spikins, and Paul O'Higgins. 2018. 'Supraorbital Morphology and Social Dynamics in Human Evolution.' *Nature Ecology & Evolution* 2 (April): 956–61.
- Gray, Peter B., and Sharon M. Young. 2011. 'Human–Pet Dynamics in Cross-Cultural Perspective.' *Anthrozoös* 24 (1): 17–30.
- Guagnin, Maria, Angela R. Perri, and Michael D. Petraglia. 2018. 'Pre-Neolithic Evidence for Dog-Assisted Hunting Strategies in Arabia.' *Journal of Anthropological Archaeology* 49: 225–36.

- Gunn, R. G., R. L. Whear, and L. C. Douglas. 2010. 'A Dingo Burial From the Arnhem Land Plateau.' *Australian Archaeology* 71 (1): 11–16.
- Halfon, Eyal, and Ran Barkai. 2020. 'The Material and Mental Effects of Animal Disappearance on Indigenous Hunter-Gatherers, Past and Present.' *Time and Mind* 13 (1): 5–33.
- Hare, Brian, and Michael Tomasello. 2005. 'Human-Like Social Skills in Dogs?' *Trends in Cognitive Sciences* 9 (9): 439–44.
- Hart, Lynette A., and Mariko Yamamoto. 2016. 'Dogs as Helping Partners and Companions for Humans.' In: James Serpell (ed.). *The Domestic Dog: Its Evolution, Behaviour and Interactions with People*: 247–70. Cambridge: Cambridge University Press.
- Heberlein, Marianne T. E., Dennis C. Turner, Friederike Range, and Zsófia Virányi. 2016. 'A Comparison between Wolves, *Canis Lupus*, and Dogs, *Canis Familiaris*, in Showing Behaviour towards Humans'. *Animal Behaviour* 122 (December): 59–66.
- Hewlett, B. S., M. E. Lamb, and B. Leyendecker. 2000. 'Internal Working Models, Trust, and Sharing among Foragers.' *Current Anthropology* 41 (2):287–97.
- Hobkirk, Elana Rosemary. 2019. 'Through the Eyes of a Wolf: Using Non-Invasive Methods to Quantify and Classify the Facial Signalling of Wolves (Canis Lupus) and Domestic Dogs (Canis Lupus Familiaris).' Master's thesis, Durham University. Available at: http://etheses.dur.ac.uk/13456.
- Janssens, Luc, Liane Giemsch, Ralf Schmitz, Martin Street, Stefan Van Dongen, and Philippe Crombé. 2018. 'A New Look at an Old Dog: Bonn-Oberkassel Reconsidered.' *Journal of Archaeological Science* 92 (April): 126–38.
- Johnston, Angie M., Courtney Turrin, Lyn Watson, Alyssa M. Arre, and Laurie R. Santos. 2017. 'Uncovering the Origins of Dog–Human Eye Contact: Dingoes Establish Eye Contact More than Wolves, but Less than Dogs.' *Animal Behaviour* 133 (November): 123–29.
- Jordan, James William. 1975. 'An Ambivalent Relationship: Dog and Human in the Folk Culture of the Rural South'. *Appalachian Journal* 2 (3): 238–48.
- Jung, Christoph, and Daniela Pörtl. 2018. 'Scavenging Hypothesis: Lack of Evidence for Dog Domestication on the Waste Dump.' *Dog Behavior* 4 (2): 41–56.
- Kaminski, Juliane, Bridget M. Waller, Rui Diogo, Adam Hartstone-Rose, and Anne M. Burrows. 2019. 'Evolution of Facial Muscle Anatomy in Dogs.'

Proceedings of the National Academy of Sciences of the United States of America 116 (29) 14677–81.

- Kis, Anna, Melinda Bence, Gabriella Lakatos, Enikő Pergel, Borbála Turcsán, Jolanda Pluijmakers, Judit Vas, et al. 2014. 'Oxytocin Receptor Gene Polymorphisms Are Associated with Human Directed Social Behavior in Dogs (Canis Familiaris).' *PLoS One* 9 (1): e83993.
- Kis, Anna, Alin Ciobica, and József Topál. 2017. 'The Effect of Oxytocin on Human-Directed Social Behaviour in Dogs (*Canis Familiaris*).' *Hormones and Behavior* 94 (August): 40–52.
- Kis, Anna, Anna Hernádi, Bernadett Miklósi, Orsolya Kanizsár, and József Topál. 2017. 'The Way Dogs (*Canis Familiaris*) Look at Human Emotional Faces Is Modulated by Oxytocin. An Eye-Tracking Study.' Frontiers in Behavioral Neuroscience 11 (October): 210.
- Koster, Jeremy M. 2008. 'Hunting with Dogs in Nicaragua: An Optimal Foraging Approach.' *Current Anthropology* 49 (5): 935–44.
- Koster, Jeremy. 2009. 'Hunting Dogs in the Lowland Neotropics'. *Journal of Anthropological Research* 65 (4): 575–610.
- Koungoulos, Loukas and Melanie Fillios. 2020. 'Hunting Dogs Down Under? On the Aboriginal Use of Tame Dingoes in Dietary Game Acquisition and Its Relevance to Australian Prehistory.' *Journal of Anthropological Archaeology* 58 (101146).
- Kurdek, Lawrence A. 2008. 'Pet Dogs as Attachment Figures.' Journal of Social and Personal Relationships 25 (2): 247–66.
- Larson, Greger, Elinor K. Karlsson, Angela Perri, Matthew T. Webster, Simon Y. W. Ho, Joris Peters, Peter W. Stahl, et al. 2012. 'Rethinking Dog Domestication by Integrating Genetics, Archeology, and Biogeography.' *Proceedings of the National Academy of Sciences of the United States of America* 109 (23): 8878–83.
- Larsson, Lars. 1990. 'Dogs in Fraction--Symbols in Action.' *Contributions to the Mesolithic in Europe* 5: 153–60.
- Lev, Ma'ayan, and Ran Barkai. 2015. 'Elephants Are People, People Are Elephants: Human–proboscideans Similarities as a Case for Cross Cultural Animal Humanization in Recent and Paleolithic Times.' *Quaternary International* 406: 239–45.
- Losey, Robert J., Vladimir I. Bazaliiskii, Sandra Garvie-Lok, Mietje Germonpré, Jennifer A. Leonard, Andrew L. Allen, M. Anne Katzenberg, and Mikhail
 V. Sablin. 2011. 'Canids as Persons: Early Neolithic Dog and Wolf Burials, Cis-Baikal, Siberia'. Journal of Anthropological Archaeology 30 (2): 174–89.

- Losey, Robert J., Sandra Garvie-Lok, Jennifer A. Leonard, M. Anne Katzenberg, Mietje Germonpré, Tatiana Nomokonova, Mikhail V. Sablin, Olga I. Goriunova, Natalia E. Berdnikova, and Nikolai A. Savel'ev. 2013. 'Burying Dogs in Ancient Cis-Baikal, Siberia: Temporal Trends and Relationships with Human Diet and Subsistence Practices.' *PLoS One* 8 (5): e63740.
- Losey, Robert J., Erin Jessup, Tatiana Nomokonova, and Mikhail Sablin. 2014. 'Craniomandibular Trauma and Tooth Loss in Northern Dogs and Wolves: Implications for the Archaeological Study of Dog Husbandry and Domestication.' *PLoS One* 9 (6): e99746.
- Losey, Robert J., Tatiana Nomokonova, and Lacey Fleming. 2018. 'Domestication and the Embodied Human--Dog Relationship: Archaeological Perspectives from Siberia.' In: Robert J. Losey, Robert P. Wishart, and J. P. Laurens Loovers (eds.) *Dogs in the North: Stories of Cooperation and Co-Domestication*: 20–39. Routledge.
- Lupo, Karen D. 2011. 'A Dog Is for Hunting.' In: U. Albarella and A. Trentacoste (eds.) *Ethnozooarchaeology: The Present and Past of Human-Animal Relationships*: 4–12. Oxford: Oxbow Books.
- Lupo, Karen D. 2017. 'When and Where Do Dogs Improve Hunting Productivity? The Empirical Record and Some Implications for Early Upper Paleolithic Prey Acquisition.' *Journal of Anthropological Archaeology* 47 (Supplement C): 139–51.
- MacLean, Evan L., and Brian Hare. 2015. 'Evolution. Dogs Hijack the Human Bonding Pathway.' *Science* 348 (6232): 280–81.
- MacLean, Evan L., Esther Herrmann, Sunil Suchindran, and Brian Hare. 2017. 'Individual Differences in Cooperative Communicative Skills Are More Similar between Dogs and Humans than Chimpanzees.' *Animal Behaviour* 126 (Supplement C): 41–51.
- Maher, Lisa A., Jay T. Stock, Sarah Finney, James J. N. Heywood, Preston T. Miracle, and Edward B. Banning. 2011. 'A Unique Human-Fox Burial from a Pre-Natufian Cemetery in the Levant (Jordan).' *PLoS One* 6 (1): e15815.
- Marshall-Pescini, Sarah, Simona Cafazzo, Zsófia Virányi, and Friederike Range. 2017. 'Integrating Social Ecology in Explanations of Wolf–dog Behavioral Differences.' *Current Opinion in Behavioral Sciences* 16: 80–86.
- Marshall-Pescini, Sarah, Zsófia Virányi, and Friederike Range. 2015. 'The Effect of Domestication on Inhibitory Control: Wolves and Dogs Compared.' *PLoS One* 10 (2): e0118469.
- Meehan, Betty, Rhys Jones, and Annie Vincent. 1999. 'Gulu-Kula: Dogs in Anbarra Society, Arnhem Land'. *Aboriginal History* 23: 83–106.

- Meehan, Michael, Bronwyn Massavelli, and Nancy Pachana. 2017. 'Using Attachment Theory and Social Support Theory to Examine and Measure Pets as Sources of Social Support and Attachment Figures.' *Anthrozoös* 30 (2): 273–89.
- Menor-Campos, David José, Roxanne Hawkins, and Joanne Williams. 2018. 'Belief in Animal Mind among Spanish Primary School Children.' *Anthrozoös* 31 (5): 599–614.
- Miklosi, Adam. 2014. *Dog Behaviour, Evolution, and Cognition*. Oxford: Oxford University Press.
- Miklósi, Adám, Enikő Kubinyi, József Topál, Márta Gácsi, Zsófia Virányi, and Vilmos Csányi. 2003. 'A Simple Reason for a Big Difference: Wolves Do Not Look Back at Humans, but Dogs Do.' *Current Biology: CB* 13 (9): 763–66.
- Morey, Darcy F. 2006. 'Burying Key Evidence: The Social Bond between Dogs and People.' *Journal of Archaeological Science* 33 (2): 158–75.
- Morey, Darcy. 2010. *Dogs: Domestication and the Development of a Social Bond*. Cambridge: Cambridge University Press.
- Morey, Darcy F. 2014. 'In Search of Paleolithic Dogs: A Quest with Mixed Results'. *Journal of Archaeological Science* 52 (December): 300–307.
- Morey, Darcy F., and Rujana Jeger. 2015. 'Paleolithic Dogs: Why Sustained Domestication Then?' *Journal of Archaeological Science: Reports* 3 (September): 420–28.
- Morin, Eugène, and Véronique Laroulandie. 2012. 'Presumed Symbolic Use of Diurnal Raptors by Neanderthals.' *PLoS One* 7 (3): e32856.
- Montañés, Alberto Lombo. 2018. 'Los Cánidos En Las Manifestaciones Gráficas Paleolíticas.' *Munibe. Ciencias Naturales* 69: 43–61.
- Nagasawa, Miho, Shouhei Mitsui, Shiori En, Nobuyo Ohtani, Mitsuaki Ohta, Yasuo Sakuma, Tatsushi Onaka, Kazutaka Mogi, and Takefumi Kikusui. 2015. 'Social Evolution. Oxytocin-Gaze Positive Loop and the Coevolution of Human-Dog Bonds.' Science 348 (6232): 333–36.
- Ovodov, Nikolai D., Susan J. Crockford, Yaroslav V. Kuzmin, Thomas F. G. Higham, Gregory W. L. Hodgins, and Johannes van der Plicht. 2011. 'A 33,000-Year-Old Incipient Dog from the Altai Mountains of Siberia: Evidence of the Earliest Domestication Disrupted by the Last Glacial Maximum.' *PLoS One* 6 (7): e22821.
- Palagi, Elisabetta, Giada Cordoni, Elisa Demuru, and Marc Bekoff. 2016. 'Fair Play and Its Connection with Social Tolerance, Reciprocity and the Ethology of Peace.' *Behaviour* 153 (9–11): 1195–1216.

- Perri, Angela R., Tatiana R. Feuerborn, Laurent A. F. Frantz, Greger Larson, Ripan S. Malhi, David J. Meltzer, and Kelsey E. Witt. 2021. 'Dog Domestication and the Dual Dispersal of People and Dogs into the Americas.' *Proceedings of the National Academy of Sciences of the United States of America* 118 (6). DOI: https://doi.org/10.1073/pnas.2010083118.
- Perri, Angela, Chris Widga, Dennis Lawler, Terrance Martin, Thomas Loebel, Kenneth Farnsworth, Luci Kohn, and Brent Buenger. 2019. 'New Evidence of the Earliest Domestic Dogs in the Americas.' *American Antiquity* 84 (1): 68–87.
- Pierce, Jessica, and Marc Bekoff. 2012. 'Wild Justice Redux: What We Know About Social Justice in Animals and Why It Matters.' *Social Justice Research* 25 (2): 122–39.
- Pierotti, Raymond, and Brandy R. Fogg. 2017. *The First Domestication: How Wolves and Humans Coevolved*. Yale University Press.
- Pionnier-Capitan, Maud, Céline Bemilli, Pierre Bodu, Guy Célérier, Jean-Georges Ferrié, Philippe Fosse, Michel Garcià, and Jean-Denis Vigne. 2011. 'New Evidence for Upper Palaeolithic Small Domestic Dogs in South-Western Europe.' *Journal of Archaeological Science* 38 (9): 2123–40.
- Prates, Luciano. 2014. 'Crossing the Boundary between Humans and Animals: The Extinct Fox *Dusicyon avus* from a Hunter-Gatherer Mortuary Context in Patagonia (Argentina).' *Antiquity* 88 (342): 1201–12.
- Raghanti, Mary Ann. 2019. 'Domesticated Species: It Takes One to Know One'. Proceedings of the National Academy of Sciences of the United States of America 116 (29): 14401–403.
- Range, Friederike, and Zsófia Virányi. 2014. 'Tracking the Evolutionary Origins of Dog-Human Cooperation: The "Canine Cooperation Hypothesis". *Frontiers in Psychology* 5: 1582.
- Ratschen, Elena, Emily Shoesmith, Lion Shahab, Karine Silva, Dimitra Kale, Paul Toner, Catherine Reeve, and Daniel S. Mills. 2020. 'Human-Animal Relationships and Interactions during the Covid-19 Lockdown Phase in the UK: Investigating Links with Mental Health and Loneliness.' *PLoS One* 15 (9): e0239397.
- Serpell, James A. 1987. 'Pet-Keeping in Non-Western Societies: Some Popular Misconceptions.' *Anthrozoös* 1 (3): 166–74.
- Serpell, James (ed.). 2016a. *The Domestic Dog: Its Evolution, Behaviour and Interactions with People*. Cambridge: Cambridge University Press.
- Serpell, James 2016b. 'From Paragon to Pariah: Cross-Cultural Perspectives on Attitudes to Dogs.' In: James Serpell (ed.) *The Domestic Dog: Its*

Evolution, Behaviour and Interactions with People: 300–316. Cambridge: Cambridge University Press.

Shipman, Pat. 2010. 'The Animal Connection and Human Evolution.' *Current Anthropology* 51 (4): 519–38.

Shipman, Pat. 2015a. The Invaders. Harvard University Press.

- Shipman, Pat. 2015b. 'How Do You Kill 86 Mammoths? Taphonomic Investigations of Mammoth Megasites.' Quaternary International: The Journal of the International Union for Quaternary Research 359–360 (March): 38–46.
- Shoesmith, Emily, Lion Shahab, Dimitra Kale, Daniel S. Mills, Catherine Reeve, Paul Toner, Luciana Santos de Assis, and Elena Ratschen. 2021. 'The Influence of Human-Animal Interactions on Mental and Physical Health during the First COVID-19 Lockdown Phase in the U.K.: A Qualitative Exploration.' International Journal of Environmental Research and Public Health 18 (3). DOI: https://doi.org/10.3390/ijerph18030976.
- Shuldiner, Emily, Ilana Janowitz Koch, Rebecca Y. Kartzinel, Andrew Hogan, Lauren Brubaker, Shelby Wanser, Daniel Stahler, et al. 2017. 'Structural Variants in Genes Associated with Human Williams-Beuren Syndrome Underlie Stereotypical Hypersociability in Domestic Dogs.' *Science Advances* 3 (7): e1700398.
- Sieveking, Ann. 1979. The Cave Artists. Thames and Hudson.
- Simoons, Frederick J., and James A. Baldwin. 1982. 'Breast-Feeding of Animals by Women: Its Socio-Cultural Context and Geographic Occurrence.' *Anthropos* 77 (3/4): 421–48.
- Singer, Merrill. 1978. 'Pygmies and Their Dogs: A Note on Culturally Constituted Defense Mechanisms.' *Ethos* 6 (4): 270–77.
- Skoglund, Pontus, Erik Ersmark, Eleftheria Palkopoulou, and Love Dalén. 2015. 'Ancient Wolf Genome Reveals an Early Divergence of Domestic Dog Ancestors and Admixture into High-Latitude Breeds.' Current Biology: CB 25 (11): 1515–19.
- Smith, Bradley, and Carla Litchfield. 2009. 'A Review of the Relationship between Indigenous Australians, Dingoes (*Canis dingo*) and Domestic Dogs (*Canis familiaris*).' *Anthrozoös* 22 (2): 111–28. DOI: https://dx.doi .org/10.2752/175303709X434149.
- Sundman, Ann-Sofie, Enya Van Poucke, Ann-Charlotte Svensson Holm, Åshild Faresjö, Elvar Theodorsson, Per Jensen, and Lina S. V. Roth. 2019.

'Long-Term Stress Levels Are Synchronized in Dogs and Their Owners.' *Scientific Reports* 9 (1): 7391.

- Thielke, Lauren E., and Monique A. R. Udell. 2017. 'The Role of Oxytocin in Relationships between Dogs and Humans and Potential Applications for the Treatment of Separation Anxiety in Dogs.' *Biological Reviews of the Cambridge Philosophical Society* 92 (1): 378–88.
- Topál, József, Márta Gácsi, Ádám Miklósi, Zsófia Virányi, Enikő Kubinyi, and Vilmos Csányi. 2005. 'Attachment to Humans: A Comparative Study on Hand-Reared Wolves and Differently Socialized Dog Puppies.' Animal Behaviour 70 (6): 1367–75.
- Turcsán, Borbála, Flóra Szánthó, Ádám Miklósi, and Enikő Kubinyi. 2015. 'Fetching What the Owner Prefers? Dogs Recognize Disgust and Happiness in Human Behaviour.' *Animal Cognition* 18 (1): 83–94.
- Vigne, Jean-Denis, Jean Guilaine, Karyne Debue, Laurent Haye, and Patrice Gérard. 2004. 'Early Taming of the Cat in Cyprus.' *Science* 304 (5668): 259.
- vonHoldt, Bridgett M., Emily Shuldiner, Ilana Janowitz Koch, Rebecca Y. Kartzinel, Andrew Hogan, Lauren Brubaker, Shelby Wanser, et al. 2017. 'Structural Variants in Genes Associated with Human Williams-Beuren Syndrome Underlie Stereotypical Hypersociability in Domestic Dogs.' *Science Advances* 3 (7): e1700398.
- Wengrow, David, and David Graeber. 2015. 'Farewell to the "Childhood of Man": Ritual, Seasonality, and the Origins of Inequality.' *The Journal of the Royal Anthropological Institute* 21 (3): 597–619.
- Yong, Min Hooi, and Ted Ruffman. 2014. 'Emotional Contagion: Dogs and Humans Show a Similar Physiological Response to Human Infant Crying.' *Behavioural Processes* 108 (October): 155–65.
- Zutovski, Katia, and Ran Barkai. 2015. 'The Use of Elephant Bones for Making Acheulian Handaxes: A Fresh Look at Old Bones.' *Quaternary International* 406 (B): 227–38.

Part 3 What If? Exploring Different Human Pathways

In this part, we consider alternative pathways in human evolution, and how we might better understand the different humans we might have been. We focus on different adaptive pathways in emotional dispositions, and open up new possibilities, such as situating Neanderthals as *different* but *equal* within our evolutionary story. We also consider how the concept of branching pathways may help us to move away from progressive narratives and better understand human origins as a pattern of compromises and vulnerabilities as well as strengths.

CHAPTER 8

What If? The Evolutionary Basis for Different Pathways

Abstract

All too often, we see our evolutionary past as some inevitable ladder of progression. In considering our emotional connections, it is easy to imagine that the increased external friendliness and sensitivity seen in 'modern' humans represents some progressive or superior development from a more aggressive past. However, a close consideration of how external friendliness changes in closely related species reveals a far more complex picture, with advantages and disadvantages to different evolutionary pathways, each displaying a different type of prosocial or collaborative behaviour.

There are always many possible evolutionary pathways, affecting brains, bodies and behaviours. Here, however, we focus on simple contrasts in the adaptive routes followed within our nearest living relatives, chimpanzees and bonobos, and those within our closest friends, wolves and dogs. This brings some insights into how an increased openness, and the capacities to develop new external bonds, may have evolved. We reveal that each evolutionary pathway

(Abstract continued on next page)

How to cite this book chapter:

Spikins, P., 2022. *Hidden Depths: the origins of human connection*. Pp. 343–385. York: White Rose University Press. DOI: https://doi.org/10.22599/HiddenDepths.i. License: CC BY-NC 4.0

(Abstract continued from previous page)

brought both advantages and disadvantages, depending on context, rather than any specific pathway being a progression. Our similar physiological and behavioural adaptations under pressures to be more *tolerant* (discussed in Part 2) suggest that the same processes that occurred in these species also affected humans. An understanding of our evolutionary past as one of different alternative trajectories, and of possibilities and constraints along these, helps to frame our understanding of the process of human evolution, and the story of our origins.



Figure 8.1: Paths diverge in a wood. Photo by Beth Macdonald on Unsplash: https://unsplash.com/photos/P3rS8J1THi4?utm_source=unsplash&utm _medium=referral&utm_content=creditShareLink, with unrestricted use.

Introduction

The Road Not Taken

Two roads diverged in a yellow wood, And sorry I could not travel both And be one traveler, long I stood And looked down one as far as I could

Two roads diverged in a wood, and I— I took the one less travelled by, And that has made all the difference

Robert Frost, 1916

If we look back on our lives, we can all think of key points at which there were different pathways to take, neither of which at the time seemed better or worse than the other but from which our choice made a significant difference to the rest of our lives. Robert Frost's poem 'The Road Not Taken' epitomises some of these moments, in which we stand as if at a forked point on a path (Figure 8.1), and wonder what each alternative entails. We often later create a story of why our particular choice was the better one (Orr 2015).

It would be easy to consider changes that take place along our evolutionary journey, and particularly with the emergence of modern humans, as a simple progression towards humans becoming increasingly better, more social, more sensitive and more collaborative. As we have seen in the introduction to this volume, we tend to prefer to think of our evolutionary past as a natural progression towards a better human being (Anderson 2019; Porr and Matthews 2017; Porr and Matthews 2019). The reality, however, is quite otherwise: our evolution has been a series of alternative pathways, each with different advantages and disadvantages – a far more complex and more interesting story.

Different versions of human, living alongside each other, seem like something that should be part of science fiction. However, we know that our single existence as the only human species stands out as unusual in our evolutionary past. Before the last 50,000 years, various different humans were around at the same time, and often in the same regions. Each had followed a different pathway, with each equally viable at the time.

Often, differences between species were driven by adaptations to different ecological conditions. The separation of distinct evolutionary pathways at times of intense environmental unpredictability mark many of the major changes in human evolution. Moreover, extinctions of human species closely match climate changes (Raia et al. 2020). As we have discussed in Part 1, around 2 million years ago members of the genus *Homo* took a path towards increasing reliance on hunted meat, and so intense collaboration and interdependence. However, other hominins, the paranthropines, specialised more on a plant-based diet, followed a different evolutionary pathway and lived successfully alongside members of the genus *Homo* for at least 1 million years. Other, equally viable alternatives clearly existed throughout human evolution. Their brains, bodies and social lives were probably *even stranger than fiction*. Often, the circumstances that drove different adaptations are difficult to determine. The small-brained *Homo naledi*, for example, managed to survive perfectly well amongst much larger-brained members

of the genus *Homo*, around 250,000 years ago. Areas of their frontal cortex promoting a complex social understanding may have promoted collaborative behaviours (Holloway et al. 2018), whilst a smaller overall brain than other species would have been less energetically costly. Under different conditions, it might have been the descendants of these diminutive and small-brained humans, rather than larger-brained species of *Homo*, that took our place today. In short, there have been many different pathways in our evolutionary history. Both our tendencies to want to see our origins as a single story of progression and a lack of evidence tend to obscure their existence.

The differences between other closely related species of highly social animals can sometimes provide clues as to the differences between alternative species of human, not only physically but also in their minds, feelings and behaviours. Considering non-human animals can also be helpful because, whilst we find it hard not to impose a ladder of progression on humans, we readily understand that the differing adaptations that different animals show to their circumstances are comparatively neither better nor worse. The primate order is full of such examples. Closely related species can adapt to behave in guite notably different ways in response to subtle changes in their environments working with their existing evolutionary history. Fat-tailed dwarf lemurs (Cheirogaleus medius) in Madagascar hibernate to survive resource shortages, for example, whilst other lemurs live in different environments or adapt to resource shortages in different ways. These paths can also sometimes converge, not only genetically, when species interbreed, but also behaviourally. Similar challenges often provoke similar responses in different species, or at least responses that do the same job but in different ways. Differing hormonal changes seems to underlie monogamous relationships in differing species of lemur as a result of different evolutionary trajectories, for example (Grebe et al. 2021).

Other examples come from social mammals much more distantly related to us, as we have seen in Chapters 1, 4 and 5. A fascinating example of subtly differing pathways is provided by African wild dogs (*Lycaon pictus*) and grey wolves (*Canis lupus*). These closely related social canids are both highly collaborative and share very similar social structures. They hunt together, raise offspring collaboratively, take risks to defend each other, and share food. Nonetheless, these two different species show subtle differences that reflect slightly different ecological conditions, existing adaptations, or even just chance. African wild dogs' social communication focuses particularly on vocalisations, notably coughs, and on ear movements, whereas wolves are somewhat more dependent on facial expressions. African wild dogs (as discussed in Chapter 1) are the most internally socially cohesive of all canids, supporting the ill and injured. It might be easy to decide that they are the most social, and most collaborative. However, they are also more territorial and defensive towards outsiders than wolves can be. Neither one nor the other is 'better', or even more social, but these apparently very similar species are simply collaborative in a different way. Whilst we might prefer a simple story of one species being *better* than another, other highly social animals demonstrate that the reality is far more complex.

We particularly struggle to apply these understandings to humans. Often, we seem only able to think about ladders of progression, and see all humans that show differences from ourselves as inferior. Moreover, even though we know that different branches of recent humans have converged, blurring the distinction between what we think of as our own species and other contemporaries, we prefer to focus our attention on 'our' ancestors, and elevate these people above others. Even using the term 'modern humans' for people alive today, and their ancestors evolving in Africa from 300,000 years ago, is problematic, implying some sense of betterness or progression. *Homo sapiens* is no better than other, now extinct species of humans (what makes our species more wise?). We just do not have a widely understood and accepted term for ourselves that does not imply superiority.

Finds evidencing the increasingly diverse species of humans living after 300,000 years ago, and contemporary with the ancestors of modern humans, have pushed the beginnings of a reappraisal. One suggestion has been to see human evolution not as a ladder but as a braided stream (in which all humans flow or evolve in the same direction along parallel paths). This may be an improvement on a simple ladder but it is far from without problems. The reality is that different species of humans, like other animals, often adapt in *different* directions. One fascinating example is the possibility that Nean-derthals hibernated (Bartsiokas and Arsuaga 2020). This is far from a ridiculous suggestion as Neanderthals may have adapted to resource shortfalls much like the fat-tailed dwarf lemur. It would, however, be an adaptation that meant Neanderthals travelled along a notably different direction than

modern humans did, not only in physiology but also, in turn, in its effects on social behaviour. The possibility raises all kinds of questions around how hibernation might have been managed within an essentially human society. It seems more like science fiction, yet these very 'what if' questions around adaptations that seem radically unfamiliar are important to ask. Of course, the idea of branching pathways proposed here, which may sometimes coalesce, and sometimes lead in very different but equally viable directions, still oversimplifies what might be better thought of as a multidimensional set of pathways in which there are different domains of adaptation.

However we choose to represent our recent evolutionary trajectory, and here we think in terms of different pathways, the key issue is that of understanding differences without imposing value judgements. This seems to be a particular challenge with mind or emotion. As we have seen in Chapter 3, there are real differences in mind within our populations, all too often seen as inferiorities, making the challenge of understanding differences without a value judgement all the more important. Developing our understanding of how the emotional dispositions of closely related species can be different, with advantages and disadvantages according to context, and even equally social or collaborative, albeit in different ways, may be one way to help us rise to these challenges.

Here we draw on our knowledge of different branches of emotional dispositions taken by closely related species to better understand the different pathways that may have been taken by humans in the past. In the case of non-human animals, it can be easier to acknowledge that subtly different branches may be neither better nor worse, more nor less social, and nor more or less collaborative than either other, but are rather differently social or differently collaborative. Understanding the emotional and behavioural changes occurring in recent human evolution as being alternative pathways affecting emotional connections may help us understand many of the differences between archaic humans, such as Neanderthals, and modern humans.

Each point of divergence along the different evolutionary paths offers many different possible directions of travel, which may result in different divergent aspects of brain, biology or behaviour. Here we focus particularly on the different pathways in emotional connections brought about by changes in

tolerance (discussed in Part 2) and their implications for our understanding of human origins. In Chapter 9, we then apply this understanding to interpretations of our close cousins, Neanderthals.

Alternative evolutionary pathways in other species

How different pathways towards or away from external tolerance or 'friendliness' play out in closely related species can provide us with useful insights into the advantages and costs of these alternatives in our own evolution, and the ecological and social context from which increasing externally social humans emerged.

In particular, the changes we see in bonobos, in contrast to their close relatives chimpanzees, and dogs, in contrast to their close relatives wolves, provide us with potential analogies for similar pathways in our own evolution. In both cases, we see how, in closely related species, changes in ecology and demography have driven changes in neuroendocrine function. In each case, particular social and ecological contexts have driven changes in emotional preferences, capacities and vulnerabilities and enabled new types of relationships to emerge. Whilst, typically, dogs and bonobos are seen as 'friendlier', we argue that neither pathway can easily be identified as better or worse, or more or less social or collaborative, but, in contrast, demonstrate subtly different adaptations and subtly different types of collaboration.

Contrasts in tolerance between chimpanzees and bonobos

Chimpanzees and bonobos are closely related and share many common characteristics. In fact, many people might struggle to tell them apart. Both chimpanzees and bonobos share cognitive and emotional capacities to build strong reciprocal alliances within their group, including to non-kin, and, in both, there is a certain amount of mobility between groups, mostly by females. However, there are notable differences in the levels of aggression, both within and between groups, as discussed in Chapter 4. Only bonobos can *feel comfortable* enough, when meeting other groups, to be generous to unfamiliar individuals and to share food (Lucchesi et al. 2020).

Differences in social behaviours between these two species may relate not only to random genetic drift through the geographic isolation of bonobos but also to how their distinctive ecological circumstances influence the advantages and disadvantages of different social behaviours (Gruber and Clay 2016). Bonobos benefit from living in environments with more stable and reliable resources than those occupied by most chimpanzees. This has several implications. Firstly, female bonobos carrying young do not have to travel as far to find enough food, and so have more energy to spend in alliance formation, which in turn affects the ability of males to form aggressive alliances. Secondly, more stable and reliable resources lead to reduced female competition (Clay, Furuichi, and de Waal 2016). Furthermore, less widely distributed resources also mean that bonobos travel in larger groups, making it much less likely that any individuals or small groups would be vulnerable to attack (Furuichi 2009; Wilson et al. 2014). In effect, these subtle differences mean that female bonobos gain less from competition and more from collaboration than do female chimpanzees, and that intergroup aggression is less potentially advantageous. Effectively, larger subgroups made up of several individuals are not 'worth' attacking, given little probability of success, and stronger female coalitions would also be more likely to defend against attacks. Both of these factors significantly reduce the potential advantages of entering into intergroup conflict (Furuichi 2009; Pandit et al. 2016). Being better at collaboration was more likely to pay off, in evolutionary terms, for bonobos than it was for chimpanzees. More tolerant and collaborative encounters also occur where resources are most plentiful (Lucchesi et al. 2020).

At least partly as a result of different ecological contexts, bonobos and chimpanzees thus followed different evolutionary pathways in relation to the levels of tolerance after their split 1.7 million years ago (Figures 8.2 and 8.3).

As selective pressures to collaborate increase, and pressures to compete aggressively are reduced, testosterone production in bonobos, in contrast to chimpanzees, also begins to decline. As discussed in Chapter 4, the effect of these variations is seen in differences in androgen pathways, and so in reduced aggression and greater potential for intergroup interaction in bonobos (Hare, Wobber, and Wrangham 2012). However, as we have seen in Chapter 2, selection pressures acting to change hormone systems tend to have broad effects. Differences in testosterone thus also have wide effects beyond the specific behaviours being selected for (Hare, Wobber, and Wrangham 2012). Reduced testosterone not only leads to bonobos

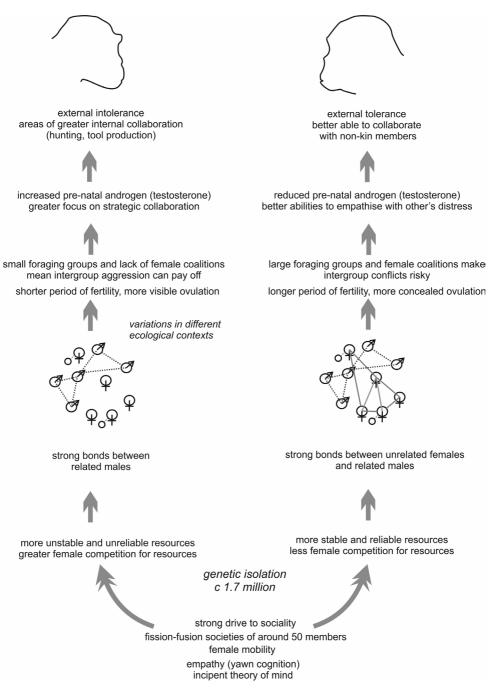


Figure 8.2: Ecological contexts influencing differences in social behaviour between chimpanzees and bonobos. Penny Spikins, CC BY-NC 4.0.



Figure 8.3: Male chimpanzee (left), showing marked brow ridge, and male bonobo (right). Rennett Stowe (chimpanzee image) and natataek (bonobo image), respectively, CC BY-SA 3.0, via Wikimedia Commons: https://commons.wikimedia.org/wiki/File:Composite_image_of_male _chimpanzee_(left)_and_male_bonobo_(right).jpg.

retaining aspects of juvenile behaviour but also affects wider elements of behaviour, physiology and physical appearance. Bonobos have flatter faces, with reduced brow ridges in comparison to chimpanzees, as well as a more juvenile face shape. They also have reduced cranial capacity and depigmentation of their lips and tail tuft (Hare 2017). Bonobos are also less aggressive and more prosocial to non-kin within their group than chimpanzees are (Tan and Hare 2017), and in a wider range of different contexts. Laboratory experiments have even demonstrated that bonobos are simply more willing to be altruistic to strangers and to give food away accordingly (Tan and Hare 2013).

Research into bonobo and chimpanzee physiology, neurology and behaviour continues to reveal potentially important differences. There are also some suggestions that changes in other hormones may have had a role to play in the differences between chimpanzees and bonobos. Bonobos show a greater socio-emotional competence, and are more ready to provide consolation to others in distress (Clay and de Waal 2013), and to offer to help without it being solicited (Tan, Ariely, and Hare 2017), suggesting that oxytocin-related empathetic responses to others are more prominent than in common chimpanzees. That they are more focused on eye contact

than chimpanzees provides further evidence of a more empathetic orientation to their interactions (Hare, Wobber, and Wrangham 2012; Kano, Hirata, and Call 2015; Stimpson et al. 2016). Indeed, bonobos are so socially focused that they will even sometimes prefer social interaction and play rather than a food reward (Warneken 2018). Getting on peacefully with others seems to have been so important to their survival that motivations to be sociable and to play can even override more basic motivations to eat. As research continues, further subtle but important differences are likely to come to light.

Different evolutionary pathways bring both advantages and disadvantages, and the levels of social tolerance seen in bonobos seems to come with certain costs. In fact, rather than see bonobos as simply more 'prosocial' than chimpanzees, it may be more appropriate to view them as social in different ways. They may be more focused on empathy and reduced competition, though perhaps less focused on technology and strategic collaboration. Though bonobos are as able to make tools in a laboratory setting, their use of tools in the wild is far more restricted than that of chimpanzees, for example. They seem to be too socially focused to be able to find technological solutions to problems. Not only is tool making less evident in bonobos but collaborative hunting is also much rarer, and much less of their diet is based on hunted meat than that of chimpanzees (Layton, O'Hara, and Bilsborough 2012). This may be because collaborative hunting often involves rather more strategic collaboration than empathetic collaboration. Likewise, whilst chimpanzees are far more reluctant to give away food than bonobos are, they are more willing to help with tools (Krupenye, Tan, and Hare 2018). For bonobos, interactions with tools seem to turn into a social game. Rather than hand the experimenter a tool that is needed, bonobos are more likely to tease them (Krupenye, Tan, and Hare 2018).

Increased juvenile behaviour, and increased playfulness, is a common element of changes associated with increasing tolerance (Wrangham 2014). Whilst play behaviour is important in imagination and social bonding, it can come at the cost of achieving a goal for which technology is required.

Contrasts between two other closely related species, this time not *our closest relatives* but *our closest friends*, wolves and dogs, provide us with a further significant glimpse into how increasing tolerance may have emerged.

Whilst we look like other apes, and share many social and cognitive features, there are many emotional similarities we share with social carnivores (as discussed in Chapter 1).

Differences in out-group tolerance

- Intergroup encounters are often aggressive in chimpanzees, and are more passive in bonobos (Sakamaki et al. 2018; Sakamaki et al. 2015).
- Bonobos are known to share food at borders (Fruth and Hohmann 2018).
- Bonobos can be altruistic to strangers (Jingzhi Tan and Hare 2013).

Key ecological/structural differences

- More stable and reliable resources imply less female competition for resources in bonobos, added to which, females carrying young have less far to travel and more time to socialise (Clay, Furuichi, and de Waal 2016).
- Bonobos travel in larger parties. Intergroup conflict is thus less effective, as there are fewer opportunities for picking off individuals or small groups (Furuichi 2009; Wilson et al. 2014).

Differences in social structure

- Bonobos have stronger female associations (Furuichi 2011).
- Immigrant females bond first with females in bonobos (Sakamaki et al. 2015) but with males in chimpanzees (Boesch et al. 2008).
- Bonobos have longer periods of sexual swelling, ovulation is more hidden, and paternity is more disguised (Gruber, Clay, and Zuberbühler 2010).
- Bonobos respond more readily to the distress of others within their group (Clay and de Waal 2013).

Physiological differences

- In bonobos, testosterone stays at similar levels through development, but it rises in chimpanzees (Hare, Wobber, and Wrangham 2012; Stimpson et al. 2016; Wobber et al. 2010; Wobber et al. 2013).
- Prenatal androgen in bonobos affects the balance of empathisingsystemising (MacLean 2016; MacLean et al. 2017).
- Bonobos show differences in vasopressin receptor genes, which may be implicated in differences in social bonding (Hopkins, Stimpson, and Sherwood 2017).
- Possible differences in bonobos related to oxytocin production (Hare and Woods 2017).

Continued.

Social cognitive differences

Social interactions

- Bonobos show a greater socio-emotional competence (Clay and de Waal 2013).
- Bonobos are prosocial in wider range of different contexts than are chimpanzees (Krupenye, Tan, and Hare 2018).
- Bonobos voluntarily hand over food to an experimenter more readily than chimpanzees; chimpanzees more readily help with tool use (Krupenye, Tan, and Hare 2018).
- Bonobos make more eye contact than chimpanzees and their gaze attention is more drawn to faces compared to the rest of the body than that of chimpanzees (Kano, Hirata, and Call 2015).
- Bonobos are more motivated (and able) to collaborate than chimpanzees (Hare et al. 2007).
- There are differences in neuroanatomical structures between the two species (Staes et al. 2019) and differences in socio-emotional circuits (Issa et al. 2018).

Juvenile behaviour and play

- Bonobos show delay in social inhibition and no reduced tolerance to others with age, whilst chimpanzees do not (Wobber, Wrangham, and Hare 2010).
- Bonobos use tools in a play context more readily than chimpanzees (Gruber, Clay, and Zuberbühler 2010).
- Bonobos will also sometimes prefer social interaction and play rather than a food reward (Warneken 2018).

Table 8.1: Contrasting behavioural ecology of chimpanzees and bonobos.

Contrasts in tolerance between wolves and dogs

In the transition towards becoming dogs, descendants of wolves took a step further in tolerance than bonobos. They not only became comfortable with forming bonds with outsiders, even other species (ourselves), but, more than this, they are *driven to do so*, and are particularly adept at forming new emotional bonds. As discussed in Chapter 7, wolves and dogs are close relatives. Modern dogs are relatives of the grey wolf, whose ancestors' ranges overlapped with early human populations in Eurasia. Humans will certainly have come into contact with wolves well before 'domestication', at the very least as competitors for hunted prey. Carnivore gnawing is common on archaeological sites where human remains are found, and wolf bones themselves are found on archaeological sites such as at Boxgrove, England, around 400,000 years ago; Zhoukoudian in China, dated to 300,000 years ago; and La Lazaret, France, dated to 150,000 years ago, for example (Serpell 2016). However, evidence for an unusually close relationship between humans and wolves dates to after 40,000 years ago, and postdates the arrival of modern humans into Europe and Asia. At this point, interactions with humans led the ancestors of grey wolves along two different contrasting pathways. Whilst we tend to focus on the wolf ancestors of modern dogs, it is easy to forget that 'wild' wolves did not remain the same but also followed their own path. Whilst wolves who were attracted to the opportunities provided by human occupation ultimately became the ancestors of domestic dogs, other wolves, those who avoided humans, led to modern grey wolves.

The close, social interactions that began to emerge between ancestral dogs and humans were aided by a similarly complex social cognition (see Chapter 7). Like humans, wolves have complex rules about social behaviour and have a sense of 'fair play', with certain gestures such as play bows, which are honest signals that they will not harm others (Allen and Bekoff 2005; Palagi et al. 2016). Like non-human apes, and humans, wolves seem to have the rudiments of a theory of mind (Horowitz 2011; Udell, Dorey, and Wynne 2008; Udell, Dorey, and Wynne 2011). Wolves show yawn contagion (one wolf yawning prompts others to do the same), a sign of empathy (Romero et al. 2014), and communicate emotions through facial expression. Moreover, as we have seen in Chapter 1, wolves have high levels of within-group altruism (Jouventin, Christen, and Dobson 2016).

Once again, differing resource availability may have played an important role in influencing changes in social behaviours between wild wolves and ancestral dogs. Wild wolves exploit animal prey that is unpredictable and concentrated, making them dependent on collaborative hunting to survive. Wolves living near human settlements, in contrast, will have been exploiting a more predictable and widely dispersed resource. This favoured individual exploitation (Marshall-Pescini, Cafazzo, et al. 2017), whether it took the form of food scavenged from humans, food given to puppies or favourite adults by humans, or simply that a different suite of smaller prey was found near human settlements.

As a consequence of different resource characteristics, wolves living near human settlements seem to have become much less internally cohesive and more independent, even before any sustained interaction with humans (see Figure 8.4).

Typically, we compare wolves to dogs that are domestic pets. However, the contrast between wolves and modern free-ranging dogs, rather than with pet dogs (Figure 8.5), provides us with a useful comparison in natural social behaviour. Whilst wolves share the proceeds of a hunt fairly, provisioning others such as pups and lactating females, dogs only rarely share food. Although pack dogs sometimes hunt, they usually do so individually. Similar contrasts are seen in raising offspring. Wolves form often lifelong pair bonds, and also parent collaboratively, with other family members looking after the young whilst others hunt, and with pups dependent on adults for many months. Free-ranging dogs, on the other hand, tend to exhibit a very varied mating system, in which pair bonds are rare. They typically parent their offspring alone, are not provisioned, and pups have to be independent at a much earlier age (Marshall-Pescini, Cafazzo, et al. 2017). Free-ranging dogs even exhibit a novel genetic adaptation to digest starch which is not shared by wolves (Axelsson et al. 2013). The nature of emotional connections and social behaviour in wolves and free-ranging dogs has adapted, along each different pathway, to the distinctive constraints and opportunities each faced.

We might be forgiven for thinking of free-ranging dogs as less social, or less collaborative, than wolves since they are far less supportive of others in their pack. However, this would be far too simple a characterisation. Free-ranging dogs are much more outwardly tolerant than wolves. A need to tolerate proximity to humans may partly influence changes in pack dynamics in dogs. Wolves tend to be defensive or, even, aggressive towards other packs. However, free-ranging dogs are much more tolerant of outsiders. In some regions, previously pet dogs even commonly join free-ranging packs (Miklosi 2014). Packs themselves are also different in character. Wolf packs typically comprise a 'family' with a breeding pair and their relatives,

TE WHAT IF? THE EVOLUTIONARY BASIS FOR DIFFERENT PATHWAYS 359

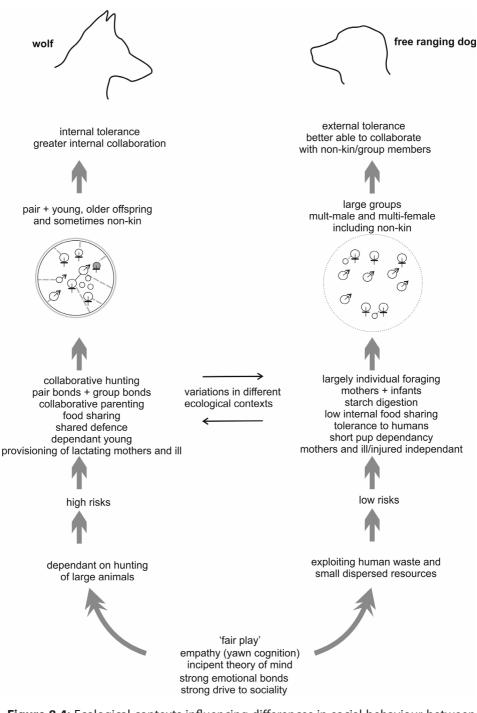


Figure 8.4: Ecological contexts influencing differences in social behaviour between wolves and free-ranging dogs. Penny Spikins, CC BY-NC 4.0.



Figure 8.5: Left: Eurasian Wolf showing long muzzle and short ears. Mas3cf, CC BY-SA 4.0, via Wikimedia Commons: https://commons.wikimedia.org /wiki/Canis_lupus#/media/File:Eurasian_wolf.JPG. Right: Free-ranging street dogs, showing shorter muzzle, flatter face and more pronounced ears, as well as changes in coat colouring. Andrew Currie from Toronto, Canada, CC BY-SA 2.0, via Wikimedia Commons: https://en.wikipedia.org/wiki /Free-ranging_dog#/media/File:Street_Dogs.jpg.

and non-kin only join packs when important members have been lost. Freeranging dogs, on the other hand, maintain much larger pack sizes, and have a very fluid composition, made up predominantly of non-related animals. Free-ranging dogs can often form bonds with certain particular humans, and do so much more frequently and with greater ease than wolves.

Like the changes we have discussed above between chimpanzees and bonobos, these changes have been brought about by selective pressures acting on key genes affecting many aspects of biology and behaviour, and particularly on hormone systems (Dobney and Larson 2006; Trut, Oskina, and Kharlamova 2009; Wilkins, Wrangham, and Tecumseh Fitch 2014). Firstly, dogs have experienced a reduction in stress reactivity in comparison to wolves through changes in the hypothalamic-pituitary-adrenal (HPA) axis, adrenal glands and cortisol. In effect, unfamiliar dogs or people are simply less scary. Secondly, their abilities to form strong emotional bonds have changed, with changes in eye gaze-based bonding and oxytocin release (Buttner 2016). Close relationships with people can provoke a similar response in dogs themselves similar to that 'warm fuzzy feeling' we feel in our own human-to-human attachments (Nagasawa et al. 2015). A further effect of hormonal and wider genetic changes has been on the physical differences between wolves and dogs, which are more pronounced than those seen between chimpanzees and bonobos. Modern dog

'breeds' have been selected for certain physical and behavioural features. However, ancestral dogs, and certain 'wild' dogs, show common features in response to selection for increasing tolerance, notably shorter, flatter faces, reduced teeth size and reduced cranial capacity. Dogs' greater compliance/ eagerness to please, lower aggression, and heightened social sensitivity may be brought about through changes in the ventral striatum, with changes in facial musculature allowing them to be more expressive, particularly when it comes to expressing vulnerability (Raghanti 2019).

A potentially interesting insight into the social behaviours of incipiently domesticated dogs comes from dingoes (Figure 8.6), discussed in relation to domestication in Chapter 7. Dingoes were separated from incipiently domesticated dogs around 6,000–8,000 years ago, and their group social behaviour seems to reflect that of incipient, rather than fully domesticated, dogs. In effect, they seem to represent some kind of middle ground between the outward-focused emotional connections of dogs and the inward-focused emotional connections of wolves. Rather than the disorganised group social



Figure 8.6: The Australian dingo has affinities with both wolves and freeranging dogs, and is significant in sharing some elements of social behaviour with both. Jarrod Amoore from Sydney, Australia, derivative work: Mark Marathon, CC BY 2.0, via Wikimedia Commons: https://commons.wikimedia .org/wiki/File:Dingo_walking.jpg.

behaviour seen in free-ranging dog packs, dingoes have a monogamous mating system, and hunt and parent collaboratively, sharing food resources between themselves in a more wolf-like social manner (Miklosi 2014). They also tend to defend their territory and their groups, in contrast to the more flexible social group patterns seen in free-ranging dogs. Dingoes are also far more tolerant of humans than wolves. They maintain eye contact more than wolves, though less than dogs (Johnston et al. 2017). Whilst showing a more cohesive internal social structure, dingoes are still able to form close relationships with humans, albeit being less biddable than fully domesticated dogs. Whilst we may make simple contrasts between chimpanzees and bonobos, or wolves and dogs, in terms of inward or outward focus of emotional connections there are clearly shades of adaptation in between, as well as other possibilities we may not have considered.

As with bonobos, the greater tolerance seen in dogs does appear to have come at a price, or at least as a *compromise* (see Table 8.2).

Dogs have also become more socially sensitive and, in turn, more emotionally vulnerable than wolves, largely as a side effect of the neuroendocrine changes promoting their enhanced tolerance (Miklosi 2014). A narrow window of reduced fear reactions in wolf pups allows them to orientate themselves to features of their social and physical environment that are not dangerous and can be trusted, such as other members of the wolf pack, though this window closes after two to three weeks. However, in dogs, this window is expanded by several weeks, providing an opportunity to 'socialise' with humans and thereafter view them as potential allies. This downside of this increasingly behavioural plasticity is that it also brings with it a vulnerability to the effects of an unsupportive emotional context. Dogs suffer in isolation and crave social contact far more than wolves (Bradshaw 2011; Serpell 2016). As discussed in Chapter 7, it is not difficult to see how our human social sensitivities and emotional vulnerabilities share many similarities with those of dogs.

In both chimpanzees/bonobos and wolves/dogs, we can see how subtle changes in ecology, combined with existing social patterns, can be related to different pathways in emotional connections – towards or away family or external connections. The different pathways may give us unique insights into differing human emotional connections and social systems in the past.

Interactions with non-kin and outsiders

- Aggression towards strangers is typical in wolves, although, occasionally, in exceptional circumstances, non-kin also join packs, such as when packs are missing key members (Miklosi 2014). Free-ranging dogs have a fluid group membership. The pack may defend itself from other packs. However, outsiders are often incorporated within packs, and dogs which have previously been 'pets' join free-ranging dog packs (Miklosi 2014).
- Wolf packs are typically made up of a breeding pair and their offspring (a 'family'), whilst free-ranging dog packs are typically made up of a large group of non-relatives.

Ecology

- Wolves largely depend on high-risk and unpredictable food resources (hunted animals), which requires collaboration, whilst free-ranging dogs depend on widely distributed but more dependable resources from human settlements, which they typically exploit as individuals. Feral dogs have been known to kill larger prey. However, they also typically do this as individuals (Miklosi 2014).
- Dogs have evolved an adaptation to digest starch (Axelsson et al. 2013).
- Wolves have a single breeding season, whilst dogs typically breed twice a year (Miklosi 2014).

Social structure

- Free-ranging dogs tend to live in larger groups than wolves, of varying size and in multi-male, multi-female communities. Wolves, in contrast, typically live in groups of around eight individuals, though there can be as many as 40 individuals in a pack. In some ecological conditions, wolves are mostly lone animals (Miklosi 2014).
- Free-ranging dogs have a fluid group membership, made up of non-kin, whilst wolves' packs are typically a 'family'.
- Free-ranging dogs match a linear hierarchy more clearly than wolf family structures. Whilst aggression is low when food is absent, aggression over food resources is common in free-ranging dogs (Miklosi 2014). Affiliative behaviours are common in wolves, which also display tactics to reduce tension through appeasing behaviour (such as looking away from a threatening approach).
- Wolves develop long-term pair bonds, whilst free-ranging dogs have a very flexible mating system and can display monogamy, polygny, polyandry and promiscuity (Pal 2003).

Continued.

Social st	
– Wol	f pups are reliant on adults of their species for seven to eight months,
dog	pups for only up to three months (Miklosi 2014).
Differences in within-group collaboration	
– Wol	ves share food, parent collaboratively, hunt collaboratively (often taking
risk	s on behalf of the group), risk injury to defend the pack, provision
pre	gnant and lactating females, and can provision the ill and injured.
Hov	vever, these behaviours are typically not seen in free-ranging dog packs
(Mil	(losi 2014).
– Din	goes, separated from incipiently domesticated dogs around 6,000–
8,00	00 years ago, have a monogamous mating system, defend territories,
hun	t and parent collaboratively, and share food, possibly deriving from an
anc	estral wolf-like pattern (Miklosi 2014).
– Con	flict is observed more frequently in wolves than in free-ranging dogs.
Hov	vever, conflict is more likely to escalate to serious fighting in dogs
(Ma	rshall-Pescini, Cafazzo, et al. 2017).
– Wol	ves outperform dogs in conspecific cooperation tasks (Marshall-Pescini,
Sch	warz, et al. 2017).
– Wol	ves are more tolerant of proximity during feeding and do not
moi	nopolise food (Marshall-Pescini, Cafazzo, et al. 2017).
Neurophysiology	
– Dog	gs show a delay in the fear-mediating responses as puppies, creating
a lo	nger period when fear responses to novelty are reduced (about three
to 1	2 weeks), and during which socialisation with humans occurs (Buttner
201	6; Topál et al. 2005).
– Dog	ys show reduced stress reactivity through changes in the SAM
(syr	npathetic–adrenomedullary) system affecting 'flight or fight responses',
and	HPA axis affecting adrenal glands and so influencing the action of
hor	mones such as glucocorticoids (e.g. cortisol) (Buttner 2016; Saetre
et a	l. 2004).
– Dog	js show an oxytocin-mediated attachment pathway with humans,
eng	aging in mutual eye gaze from an early age (Buttner 2016; Kaminski et
al. 2	009), which stimulates oxytocin responses (Kis, Ciobica, and Topál 2017;
Kis	et al. 2014; Kis et al. 2017).
– Dog	gs' social focus on humans means that they commonly prefer praise to a
foo	d reward (Cook et al. 2016).

Continued.

Forms of collaboration with humans

Emotional connection

- Dogs (but not wolves) have a long period of potential socialisation with humans during development, in which their fear response is much reduced in comparison to similar aged wolf puppies.
- Dogs (but not wolves) can develop a secure attachment to humans, acting emotionally like an attachment figure (Kurdek 2008), or better understood as close friend (Miklosi 2014), and providing emotional support (Miller et al. 2009). Humans, likewise, provide emotional support for dogs.
- Wolves take longer to be socialised with humans (though this can be achieved).
- Dogs have an oxytocin-based response to the human gaze (Kis, Ciobica, and Topál 2017; Kis et al. 2014; Kis et al. 2017; Thielke and Udell 2017). Dingoes establish eye contact more than wolves, but less than dogs (Johnston et al. 2017).
- Dogs approach a novel object in a shorter time than wolves (Marshall-Pescini, Cafazzo, et al. 2017).

Strategic collaboration

- Wolves and dogs can collaborate with humans by indicating where food is, and adapting to a more collaborative or competitive human (Heberlein et al. 2016).
- Dogs are more dependent/pay more attention to humans when moving together (dogs 'look back', whilst wolves do not) (Miklósi et al. 2003).
- Once socialised, wolves are even better at strategic collaboration, and better able to interpret human social clues (Udell, Dorey, and Wynne 2008).
- Wolves are better able to solve problems independently (Udell 2015).

Table 8.2: Contrasting behavioural ecology of wolves and free-ranging dogs.

Of course, it is easy to oversimplify. There are subtle but important differences, nonetheless, between changes occurring in wolves/dogs and those in chimpanzees/bonobos, and this will also have been the case with similar changes in different species of human. Whilst bonobos are principally less aggressive in both within-group and out-group contexts, dogs have taken tolerance much further, with a marked openness to new relationships including with ourselves. They also display more notable novel social and emotional competences. Clearly, there are common directions in changes in behaviour as a result of pressures towards increasing tolerance and common genetic changes as a result, but, nonetheless, each species also follows its own trajectory.

Different but equal human evolutionary pathways?

How do contrasts between different emotional connections in closely related chimpanzees/bonobos and wolves/dogs help us to understand different pathways in past humans?

As we have seen in Part 1, humans have been under strong selection pressures to be more internally prosocial from at least 2 million years ago. These pressures affected the strength of emotional bonds in close-knit groups, emotionally motivated to care for each other. However, selection pressures towards wider emotional connections outside the local group, and even beyond that to imagined beings (Chapter 5), other species (Chapter 7) or even objects (Chapter 6), appear to have come to the fore in much more recent human evolution, and most particularly in changes we see occurring after 300,000 years ago. As with chimpanzees/bonobos and wolves/ dogs there are plausible ecological explanations for the different pathways (Spikins et al. 2021). These latter changes share many similarities with those seen in bonobos and in dogs. Rather than a case of one superior, more intelligent or even more 'social' route, different pathways are taken by different species under various selection pressures, with each pathway bringing both advantages and disadvantages. In each contrasting set of pathways we also see a move towards more infant-like (paedomorphic) features in the bonobo/dog/modern human sister species, associated with increased tolerance, greater intergroup interaction and increased social sensitivity.

These similarities have a genetic component in humans, much as they do in chimpanzees/bonobos and wolves/dogs (discussed in Chapter 5). There is some evidence for certain levels of convergent genetic evolution between humans and bonobos, for example. Genetic changes associated with increased prosociality are seen in both these species which are absent from the chimpanzee genome (Theofanopoulou, Andirko, and Boeckx 2018). These changes have been seen in terms of shared adaptive shifts towards 'tameness', 'friendliness', 'domestication' or 'self-domestication' (Hare 2017; Hare, Wobber, and Wrangham 2012; Hare and Woods 2017; Theofanopoulou et al. 2017). Similarities to changes occurring in dogs are even more pronounced. In both humans and dogs, selection for 'tameness' has led to reduced stress reactivity brought about through changes in the HPA axis and reduction in production of stress hormones such as cortisol (Buttner 2016), whilst novel types of emotional bonding are the result of changes in oxytocin pathways (Herbeck et al. 2017; Theofanopoulou et al. 2017). This reduced stress reactivity may well play a more important role in encouraging friendly approach behaviour than any changes in androgens, particularly since social aggression in humans is more clearly related, in terms of hormonal reactions, to a complex relationship between testosterone and cortisol, rather than to testosterone alone (Montoya et al. 2012).

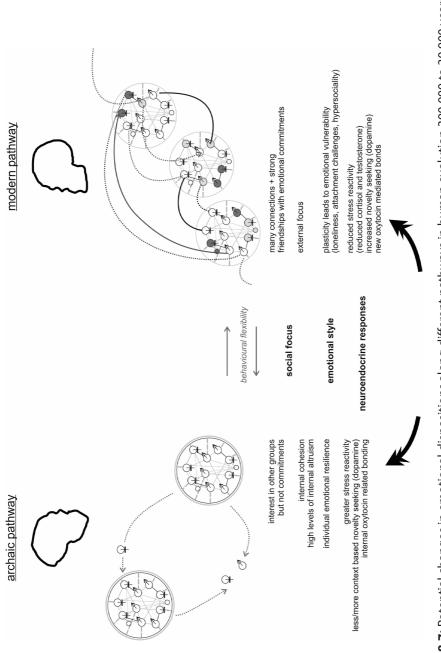
There are other significant changes. A willingness to explore new situations and openness to new relationships, mediated through dopamine, is also common to both dogs and humans. In both species, this openness is achieved through an increased sensitivity to social environment, with changes in similar genes affecting this new 'hypersociality' of both species (Shuldiner et al. 2017). An increase in juvenile-like behaviour in both species, associated with more paedomorphic (infant-like) facial anatomy, may also have led to increased playfulness and, perhaps, imagination (Fuentes 2017; Nowell 2016). These changes also affect eye gaze. Bonobos, for example, are more focused on eye contact than chimpanzees are (Kano, Hirata, and Call 2015), and similar changes may be happening in modern humans, given our extraordinary sensitivity to facial expressions round the eye area and the significance of our movable eyebrows (Godinho, Spikins, and O'Higgins 2018). In both humans and dogs, changes related to social bonding hormones such as oxytocin may have a particular effect on eye gaze (Decety 2015; Decety et al. 2012; Kis et al. 2017). Contrasts within human populations, between individuals with different alleles of oxytocin receptor genes, for example, illustrate that higher effective levels of oxytocin are associated with better abilities to read emotions in others (Dannlowski et al. 2016). These same alleles are also associated with lower stress in socially supportive contexts (Chen et al. 2011), and greater tendencies to make relationships, trust others and form strong bonds, all of which are likely to be selected for under conditions in which friendliness is selectively advantageous. As we have seen in Chapter 1, oxytocin is important in our close relationships, creating a sense of warmth, comfort and security (Gilbert 2015a; Gilbert 2015b). These stronger emotional bonds not only functionally cement social networks but also buffer us from other stresses.

For both humans and dogs, their elevated sensitivity to social environment, coupled with a greater capacity to form new social bonds, brings both new vulnerabilities as well as new ways to counteract them. Dogs are extraordinarily socially sensitive and have a long period of sensitivity to surrounding social cues, accompanied by increased emotional vulnerability to any lack of socially supported interaction (Miklósi 2014). In humans, as in dogs, a greater developmental (behavioural) plasticity has led to an enhanced ability to learn, and an increasing openness (Miklosi 2014). Recent evolution leading to modern humans, and along a separate pathway to other archaic species such as Neanderthals or Denisovans, has also contributed to our heightened neuroplasticity (Sherwood and Gómez-Robles 2017). Both species thus benefit from an increasingly sensitive and plastic brain, with an elevated capacity to adapt after birth and outside of that which is under direct genetic control. These changes bring elevated capacities to learn from our environment, particularly during development, such as, in the case of humans, potentially aiding in the acquisition of complex language and complex cultural norms.

Comparisons with the contrasting pathways taken by chimpanzees and bonobos, and by wolves and dogs, give us an opportunity to bring into focus contrasting pathways in humans. It is not difficult to see that, in many ways, modern humans have taken the more externally tolerant pathway, much like that taken by bonobos or dogs, whilst other human species followed a different direction (Figure 8.7). Similar changes in emotional dispositions in modern humans share many similarities with the different pathways recorded in chimpanzees and bonobos, and in wolves and dogs.

To think only of two contrasting pathways is, of course, an oversimplification. Like the example of dingoes, who share some characteristics with dogs and others with wolves, there will be pathways in between. Moreover, other pathways will have led in entirely different directions. Nonetheless, the concept of equal but different pathways in emotional connections can help us move beyond ideas of superiority or sameness in interpreting the social lives and behaviours of our close relatives such as Neanderthals, discussed in Chapter 9.

Changes in emotional capacities and dispositions at this point of divergence need only to have been subtle to have far-reaching effects on human





social relationships. Extending our social network has far-reaching effects, for example. The number of people you might know and learn from, and who might be your potentially significant friends, increases dramatically if you are able to tolerate and approach unfamiliar individuals. Hill notes that, in recent hunting and gathering populations, individuals might reasonably expect to meet a thousand other people in their lifetime, compared to around 20 individuals in the lifetime of the chimpanzee (Hill et al. 2014). New types of mutually generous bonds with distant allies, maintained despite a gap of time and distance, also provide a remarkable degree of social buffering in times of shortfalls (as discussed in Chapter 5). These alliances can make a difference between death and survival. An elevated social sensitivity also allows cultural and social norms to become easily adopted, and for cultural ideas to spread, potentially helping innovations to buffer the effects of environmental changes and contributing to a large-scale social harmony. This elevated sensitivity may even have been instrumental in complex language abilities (Thomas and Kirby 2018). There is little doubt that this path, in the words of Robert Frost, 'made all the difference'.

Though we should be wary of making comparisons which are too simplistic, there is much to learn from these differing pathways in *our closest living relatives* and *our closest friends* about our own evolutionary past.

As we have seen in wolves/dogs and in chimpanzees/bonobos, advantages brought by expanding the scope of social connectivity come with costs and compromises. The same evolved sensitivities that bring possibilities for high levels of cultural dynamism, extensive social connection and greater community resilience, come with elevated emotional needs and sensitivities. We all feel the costs of these evolved vulnerabilities in various ways.

At an individual level, as we have seen, we need close social support and emotional connection to thrive, and easily suffer in profound ways from loneliness or social isolation. We are liable to attachment disorders where genuinely caring relationships are lacking (discussed in Chapter 5) and, though we may have adapted new types of compensatory attachments (discussed in Chapters 6 and 7), even as adults we are easily weighed down by the fears, anxieties and even health effects that a lack of secure attachments bring. We want to belong, to help people, to feel significant and cared for. In emotionally supportive contexts, we reach out to help others and are sensitive to their feelings. When the structures we need to support our emotional capacities and needs are not there, however, not only do we easily slip into anxiety or depression but we often take what we can get in terms of human connection, even if what we turn to hurts ourselves or others. Sometimes a lack of connection leads us to damage ourselves if we sink into addictions and, at other times, it can harm others if we lose a sense of reality and sacrifice principles to belong to any group that gives any sense of connection, however unhealthy.

At the level of our societies, our capacity to connect with people who are unfamiliar can unravel, particularly when we are anxious or fearful. It has been argued that changes in oxytocin and, with them, propensities not only to tend but also to defend, might have elevated tendencies to dehumanisation (Hare and Woods 2021). However, much of our shared biological responses to the differences that can fuel racism or other negative attitudes are ones which we share with other apes (Sapolsky 2017), as discussed in Chapter 4. Furthermore, again as seen in Chapter 4, oxytocin can also prompt befriending, and changes in hormonal responses can have complex behavioural implications within a cultural context. Rather, tolerance itself, in bringing with it large-scale connected societies, may be laying the basis for the level of social interaction that makes dehumanisation an issue, where previously interactions with others were rare. Simply being prone to a range of social anxiety, fears and feelings of helplessness and isolation is quite enough to fuel hatreds. Moreover, our acute social sensitivity means we are highly liable to 'follow the crowd', and our need to belong can make us override our sensibilities about others' welfare. As the now-famous experiments of Stanley Milgram and Phillip Zimbardo have demonstrated, compliance with authority, rather than widespread individual evil, can make us cruel (Zimbardo 2011). Our modern industrialised societies seem some of the most alienating (Gilbert 2021). All too often, our emotionally vulnerable brains can be pushed too much to their limits by a lack of connection, and be so overwhelmed by the challenges of surviving without the right kinds of connection that there is little space for caring about other people or nature.

We can identify how our emotional vulnerabilities and needs for emotional connection were adaptive in the past. The evolutionary pathway our species followed can be judged a 'successful' one in terms of survival, expansion and population numbers. Amongst other changes, elevated tolerance and social

connection provided a buffer to resource shortfalls, a means of sustaining social relationships in the absence of loved ones, and an ability to find close friendships outside of human relationships to bolster losses or make us better people. That this pathway was 'successful' in these terms does not take away the emotional suffering that human sensitivities, needs for connection and emotional vulnerability sometimes brings, or the potential damage that humans can inflict on themselves or nature. We are, after all, just one species of many, with emotional responses and behaviours that have been cobbled together from existing structures along adaptive pathways entailing many compromises.

Implications

A closer look at our evolutionary past reveals a rather different story from the one we are used to in which our species is portrayed as being better than any others, and perfectly adapted.

We have already seen from Chapter 4 that evolution is far less ordered and predictable than we might imagine. Species adapt according to immediate circumstances, regardless of which better options might exist elsewhere in the longer term. We are lumbered with the back problems that our ancestral bipedal locomotion brings, for example, as we are too far along this track to move to something that might place less stress on our lower back, such as four-legged locomotion. Painful emotions such as shame evolved to motivate us to do what is needed to belong to a group, but they are far from an ideal means to do so, bringing not only great unhappiness but tendencies to follow group behaviours no matter the cost, and propensities to depression (Gilbert 2021). We would not have designed ourselves this way. Added to which, even when there is selection for one gene that might bring advantageous traits, since many genes are associated with each other, many other traits come along with the ride. Moreover, the very mutations on which adaptations depend occur by chance and there are also all kinds of complex epigenetic factors that influence which genes are expressed in which particular contexts. The more deeply we look, the clearer it becomes that we are far from perfect, or even perfectly adapted. It can seem remarkable that we manage to negotiate life with our evolved minds, bodies and feelings as well as we do.

A new perspective on differing adaptive pathways in tolerance, explored in this chapter, adds to this picture by bringing into focus not only the advantages but also the compromises that have been brought by changes in emotional responses.

There are several implications.

Firstly, an understanding that each evolutionary pathway brings compromises affects our interpretations of the archaeological and human evolutionary record. Most obviously, we might revise some of our interpretations of our closest fossil relatives. An understanding of differing but equal pathways in tolerance provides explanations for previously enigmatic aspects of Neanderthal behaviour, for example. Rather than being inferior, or simply the same, as our own species, Neanderthals may have had different types of emotional connections, and a different focus to collaboration (explored in Chapter 9). We might also consider some of the many other species of human from which our pathway has diverged in the past, or who have been contemporaries. Diminutive species such as Homo naledi, which had small brains that nonetheless had enlargements in areas associated with social and emotional processing, might be considered to be following a pathway with a particular focus on strong emotional connections, for example. We can and should widen the scope of our interpretations to consider different ways of being emotionally human.

Perhaps even more importantly, there are implications for our understanding of ourselves. We are naturally able to care about others and to collaborate to make things better, not only for our kin and friends but also contributing to the wellbeing of our wider communities or people more generally. Yet there is a price to pay for these capacities in terms of emotional vulnerabilities and sensitivities, and this price is something that can be obscured by a reassuring narrative of superiority. It is all too easy to plan our lives and societies around an idea of ourselves as independent, and emotionally invulnerable, beings. An understanding that our evolutionary history has been one of compromises, in contrast, highlights the significance and challenges of our emotional vulnerabilities. We may be far more willing to give things up for others than a traditional view of ourselves as independent and self-oriented beings would suggest, as we have seen through widespread adherence to constraints on freedoms during the COVID-19 pandemic across the world. Yet recent times have also demonstrated that we are far more emotionally vulnerable, profoundly affected by our social and natural surroundings, prone to depression or anxiety through loneliness and a lack of belonging, or liable to be influenced by others, than we like to imagine.

Has our evolutionary story of superiority itself contributed to a disregard for the emotional costs that come with a lack of connection, perhaps even in this way adding to a sense of alienation in modern societies? It is difficult to know for sure. Nonetheless, perhaps a better understanding of our evolutionary history may help us to be more humble about our place in nature, and to recognise that we are vulnerable to the effects of social isolation or a lack of social safety. Only by creating supportive emotional connections can we be what we want to be.

Conclusions

We often think of human evolution as a progressive development of ever better forms of human, moving towards ourselves as some kind of pinnacle of evolutionary processes. There were, however, different pathways, and different types of human, many of which lie at the limits of our imagination.

Changes in tolerance and emotional connections in recent human evolution can easily be seen as advancements. However, when we consider how similar changes in tolerance play out within closely related species, those most closely related to us (chimpanzees and bonobos) and those most closely connected to our past ecological niche and present lives (wolves and dogs), it becomes clear that such changes present both potentials and pitfalls.

Studies of evolutionary changes in external social tolerance in closely related species cast insight into the types of changes that may have been taking place within recent human species. Particular ecological and social contexts may have allowed adaptations leading to external social alliances to become adaptive. As a result, one evolutionary pathway led to modern humans with new types of relationships and more extensive social networks. It would be too simplistic to see this as simply as an advancement or, even, as a more *prosocial* adaptation. Different evolutionary directions have

both advantages and disadvantages, and it may, perhaps, be more appropriate to see the alternative pathways lying between early modern humans and other archaic humans as different types of sociality.

By following our particular evolutionary path, we have benefited from an increased openness to new relationships, reduced stress reactivity in the presence of unfamiliar others, reduced aggression, and capacities to build new bonds. However, these adaptations also brought costs in terms of individual emotional vulnerabilities and needs for supportive and caring social contexts. We can easily feel isolated and lack the right kind of emotional connection, making us prone to depression or anxiety. In modern industrialised contexts, where social isolation seems to be particularly widespread, and where we all too often lack a sense of social safety or relationships based on trust, these responses are particularly common. Perhaps, if we recognise that we are not some pinnacle of a process of increasing perfection, but rather the product of alternative paths, all with compromises, we might find it easier to understand why we have both the emotional capacities and the needs that we do.

If we are honest with ourselves, we would probably admit that our traditional story of human origins gives us a reassuring sense of entitlement, or at least a reassurance of things falling into place. A closer consideration of our evolutionary past reveals far less of a sense of direction, and far more of a story of the influence of chance, compromise and vulnerabilities. This may be a good point in human history to pause and reconsider our place in the world around this somewhat different story.

Key points

- Different species of human in the past did not follow a ladder of progression towards ourselves but travelled along different evolutionary pathways. For humans, as for other highly social animals, subtle changes in ecology can create different selective pressures affecting tolerance and the focus of emotional connections.
- Although changes taking place in modern humans, in contrast to archaic humans, after 300,000 years ago cannot be seen as simply a contrast

between 'wild' and 'tame', there are, nonetheless, important parallels with similar changes taking place between both wolves and dogs, and chimpanzees and bonobos.

 A process of becoming more tolerant is not as simple as that of becoming more social or more collaborative, but rather one of greater social and emotional sensitivities, greater motivations to explore and to be playful, and social relationships with a more outward social focus at the potential expense of within-group collaboration.

References

- Allen, Colin, and Marc Bekoff. 2005. 'Animal Play and the Evolution of Morality: An Ethological Approach'. *Topoi. An International Review of Philosophy* 24 (2): 125–35.
- Anderson, Kay J. 2019. 'Modern Ontologies of the "More-than-Animal" Human: Provincialising Humanism for the Present Day.' In: Martin Porr and Jacqueline Matthews (eds.) Interrogating Human Origins: Decolonisation and the Deep Human Past: 56–71. Routledge.
- Axelsson, Erik, Abhirami Ratnakumar, Maja-Louise Arendt, Khurram Maqbool, Matthew T. Webster, Michele Perloski, Olof Liberg, Jon M. Arnemo, Ake Hedhammar, and Kerstin Lindblad-Toh. 2013. 'The Genomic Signature of Dog Domestication Reveals Adaptation to a Starch-Rich Diet'. *Nature* 495 (7441): 360–64.
- Bartsiokas, Antonis, and Juan Luis Arsuaga. 2020. 'Hibernation in Hominins from Atapuerca, Spain Half a Million Years Ago'. *L'Anthropologie* 124 (5): 102797.
- Boesch, Christophe, Catherine Crockford, Ilka Herbinger, Roman Wittig, Yasmin Moebius, and Emmanuelle Normand. 2008. 'Intergroup Conflicts among Chimpanzees in Taï National Park: Lethal Violence and the Female Perspective.' *American Journal of Primatology* 70 (6): 519–32.

Bradshaw, John. 2011. In Defence of Dogs. Penguin.

- Buttner, Alicia Phillips. 2016. 'Neurobiological Underpinnings of Dogs' Human-Like Social Competence: How Interactions between Stress Response Systems and Oxytocin Mediate Dogs' Social Skills.' *Neuroscience and Biobehavioral Reviews* 71 (December): 198–214.
- Chen, Frances S., Robert Kumsta, Bernadette von Dawans, Mikhail Monakhov, Richard P. Ebstein, and Markus Heinrichs. 2011. 'Common Oxytocin Receptor Gene (OXTR) Polymorphism and Social Support Interact to Reduce Stress in Humans.' *Proceedings of the National Academy of Sciences of the United States of America* 108 (50): 19937–42.
- Clay, Zanna, Takeshi Furuichi, and Frans B. M. de Waal. 2016. 'Obstacles and Catalysts to Peaceful Coexistence in Chimpanzees and Bonobos.' *Behaviour* 153 (9–11): 1293–330.
- Clay, Zanna, and Frans B. M. de Waal. 2013. 'Development of Socio-Emotional Competence in Bonobos'. *Proceedings of the National Academy of Sciences of the United States of America* 110 (45): 18121–26.

- Cook, Peter F., Ashley Prichard, Mark Spivak, and Gregory S. Berns. 2016. 'Awake Canine fMRI Predicts Dogs' Preference for Praise vs Food.' Social Cognitive and Affective Neuroscience 11 (12): 1853–62.
- Dannlowski, Udo, Harald Kugel, Dominik Grotegerd, Ronny Redlich, Nils Opel, Katharina Dohm, Dario Zaremba, et al. 2016. 'Disadvantage of Social Sensitivity: Interaction of Oxytocin Receptor Genotype and Child Maltreatment on Brain Structure'. *Biological Psychiatry* 80 (5): 398–405.
- Decety, Jean. 2015. 'The Neural Pathways, Development and Functions of Empathy.' *Current Opinion in Behavioral Sciences* 3 (Supplement C): 1–6.
- Decety, Jean, Greg J. Norman, Gary G. Berntson, and John T. Cacioppo. 2012. 'A Neurobehavioral Evolutionary Perspective on the Mechanisms Underlying Empathy.' *Progress in Neurobiology* 98 (1): 38–48.
- Dobney, K., and G. Larson. 2006. 'Genetics and Animal Domestication: New Windows on an Elusive Process'. *Journal of Zoology* 269 (2): 261–71.
- Fruth, Barbara, and Gottfried Hohmann. 2018. 'Food Sharing across Borders.' Human Nature 29 (2): 91–103.
- Fuentes, Agustín. 2017. *The Creative Spark: How Imagination Made Humans Exceptional*. Penguin.
- Furuichi, Takeshi. 2009. 'Factors Underlying Party Size Differences between Chimpanzees and Bonobos: A Review and Hypotheses for Future Study.' *Primates; Journal of Primatology* 50 (3): 197–209.
- Furuichi, Takeshi. 2011. 'Female Contributions to the Peaceful Nature of Bonobo Society.' *Evolutionary Anthropology* 20 (4): 131–42.
- Gilbert, Paul. 2015a. 'The Evolution and Social Dynamics of Compassion.' Social and Personality Psychology Compass 9 (6): 239–54.
- Gilbert, Paul. 2015b. 'An Evolutionary Approach to Emotion in Mental Health With a Focus on Affiliative Emotions.' *Emotion Review: Journal of the International Society for Research on Emotion* 7 (3): 230–37.
- Gilbert, Paul. 2021. 'Creating a Compassionate World: Addressing the Conflicts Between Sharing and Caring Versus Controlling and Holding Evolved Strategies.' *Frontiers in Psychology* 11: 3572. DOI: https://doi .org/10.3389/fpsyg.2020.582090.
- Godinho, Ricardo Miguel, Penny Spikins, and Paul O'Higgins. 2018. 'Supraorbital Morphology and Social Dynamics in Human Evolution.' *Nature Ecology & Evolution* 2 (April): 956–61.
- Grebe, Nicholas M., Annika Sharma, Sara M. Freeman, Michelle C. Palumbo, Heather B. Patisaul, Karen L. Bales, and Christine M. Drea. 2021. 'Neural

Correlates of Mating System Diversity: Oxytocin and Vasopressin Receptor Distributions in Monogamous and Non-Monogamous Eulemur.' *Scientific Reports* 11 (1): 3746.

- Gruber, Thibaud, and Zanna Clay. 2016. 'A Comparison Between Bonobos and Chimpanzees: A Review and Update.' *Evolutionary Anthropology* 25 (5): 239–52.
- Gruber, Thibaud, Zanna Clay, and Klaus Zuberbühler. 2010. 'A Comparison of Bonobo and Chimpanzee Tool Use: Evidence for a Female Bias in the Pan Lineage.' *Animal Behaviour* 80 (6): 1023–33.
- Hare, Brian. 2017. 'Survival of the Friendliest: Homo Sapiens Evolved via Selection for Prosociality.' Annual Review of Psychology 68 (January): 155–86.
- Hare, Brian, Alicia P. Melis, Vanessa Woods, Sara Hastings, and Richard Wrangham. 2007. 'Tolerance Allows Bonobos to Outperform Chimpanzees on a Cooperative Task.' *Current Biology: CB* 17 (7): 619–23.
- Hare, Brian, Victoria Wobber, and Richard Wrangham. 2012. 'The Self-Domestication Hypothesis: Evolution of Bonobo Psychology Is Due to Selection against Aggression.' *Animal Behaviour* 83 (3): 573–85.
- Hare, Brian, and Vanessa Woods. 2017. 'Cognitive Comparisons of Genus Pan Support Bonobo Self-Domestication.' In: Brian Hare and Shinya Yamamoto (eds.) *Bonobos: Unique in Mind, Brain and Behaviour*. Oxford: Oxford University Press.
- Hare, Brian, and Vanessa Woods. 2021. Survival of the Friendliest: Understanding Our Origins and Rediscovering Our Common Humanity. Random House.
- Heberlein, Marianne T. E., Dennis C. Turner, Friederike Range, and Zsófia Virányi. 2016. 'A Comparison between Wolves, Canis Lupus, and Dogs, Canis Familiaris, in Showing Behaviour towards Humans.' Animal Behaviour 122 (December): 59–66.
- Herbeck, Yu E., R. G. Gulevich, D. V. Shepeleva, and V. V. Grinevich. 2017. 'Oxytocin: Coevolution of Human and Domesticated Animals.' *Russian Journal* of *Genetics: Applied Research* 7 (3): 235–42.
- Hill, Kim R., Brian M. Wood, Jacopo Baggio, A. Magdalena Hurtado, and Robert T. Boyd. 2014. 'Hunter-Gatherer Inter-Band Interaction Rates: Implications for Cumulative Culture'. *PLoS One* 9 (7): e102806.
- Holloway, Ralph L., Shawn D. Hurst, Heather M. Garvin, P. Thomas Schoenemann, William B. Vanti, Lee R. Berger, and John Hawks. 2018. 'Endocast Morphology of Homo Naledi from the Dinaledi Chamber, South Africa.' *Proceedings of the National Academy of Sciences of the United States of America* 115 (22): 5738–43.

- Hopkins, William D., Cheryl D. Stimpson, and Chet C. Sherwood. 2017. 'Social Cognition and Brain Organization in Chimpanzees (Pan Troglodytes) and Bonobos (Pan Paniscus).' In: Brian Hare and Shinya Yamamoto (eds.) *Bonobos: Unique in Mind, Brain and Behaviour*. Oxford: Oxford University Press.
- Horowitz, Alexandra. 2011. 'Theory of Mind in Dogs? Examining Method and Concept'. *Learning & Behavior* 39 (4): 314–17.
- Issa, Habon A., Nicky Staes, Sophia Diggs-Galligan, Cheryl D. Stimpson, Annette Gendron-Fitzpatrick, Jared P. Taglialatela, Patrick R. Hof, William D. Hopkins, and Chet C. Sherwood. 2018. 'Comparison of Bonobo and Chimpanzee Brain Microstructure Reveals Differences in Socio-Emotional Circuits'. Brain Structure & Function 224 (1): 239–51.
- Johnston, Angie M., Courtney Turrin, Lyn Watson, Alyssa M. Arre, and Laurie R. Santos. 2017. 'Uncovering the Origins of Dog–Human Eye Contact: Dingoes Establish Eye Contact More than Wolves, but Less than Dogs.' *Animal Behaviour* 133 (November): 123–29.
- Jouventin, Pierre, Yves Christen, and F. Stephen Dobson. 2016. 'Altruism in Wolves Explains the Coevolution of Dogs and Humans.' *Ideas in Ecology and Evolution* 9 (1). DOI: https://doi.org/10.4033/iee.2016.9.2.n.
- Kaminski, Juliane, Michael Tomasello, Josep Call, and Juliane Bräuer. 2009. 'Domestic Dogs Are Sensitive to a Human's Perspective.' *Behaviour* 146 (7): 979–98.
- Kano, Fumihiro, Satoshi Hirata, and Josep Call. 2015. 'Social Attention in the Two Species of Pan: Bonobos Make More Eye Contact than Chimpanzees.' *PLoS One* 10 (6): e0129684.
- Kis, Anna, Melinda Bence, Gabriella Lakatos, Enikő Pergel, Borbála Turcsán, Jolanda Pluijmakers, Judit Vas, et al. 2014. 'Oxytocin Receptor Gene Polymorphisms Are Associated with Human Directed Social Behavior in Dogs (Canis Familiaris).' *PLoS One* 9 (1): e83993.
- Kis, Anna, Alin Ciobica, and József Topál. 2017. 'The Effect of Oxytocin on Human-Directed Social Behaviour in Dogs (Canis Familiaris).' *Hormones and Behavior* 94 (August): 40–52.
- Kis, Anna, Anna Hernádi, Bernadett Miklósi, Orsolya Kanizsár, and József Topál. 2017. 'The Way Dogs (Canis Familiaris) Look at Human Emotional Faces Is Modulated by Oxytocin. An Eye-Tracking Study.' Frontiers in Behavioral Neuroscience 11 (October): 210.
- Krupenye, Christopher, Jingzhi Tan, and Brian Hare. 2018. 'Bonobos Voluntarily Hand Food to Others but Not Toys or Tools.' *Proceedings. Biological*

Sciences/The Royal Society 285 (1886): 20181536. DOI: https://doi .org/10.1098/rspb.2018.1536.

- Kurdek, Lawrence A. 2008. 'Pet Dogs as Attachment Figures.' *Journal of Social and Personal Relationships* 25 (2): 247–66.
- Layton, Robert, Sean O'Hara, and Alan Bilsborough. 2012. 'Antiquity and Social Functions of Multilevel Social Organization Among Human Hunter-Gatherers.' *International Journal of Primatology* 33 (5): 1215–45.
- Lucchesi, Stefano, Leveda Cheng, Karline Janmaat, Roger Mundry, Anne Pisor, and Martin Surbeck. 2020. 'Beyond the Group: How Food, Mates, and Group Size Influence Intergroup Encounters in Wild Bonobos.' *Behavioral Ecology: Official Journal of the International Society for Behavioral Ecology* 31 (2): 519–32.
- MacLean, Evan L. 2016. 'Unraveling the Evolution of Uniquely Human Cognition'. Proceedings of the National Academy of Sciences of the United States of America 113 (23): 6348–54.
- MacLean, Evan L., Esther Herrmann, Sunil Suchindran, and Brian Hare. 2017. 'Individual Differences in Cooperative Communicative Skills Are More Similar between Dogs and Humans than Chimpanzees' *Animal Behaviour* 126 (Supplement C): 41–51.
- Marshall-Pescini, Sarah, Simona Cafazzo, Zsófia Virányi, and Friederike Range. 2017. 'Integrating Social Ecology in Explanations of Wolf–Dog Behavioral Differences.' *Current Opinion in Behavioral Sciences* 16 (August): 80–86.
- Marshall-Pescini, Sarah, Jonas F. L. Schwarz, Inga Kostelnik, Zsófia Virányi, and Friederike Range. 2017. 'Importance of a Species' Socioecology: Wolves Outperform Dogs in a Conspecific Cooperation Task.' *Proceedings* of the National Academy of Sciences of the United States of America 114 (44): 11793–98.
- Miklósi, Ádam. 2014. *Dog Behaviour, Evolution, and Cognition*. Oxford: Oxford University Press.
- Miklósi, Adám, Enikő Kubinyi, József Topál, Márta Gácsi, Zsófia Virányi, and Vilmos Csányi. 2003. 'A Simple Reason for a Big Difference: Wolves Do Not Look Back at Humans, but Dogs Do.' *Current Biology: CB* 13 (9): 763–66.
- Miller, Suzanne C., Cathy C. Kennedy, Dale C. DeVoe, Matthew Hickey, Tracy Nelson, and Lori Kogan. 2009. 'An Examination of Changes in Oxytocin Levels in Men and Women Before and After Interaction With a Bonded Dog.' *Anthrozoös* 22 (1): 31–42.
- Montoya, Estrella R., David Terburg, Peter A. Bos, and Jack van Honk. 2012. 'Testosterone, Cortisol, and Serotonin as Key Regulators of Social

Aggression: A Review and Theoretical Perspective'. *Motivation and Emotion* 36 (1): 65–73.

- Nagasawa, Miho, Shouhei Mitsui, Shiori En, Nobuyo Ohtani, Mitsuaki Ohta, Yasuo Sakuma, Tatsushi Onaka, Kazutaka Mogi, and Takefumi Kikusui. 2015. 'Social Evolution. Oxytocin-Gaze Positive Loop and the Coevolution of Human-Dog Bonds.' *Science* 348 (6232): 333–36.
- Nowell, April. 2016. 'Childhood, Play and the Evolution of Cultural Capacity in Neanderthals and Modern Humans.' In: Miriam N. Haidle, Nicholas J. Conard, and Michael Bolus (eds.) *The Nature of Culture. Vertebrate Paleobiology and Paleoanthropology*: 87–97. Springer. DOI: https://doi .org/10.1007/978-94-017-7426-0_9.
- Orr, David. 2015. 'The Most Misread Poem in America.' *The Paris Review*, 11 September. Available at: https://www.theparisreview.org/blog/2015/09/11 /the-most-misread-poem-in-america. Accessed 01/06/21.
- Palagi, Elisabetta, Giada Cordoni, Elisa Demuru, and Marc Bekoff. 2016. 'Fair Play and Its Connection with Social Tolerance, Reciprocity and the Ethology of Peace.' *Behaviour* 153 (9–11): 1195–216.
- Pal, Sunil Kumar. 2003. 'Reproductive Behaviour of Free-Ranging Rural Dogs in West Bengal, India.' *Acta Theriologica* 48 (2): 271–81.
- Pandit, Sagar A., Gauri R. Pradhan, Hennadii Balashov, and Carel P. Van Schaik. 2016. 'The Conditions Favoring Between-Community Raiding in Chimpanzees, Bonobos, and Human Foragers.' *Human Nature* 27 (2): 141–59.
- Ponce de León, M. S., and C. P. E. Zollikofer. 2006. 'Neanderthals and Modern Humans — Chimps and Bonobos: Similarities and Differences in Development and Evolution.' In: Jean-Jacques Hublin, Katerina Harvati, and Terry Harrison (eds.) *Neanderthals Revisited: New Approaches and Perspectives*: 71–88. Dordrecht: Springer.
- Porr, Martin, and Jacqueline M. Matthews. 2017. 'Post-Colonialism, Human Origins and the Paradox of Modernity.' *Antiquity* 91 (358): 1058–68.
- Porr, Martin, and Jacqueline M. Matthews. 2019. 'Interrogating and Decolonising the Deep Human Past.' In: Martin Porr and Jacqueline Matthews (eds.) *Interrogating Human Origins Decolonisation and the Deep Human Past*: 3–32. Routledge.
- Raia, Pasquale, Alessandro Mondanaro, Marina Melchionna, Mirko Di Febbraro, Josè A. F. Diniz-Filho, Thiago F. Rangel, Philip B. Holden, et al. 2020. 'Past Extinctions of Homo Species Coincided with Increased Vulnerability to Climatic Change.' One Earth 3 (4): 480–90.

- Raghanti, Mary Ann. 2019. 'Domesticated Species: It Takes One to Know One'. Proceedings of the National Academy of Sciences of the United States of America 116 (29): 14401–403.
- Romero, Teresa, Marie Ito, Atsuko Saito, and Toshikazu Hasegawa. 2014. 'Social Modulation of Contagious Yawning in Wolves'. *PLoS One* 9 (8): e105963.
- Saetre, Peter, Julia Lindberg, Jennifer A. Leonard, Kerstin Olsson, Ulf Pettersson, Hans Ellegren, Tomas F. Bergström, Carles Vilà, and Elena Jazin. 2004. 'From Wild Wolf to Domestic Dog: Gene Expression Changes in the Brain.' *Brain Research. Molecular Brain Research* 126 (2): 198–206.
- Sakamaki, Tetsuya, Isabel Behncke, Marion Laporte, Mbangi Mulavwa, Heungjin Ryu, Hiroyuki Takemoto, Nahoko Tokuyama, Shinya Yamamoto, and Takeshi Furuichi. 2015. 'Intergroup Transfer of Females and Social Relationships Between Immigrants and Residents in Bonobo (Pan Paniscus) Societies.' In: Takeshi Furuichi, Juichi Yamagiwa, and Filippo Aureli (eds.) Dispersing Primate Females: Life History and Social Strategies in Male-Philopatric Species: 127–64. Tokyo: Springer.
- Sakamaki, Tetsuya, Heungjin Ryu, Kazuya Toda, Nahoko Tokuyama, and Takeshi Furuichi. 2018. 'Increased Frequency of Intergroup Encounters in Wild Bonobos (Pan Paniscus) Around the Yearly Peak in Fruit Abundance at Wamba.' International Journal of Primatology 39 (4): 685–704.
- Sapolsky, Robert M. 2017. *Behave: The Biology of Humans at Our Best and Worst*. New York: Penguin.
- Serpell, James. 2016. The Domestic Dog. Cambridge University Press.
- Sherwood, Chet C., and Aida Gómez-Robles. 2017. 'Brain Plasticity and Human Evolution.' *Annual Review of Anthropology* 46: 399–419.
- Shuldiner, Emily, Ilana Janowitz Koch, Rebecca Y. Kartzinel, Andrew Hogan, Lauren Brubaker, Shelby Wanser, Daniel Stahler, et al. 2017. 'Structural Variants in Genes Associated with Human Williams-Beuren Syndrome Underlie Stereotypical Hypersociability in Domestic Dogs.' *Science Advances* 3 (7): e1700398.
- Spikins, Penny, Jennifer French, Seren John-Wood and Calvin Dytham. 2021. 'Theoretical and Methodological Approaches to Ecological Changes, Social Behaviour and Human Intergroup Tolerance 300,000 to 30,000 Bp.' Journal of Archaeological Method and Theory 28: 53–75.
- Staes, Nicky, Jeroen B. Smaers, Amanda E. Kunkle, William D. Hopkins, Brenda J. Bradley, and Chet C. Sherwood. 2019. 'Evolutionary Divergence

of Neuroanatomical Organization and Related Genes in Chimpanzees and Bonobos.' *Cortex* 118: 154–64.

- Stimpson, Cheryl D., Nicole Barger, Jared P. Taglialatela, Annette Gendron-Fitzpatrick, Patrick R. Hof, William D. Hopkins, and Chet C. Sherwood. 2016. 'Differential Serotonergic Innervation of the Amygdala in Bonobos and Chimpanzees'. Social Cognitive and Affective Neuroscience 11 (3): 413–22.
- Tan, J., and B. Hare. 2017. 'Prosociality among Non-Kin in Bonobos and Chimpanzees Compared.' In: Brian Hare and Shinya Yamamoto (eds.) *Bonobos: Unique in Mind, Brain and Behaviour.* Oxford: Oxford University Press.
- Tan, Jingzhi, Dan Ariely, and Brian Hare. 2017. 'Bonobos Respond Prosocially toward Members of Other Groups.' *Scientific Reports* 7 (1): 14733.
- Tan, Jingzhi, and Brian Hare. 2013. 'Bonobos Share with Strangers'. *PLoS One* 8 (1): e51922.
- Theofanopoulou, Constantina, Alejandro Andirko, Cedric Boeckx and Eric D. Jarvis. 2018. 'Oxytocin and Vasopressin Receptor Variants as a Window onto the Evolution of Human Prosociality.' *bioRxiv*. DOI: http://dx.doi.org /10.1101/460584.
- Theofanopoulou, Constantina, Simone Gastaldon, Thomas O'Rourke, Bridget D. Samuels, Pedro Tiago Martins, Francesco Delogu, Saleh Alamri, and Cedric Boeckx. 2017. 'Self-Domestication in Homo Sapiens: Insights from Comparative Genomics.' *PLoS One* 12 (10): e0185306.
- Thielke, Lauren E., and Monique A. R. Udell. 2017. 'The Role of Oxytocin in Relationships between Dogs and Humans and Potential Applications for the Treatment of Separation Anxiety in Dogs.' *Biological Reviews of the Cambridge Philosophical Society* 92 (1): 378–88.
- Thomas, James, and Simon Kirby. 2018. 'Self Domestication and the Evolution of Language.' *Biology & Philosophy* 33 (9). https://doi.org/10.1007 /s10539-018-9612-8.
- Topál, József, Márta Gácsi, Ádám Miklósi, Zsófia Virányi, Enikő Kubinyi, and Vilmos Csányi. 2005. 'Attachment to Humans: A Comparative Study on Hand-Reared Wolves and Differently Socialized Dog Puppies.' Animal Behaviour 70 (6): 1367–75.
- Trut, Lyudmila, Irina Oskina, and Anastasiya Kharlamova. 2009. 'Animal Evolution during Domestication: The Domesticated Fox as a Model.' *BioEssays: News and Reviews in Molecular, Cellular and Developmental Biology* 31 (3): 349–60.

- Udell, Monique A. R. 2015. 'When Dogs Look Back: Inhibition of Independent Problem-Solving Behaviour in Domestic Dogs (Canis Lupus Familiaris) Compared with Wolves (Canis Lupus).' *Biology Letters* 11 (9): 20150489.
- Udell, Monique A. R., Nicole R. Dorey, and Clive D. L. Wynne. 2008. 'Wolves Outperform Dogs in Following Human Social Cues.' *Animal Behaviour* 76 (6): 1767–73.
- Udell, Monique A. R., Nicole R. Dorey, and Clive D. L. Wynne. 2011. 'Can Your Dog Read Your Mind? Understanding the Causes of Canine Perspective Taking.' *Learning & Behavior* 39 (4): 289–302.
- Warneken, Felix. 2018. 'How Children Solve the Two Challenges of Cooperation.' Annual Review of Psychology 69: 205–29.
- Wilkins, Adam S., Richard W. Wrangham, and W. Tecumseh Fitch. 2014. 'The "Domestication Syndrome" in Mammals: A Unified Explanation Based on Neural Crest Cell Behavior and Genetics: *Genetics* 197 (3): 795–808.
- Wilson, Michael L., Christophe Boesch, Barbara Fruth, Takeshi Furuichi, Ian C. Gilby, Chie Hashimoto, Catherine L. Hobaiter, et al. 2014. 'Lethal Aggression in Pan Is Better Explained by Adaptive Strategies than Human Impacts.' *Nature* 513 (7518): 414–17.
- Wobber, Victoria, Brian Hare, Susan Lipson, Richard Wrangham, and Peter Ellison. 2013. 'Different Ontogenetic Patterns of Testosterone Production Reflect Divergent Male Reproductive Strategies in Chimpanzees and Bonobos'. Physiology & Behavior 116–117 (May): 44–53.
- Wobber, Victoria, Brian Hare, Jean Maboto, Susan Lipson, Richard Wrangham, and Peter T. Ellison. 2010. 'Differential Changes in Steroid Hormones before Competition in Bonobos and Chimpanzees.' *Proceedings of the National Academy of Sciences of the United States of America* 107 (28): 12457–62.
- Wobber, Victoria, Richard Wrangham, and Brian Hare. 2010. 'Bonobos Exhibit Delayed Development of Social Behavior and Cognition Relative to Chimpanzees.' *Current Biology: CB* 20 (3): 226–30.
- Wrangham, Richard. 2019. The Goodness Paradox: The Strange Relationship Between Virtue and Violence in Human Evolution. Pantheon.
- Zimbardo, P. 2011. *The Lucifer Effect: How Good People Turn Evil*. Random House.

CHAPTER 9

Reframing Neanderthals

Abstract

Neanderthals have occupied a rather problematic position in our evolutionary history for many years. Neanderthals and modern humans share fundamental features of humanity, such as care for the vulnerable, yet differences in their use of symbolism, adoption of innovations and intergroup relationships have been hard to explain. Evidence suggests that Neanderthals lived in small living groups with only rare connections to outsiders and high levels of inbreeding, whilst modern human populations from their first arrival in Europe were highly interconnected and maintained connections between communities stretching over large regions. It has been tempting to interpret these differences in terms of an inferior social or intellectual cognition in Neanderthals. Subtle differences in emotional dispositions may, however, be a better explanation. A more inwardly focused or close-knit nature of Neanderthal communities, and a more outwardly focused or approachable nature of modern humans, can explain previously enigmatic elements of their archaeological record without recourse to ideas of progression or advancement

(Abstract continued on next page)

How to cite this book chapter:

Spikins, P., 2022. *Hidden Depths: the origins of human connection*. Pp. 387–431. York: White Rose University Press. DOI: https://doi.org/10.22599/HiddenDepths.j. License: CC BY-NC 4.0

(Abstract continued from previous page)

Our understanding of Neanderthals as displaying subtly different emotional dispositions gives us an opportunity to think about human evolution differently. Rather than a ladder, or even a braided stream, here we argue that our evolutionary past is better conceptualised as a series of branching pathways which sometimes rejoin and sometimes follow different directions. Allowing past hominins to be different but equal opens up new lines of interpretation, as well as challenging us to understand that there is more than one way to be human.



Figure 9.1: Recent reconstruction of a Neanderthal woman. Neanderthals were no less human, yet their physical and behavioural distinctions challenge our understanding of our relationship to these close cousins. Neanderthal Saint-Césaire © Sculpture: Elisabeth Daynes/Photo: S. Entressangle. Used with permission.

Introduction

The role of Neanderthals in our evolutionary story has a long and chequered history from their first recognition (see Figure 9.1). In 1864, when William King considered the status of a Neanderthal cranium that had been discovered only a few years earlier in the Neander valley in Germany, he was challenged by its unusual appearance. Despite being essentially human-like and possessing a large brain, it was clear that this individual was distinctly robust, with a large brow ridge and notably long and low brain case (Figure 9.2). Here was a human, or human-like, being that was disturbingly different. In typical Victorian style, he concluded that this difference must relate to some inferiority on a perceived ladder of human progression. Furthermore, he decided that this being simply must have had an animal, rather than human, nature. He concluded:

Considering that the Neanderthal skull is eminently simial, both in its general and particular characters, I feel myself constrained to believe that the thoughts and desires which once dwelt within it never soared beyond those of a brute. (King 1864: 96)



Figure 9.2: The cranium (known as Neanderthal 1) from the Neander valley that was derided as brutish by William King in 1864. Image of cast. Gunnar Creutz, CCBY-SA4.0, viaWikimediaCommons:https://commons.wikimedia .org/wiki/File:Homo_neanderthalensis_(cast_of_Neanderthal_1_skull cap)_at_G%C3%B6teborgs_Naturhistoriska_Museum_8790.jpg.

We may be alarmed by this ready assumption of brutishness to any different-looking human. However, for more than a century, the unfamiliar appearance of Neanderthals, coupled with pervasive ideas that our own species rose above others through some innate superiority, naturally led to Neanderthals being portrayed as lumbering and brutish (Madison 2020; McCluskey 2016; Peeters and Zwart 2020). Even as their close-relatedness to our own species became clear (to the point where we might at most consider them a subspecies), this relatedness often made them too close for comfort, leading to continued derision both in public portrayals as well as academic interpretations. The term 'Neanderthal' itself even became an insult, implying an aggressive and primitive nature.

Attitudes have changed over the last decade. New evidence for Neanderthal care for illness and injury, the production of art and mortuary practices have elevated our attitudes to the capacities of our nearest evolutionary cousins, whilst evidence for interbreeding and a contribution of Neanderthal DNA to our modern genome has made us increasingly uncomfortable about negative portrayals of people who are now seen as close family (Sykes 2020).

Neanderthals remain a challenge to approach and interpret, even within a more modern framework. Even though there has been notable interbreeding with our own species, so-called 'modern' humans (Hajdinjak et al. 2021; Lalueza-Fox 2021), Neanderthals have followed a largely different path to that of our own species for most of the last half a million years. They seem to have benefited from physical adaptations to their particular environments and ecology that are notably different, such as increased levels of brown fat (Sazzini et al. 2014) and adaptations to a high protein diet (Ben-Dor et al. 2016), and seem to have been better suited to short sprints rather than running for long periods (Higgins and Ruff 2011). They may even have undergone something similar to hibernation to escape resource shortages in winter months (Bartsiokas and Arsuaga 2020). Their brains also developed differently (Gunz et al. 2010). As well as evident robusticity and the presence of a notable brow ridge and different cranial shape (see Figure 9.3), Neanderthals show notable differences in adult visual cortex (Pearce, Stringer, and Dunbar 2013), parietal lobes (Pereira-Pedro et al. 2020) and cerebellum (Kochiyama et al. 2018). The archaeological record shows differences in technology and in symbolism, and most particularly in patterns of mobility, interaction and innovation (Spikins, Hitchens, and Neeham 2017).



Figure 9.3: Neanderthal (right) and modern human crania (left), showing distinctive differences in cranial shape, robusticity, and presence/absence of a brow ridge. Hairymuseummatt (original photo), DrMikeBaxter (derivative work), CC BY-SA 2.0, via Wikimedia Commons: https://commons .wikimedia.org/wiki/File:Sapiens_neanderthal_comparison_en_black background.png.

In trying to explain why the material evidence for Neanderthal behaviour is different from that of the modern humans who replaced them, our attention has traditionally tended to focus on Neanderthal thinking skills. Particular attention has been paid to areas of Neanderthal cognition that might be seen as inferior to that of modern humans, in keeping with our assumption that our species ought to be cleverer than any others. Certainly, there is some evidence that Neanderthal thought and perception were different. There are a number of regions of modern human brains that seem to demonstrate potentially important differences from theirs (Bruner 2021). Differences in the parietal cortex may influence technical and visual cognition (Pereira-Pedro et al. 2020), for example, differences in the cerebellum may be significant in organisational skills (Kochiyama et al. 2018), and there may even be differences in body cognition (Bruner and Gleeson 2019). The idea that any differences, no matter how subtle, should imply human cognitive superiority seems somehow unsatisfactory, however (Hoffmann et al. 2018; Langbroek 2012; Zilhão 2014). Moreover, there tends to be little attempt to focus on where areas of Neanderthal cognition might have been superior. If we start by assuming that, in terms of their thinking skills, Neanderthals occupied a lower rung of an evolutionary ladder than modern humans, we tend to find what we are looking for. We then ascribe behavioural differences to their supposedly inferior thought.

The only alternative to a view of Neanderthals as necessarily inferior has tended to be portrayals and interpretations of Neanderthals as the same as our own species. Certainly, Neanderthals are no less human. Nonetheless, seeing Neanderthals as *the same* is, perhaps, too easy a solution to the challenge of approaching differences without assumptions of superiority and inferiority. Even a recent tendency to move away from an evolutionary model of a ladder by thinking of human evolution as a braided stream with different species of humans all going in the same direction, is far from perfect as it fails to allow for different evolutionary directions. No one likes to be seen as inferior, but equally we might doubt if any Neanderthal meeting a modern human would want to be seen as *just the same*.

The problem of how to approach and understand differences we see in past species who lived contemporaneously with each other, without imposing concepts of progression, has become even more pressing in recent years. Evidence has revealed that the relatively recent evolutionary past, and particularly the period between 300,000 and 30,000 years ago, was one in which there were a wealth of different human species, from those who were robust, such as the Denisovans and Neanderthals, to the tiny *Homo floresiensis* or *Homo luzonensis* or small-brained hominins such as *Homo naledi*, many of which lived in similar regions at the same time. It is far too easy to find ourselves assuming that our ancestors, the taller and more gracile forms amongst these unusual creatures, were better in every way, simply because we see ourselves as 'the survivors' of this remarkable proliferation of forms. The real story of what happens is likely to be far more complex.

Considering emotional dispositions may provide some insights. It may be possible to find explanations for differences in behaviours which do not depend on inferring that Neanderthals possessed an inferior cognitive capacity.

Different types of 'social'

Can contrasts in emotional dispositions between closely related species today help us reframe differences between Neanderthals and our own species?

We have seen how there can be subtle but important contrasts between guite closely related species that do not clearly divide into ideas of better or worse (Chapter 8). Contrasts between wolves and dogs, and those between chimpanzees and bonobos, are particularly relevant. In contrast to free-ranging dogs, wolves are much more willing to share food amongst the group and to collaborate in care of offspring, as well as to hunt collaboratively, for example. Free-ranging dogs, in contrast, rarely share or collaborate in offspring care, and the extent to which they collaborate in hunting is very limited. Yet, before we simply see wolves as more social or more collaborative, we must at the same time recognise that free-ranging dogs are far more open to external connections, and form packs of unrelated individuals that contrast with the largely kin groups we see in wolves. There seems to be a certain inward focus to wolf pack social relationships that contrasts with the outward focus we see in free-ranging dogs, and neither can simply be described as more social or more collaborative than the other. Different contrasts, which share some similarities, can also be drawn between chimpanzees and bonobos. Chimpanzees are far more effective collaborative hunters, and more prolific users of a wider variety of tools than bonobos. They cannot be seen as either more collaborative or more intelligent, however. Bonobos take a more outward focus to their community social relationships, and have a more intuitive emotional response to others within their communities.

These *differently social* distinctions are apparent between many closely related species. As we have seen in Chapter 8, African wild dogs and grey wolves seem very similar and are both highly collaborative, yet communicate their intentions in markedly different ways. We should not be surprised to find something similar to these subtle but important differences in types of social collaboration or communication when we consider differences between some closely related human species. Ideas that any one species is *superior* to a close relation – more collaborative, more social or more intelligent – tend to be over simplistic.

Different evolutionary branches bring differing advantages and disadvantages depending on context, and also bring compromises. Changes in emotional disposition are no different. Animals that become more externally socially tolerant, both under direct human influence and in the wild, show a greater social sensitivity and openness to new experiences (and, as we have seen, dogs have a longer period of openness to new experience as puppies than do wolves). However, social sensitivity brings with it a certain neediness. Whilst wolves famously 'don't look back' to their fellows or plead for support, and tend to solve problems independently, dogs immediately seek support, particularly from people, and look to others to how they should behave. Bonobos both reach out to help others much more willingly than chimpanzees do, and also seem to need and reach for closeness and affection more often. We cannot simply describe these different types of social behaviour as inferior or superior, or more or less complex. They are social behaviours that suit different contexts, and come along with compromises.

A better understanding of potential differences in emotional dispositions affecting social tolerance, social sensitivity and emotional vulnerability, as differences that cannot easily be placed within a ladder of progression, may help us understand different behaviours between different human species.

Contrasts seen when comparing closely related species	Comparing wolves and dogs	Comparing chimpanzees and bonobos
Differing inward and outward focus to social relationships	Evident	Evident
Differing levels of group collaboration (hunting, sharing food, offspring care)	Evident	Evident
Differing willingness to include outsiders	Evident	Evident
Differing social sensitivity/ vulnerability	Evident	Evident
Differing individual independence	Evident	Unconfirmed
Differing facial expressivity	Evident	Unconfirmed

Here, we focus on how insights from understanding different pathways in emotional dispositions may help us to understand archaeological

Table 9.1: Key contrasts in emotional dispositions and behaviours between closely related social species (discussed in more detail in Chapter 8), often simplified into a generalisation 'wild' versus 'tame'.

evidence for contrasting patterns of social behaviour between communities of Neanderthals and those of modern humans in Europe. We suggest that Neanderthals are best seen as differently emotional, and differently social. These differences, rather than some inferior cognition, can explain the differing structure of their communities, and different behaviours seen in the archaeological evidence.

Archaeological evidence for contrasting patterns of intergroup connection between Neanderthals and modern humans in Europe

Background

It is easy to forget that Neanderthals were a highly successful hominin. They lived in Europe from around 300,000 years ago, and descended from earlier species that had been living in the region since at least 1 million years ago. Whilst there were early incursions of so-called 'modern' humans from Africa into Europe (such as over 200,000 years ago in Greece; Harvati et al. 2019), their sustained occupation of the region has been quite recent, largely taking place after 40,000 years ago. Yet, after several thousand years of overlap and interbreeding, modern humans eventually occupied all of Europe and displaced Neanderthals.

The similarities between these two populations far exceed any distinctions. As we have seen in Chapter 2, Neanderthal communities were highly collaborative, showing strong altruistic motivations within their own groups, being willing to care for others for extended periods, and to risk their lives to bring back food (Spikins et al. 2018). Neanderthals, like modern humans, were very intelligent, highly socially complex beings who cared deeply for those around them. Both Neanderthal and modern humans share large brains, capacities for social complexity, learning and altruism. Furthermore, any genetic dividing line is far from clear cut, with a notable contribution of Neanderthal DNA to modern European and Asian populations, for example (Sankararaman et al. 2016). Many of the traditional interpretations of Neanderthals, which portrayed them as having inferior intelligence or being inferior in other ways, such as in their symbolic capacities, have eroded over recent years (Hoffmann et al. 2018; Langbroek 2012; Zilhão 2014).

Remaining distinctions, which are difficult to explain, are seen in patterns in the structure of Neanderthal and modern human social networks, social groups and communities. Explanations for these differences have tended to focus on the concept that Neanderthals were socially or cognitively less competent (see Pearce 2013). Insights into differing emotional dispositions between closely related species may provide alternative explanations.

Neanderthal community relationships

Like all members of the genus *Homo* (discussed in Part 1), Neanderthals were social beings, living in groups and thriving on emotional connection. When it came to contacts outside of family and living groups, it is clear that Neanderthal families did not live in isolated social bubbles. It seems reasonable to talk of Neanderthal communities, stretching beyond the confines of a single local living group (Sykes 2012). Similar artefacts found across large regions demonstrate that Neanderthals within some regions had a shared understanding of how certain things should be made. Regional styles are identified in Middle Palaeolithic lithic technology, for example (Ruebens 2013), as well in mortuary practices (Pettitt 2010). Individuals must have moved between groups at certain times.

Nonetheless, though there were some connections between Neanderthal groups, the scale of everyday social life seems to be small. Living groups seem to have been largely small and kin-based. At El Sidrón, in northern Spain, the skeletal remains of several individuals who were presumably a single group, victims of an unfortunate rock fall, were recovered. The group consisted of 13 Neanderthals: seven adults, three adolescents, two juveniles and one infant, of whom three of the adults were brothers, whilst the adult females were unrelated (Lalueza-Fox et al. 2011; Ríos et al. 2019). Intrasite spatial patterns also suggest that a small group of this size may have been typical (Spikins, Hitchens, and Needham 2017).

Archaeological evidence also suggests that interactions *between* groups, whilst they must have occurred occasionally to maintain mating networks, were infrequent. In many regions, raw materials used for making flint tools are moving only within the expected 'home range' (the area in which any single group might have travelled to find enough food). For example, raw

materials within sites in the Southern Massif Central in France come predominantly from within the region itself, suggesting that there was little travel beyond this region (Fernandes, Raynal, and Moncel 2008). Raw materials for flint tools typically come from the most local source possible in this region – such as within five kilometres (Fernandes, Raynal, and Moncel 2008), with even only 20 kilometres away being exceptional.

Moncel commented:

The data suggest highly mobile human groups, travelling in small territories on plateaus and valleys, along the Rhône corridor for daily subsistence. There is no evidence of human travel into the Massif Central Mountains to the west to collect raw materials; in fact any geographical obstacle appears to have stopped human movements along the south-eastern border of the Massif Central. (2011: 261)

This is not unusual for many European Middle Palaeolithic sites, such as in northern Italy (Spinapolice 2012) and the Swabian Alb (Conard, Bolus, and Münzel 2012), where raw materials predominantly come from within 10 kilometres. Across the whole of Europe, raw material movements are commonly small-scale, with those of more than 100 kilometres being exceptional (Féblot-Augustins 1993; Féblot-Augustins 1999; Féblot-Augustins 2009).

Raw materials are *sometimes* transported in a notable quantity from beyond what might be a typical home range. However, this only seems to occur where it seems to be a matter of necessity. In southern Italy, for example, the majority of flint raw material used in some of the sites in the Salento region comes from about 100–150 kilometres to the north. However, in this case, local raw materials are particularly poor quality and would have been difficult to use (Spinapolice 2012). Regular movements between home ranges may have been possible when required, without necessarily *being a welcome pleasure*.

There are frequent instances where a few examples of distant materials are recovered from Middle Palaeolithic sites, providing evidence of intergroup interactions or movements. For example, at Lezetxiki, in northern Spain, a marine shell that had travelled over 500 kilometres was recovered from Middle Palaeolithic deposits dating to 55,000–48,000bp (Arrizabalaga 2009), seemingly as a 'one off' transport (Spikins, Hitchens, and Needham 2017). A few well-used artefacts found at Cap Grand in south-west France had travelled over 400 kilometres (Slimak and Giraud 2007). Furthermore, flint from distant raw material outcrops has been found in certain Middle Palaeolithic assemblages at Amud cave in Israel, even though there seems to be no systematic exploitation of these raw materials (Ekshtain et al. 2017: 207). However, these occasional longer-distance movements fit within what we expect through *personal transport* (Kuhn 2012), that is, tools or raw materials that someone took with them, perhaps over a long period of time, and which ended up moving a longer distance from the source. The evidence for longer-distance movements outside of a group's typical range are consistent with what we might expect when external social connections were not common (Djindjian 2012). Such movements are not at all surprising, potentially occurring within mating networks and perhaps only as frequently, as we see in other social animals such as chimpanzees or bonobos. What we lack is any good evidence for *frequent* social interaction between groups.

There even seems to be marked constraints on significant movements across different home ranges in some regions. In the Middle Palaeolithic of the Levant, detailed studies of the transport of flint materials to the site of 'Ein Qashish suggest potential borders between groups where resources remain unexploited (Ekshtain et al. 2014; Ekshtain et al. 2017; Hovers 2018). This 'gap' in raw material procurement regions between what were probably neighbouring home ranges of different Neanderthal groups suggests that separate groups largely kept to the 'their side' of the border.

Genetic evidence adds to this picture of restricted intergroup movement. At El Sidrón, intergroup movements, such as they were, may have been constrained to a patrilocal pattern in which related males stayed in the group and females moved at maturity (Lalueza-Fox et al. 2011; Ríos et al. 2019). Other genetic evidence from the Altai Mountains in Siberia also supports the notion of females moving between groups whilst males stayed within their local group (Gibbons 2021). This would suggest that it was females who were creating patterns of long-distance transport, and maintaining cultural contacts. There is little to no archaeological evidence for sustained gatherings of communities any larger than local family or living groups (Spikins, Hitchens, and Needham 2017). Limited social connections are also associated with high levels of inbreeding. Half-sibling matings were common in the ancestry of the Altai individual (Prüfer et al. 2014),

for example. Moreover, levels of developmental abnormalities, such as cleft palate at El Sidrón (Ríos et al. 2015), are higher than those typically seen in social primates (Trinkaus 2018), and may even have been a contributing factor to Neanderthal demise (Ríos et al. 2019).

A rather close-knit focus to Neanderthal social life may explain characteristics of their art. Neanderthals were clearly capable of symbolism, creating a range of symbolic material culture, from using decorative eagle features (Finlayson et al. 2012; Peresani et al. 2011) to cave art engravings (Rodríguez-Vidal et al. 2014). We see, as well, paintings and hand prints (Aubert, Brumm, and Huntley 2018; Hoffmann et al. 2018), incised and painted shells (Peresani et al. 2013) and even a facial representation (Marguet and Lorblanchet 2003), many of which clearly predate the arrival of moderns who cannot simply have been the inspiration for such creativity. Pigment use dates back to at least 200,000 years ago and is widespread, probably as a form of body decoration (Roebroeks et al. 2012), as do mortuary practices (Majkić et al. 2017; Pettitt 2011). However, Neanderthal art and symbolism is locally distinctive and there is not one but many varied forms of personal expression (see Figures 9.3 (Radovčić et al. 2015) and 9.4 (Rodríguez-Vidal et al. 2014)). In many cases, each example is entirely unique. It seems likely that the scale of Neanderthal social relationships had an impact on their style of cultural interactions, leading to a certain independence of local art styles rather than shared regional norms of expression.

Modern human communities replacing Neanderthals in Europe were similar to them in many ways, including finely tuned exploitation of their environments, care for the ill and injured, complex cultures and sophisticated technologies. However, their community connections were distinctly different in scale.

Modern human communities

We should be cautious of oversimplifying these different populations, particularly given variability in both Neanderthal and modern human occupation over vast realms of time and space. Nonetheless, it seems that the social lives of modern humans in Europe were distinctively different from those of Neanderthals in certain important characteristics.

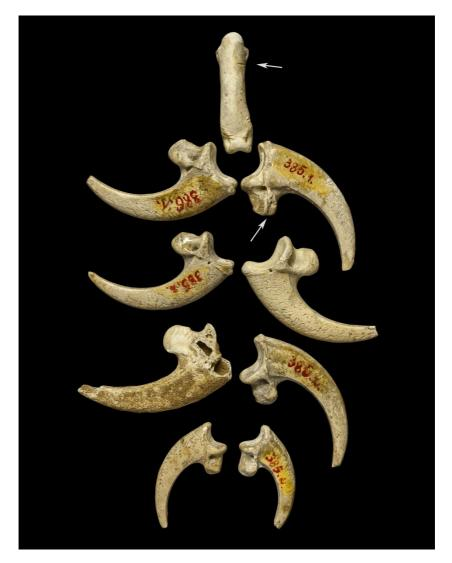


Figure 9.4: White-tailed eagle talons from the Krapina, dating to approximately 130,000 years ago. These talons are particularly significant as they seem to have been worn suspended as jewellery. Radovčić, Sršen, Radovčić, and Frayer. 2015. 'Evidence for Neandertal Jewelry: Modified White-Tailed Eagle Claws at Krapina.' PLoS ONE 10 (3): e0119802. DOI: https://dx.doi.org/10.1371/journal.pone.0119802. Luka Mjeda, Zagreb, CC BY 4.0, via Wikimedia Commons: https://commons.wikimedia.org/wiki /File:Neandertal_Jewelry_(from_PLoS).jpg.




Figure 9.5: Neanderthal engraving in cross hatch shape found in Gorham's Cave, Gibraltar. AquilaGib (Stewart Finlayson, Gibraltar Museum), CC BY-SA 4.0, via Wikimedia Commons: https://commons.wikimedia.org /wiki/File:Neanderthal_Engraving_(Gorham%27s_Cave_Gibraltar).jpg.

From the first arrival of Upper Palaeolithic populations into and across Europe, their community relationships seem to be markedly different from those of the Neanderthals (see Table 9.1). They spread remarkably quickly into the region then occupied by Neanderthals around 40,000 years ago (Hoffecker 2009), soon reaching regions as far flung from their eastern entry through the Levant as southern Spain (Cortés-Sánchez et al. 2019) and Siberia (Douka et al. 2019). It is tempting to conclude that these populations were simply cleverer than previous ones, or more adaptable, but that many dispersals also failed, or were so risky as to be irrational rather than clever, argues that other distinctions were important. New motivations, and new types of social connection, are likely to have played an important role in motivations for this new level of mobility (see Spikins 2015).

The movements of raw materials and spread of art and personal ornamentation suggest that new large-scale alliances appeared guickly. From the very start of the occupation, identical Aurignacian beads were found over large regions and were transported across large distances along networks (Pettitt 2014; Vanhaeren and d'Errico 2006), for example. Marine shells commonly travelled over 200 kilometres, and some travelled over 1,000 kilometres. Unusual examples even include those that are made of human teeth, and are much worn, suggesting a close relationship with someone was being marked out and remembered (Spikins 2015a; White 2007). Large regions sharing similar styles of beads, and with transfers of beads across them, also suggest that people were re-enforcing a concept of 'us' that included whole communities (Vanhaeren and d'Errico 2006), much like those seen in huntergatherer ethnic communities today (Layton, O'Hara, and Bilsborough 2012). Indirect procurement, i.e. the deliberate travel over some distance typically outside of the home range in order to pick up raw materials for later use, or exchange of materials between groups, appears to have been common (Tomasso and Porraz 2016). Raw materials are typically brought from outside the area of a typical home range, with the transport of materials over 100 kilometres being common (Féblot-Augustins 2009). In some Gravettian sites, for example, more than 50% of the raw material comes from over 100 kilometres (Féblot-Augustins 2009). A drawing of a seal on a shale plaguette from the Late Magdalenian at Andernach-Martinsburg, found with marine shells and a whale bone fragment, over 1,000 kilometres from the coast, was probably made by an individual who had travelled that distance (Langley and Street 2013).

Genetic evidence also shows frequent movements and interaction between groups, beyond what would be purely functional (Fu et al. 2016). The genome sequences of Sunghir burials II, III and IV on the Russian Plain, dating to around 34,000 years ago, indicate extensive connections between groups and exogamous mating practices (Sikora et al. 2017).

There is even remarkable evidence from northern Spain for community aggregations. Collaborative hunting of mammoths at large mammoth megasites, such as Předmostí in the Czech Republic (with a minimum of 105 mammoths, dated to 26,000 years ago; Shipman 2015), is also likely to have needed collaborations between groups. Towards the end of the period at

Differences		
	European Neanderthals	Upper Palaeolithic modern
		humans in Europe
Population	Archaeological evidence	Genetic and archaeological
spread and	for slow spread of popula-	evidence for rapid popula-
migration	tions, typically in response to	tion migration into new
	ecological changes and not	areas, and against ecologi-
	crossing major ecological barri-	cal barriers (Cortés-Sánchez
	ers (e.g. the Straits of Gibraltar)	et al. 2019; Hoffecker 2009;
	(Spikins 2015b)	Hublin 2015)
Mating networks	Genetic evidence for limited	Mating networks large
	mating networks. Half-sibling	scale, and similar to modern
	matings common (Prüfer et al.	hunter-gatherers (Fu et al.
	2014). High rates of inbreeding	2016; Pearce 2013)
	(Sánchez-Quinto and Lalueza-	
	Fox 2015, Gibbons 2021), lead-	
	ing to high rates of develop-	
	mental abnormalities (Trinkaus	
	2018), such as cleft palate at El	
	Sidrón (Luis Ríos et al. 2015).	
Scale of move-	Raw material procurement:	Raw material procurement:
ments within	Raw materials typically trans-	Apparently very large forag-
foraging areas	ported within constrained	ing areas (at least up to last
	territories (Djindjian 2012) (for	glacial maximum; Djindjian
	example within the Vercors	2012) and high mobility
	basin) (Fernandes, Raynal, and	within these areas
	Moncel 2008; Pearce 2013)	
	Isotope evidence:	
	Short distances travelled over	
	lifetime: example of Lakonis,	
F(Greece (Richards et al. 2008)	De si su ella in ella i
Frequency of	Regionally longer-distance	Regionally indirect
long-distance	procurement rare, and in	procurement (to select
movements	case of need (such as lithics	optimal-quality flint)
	imported into southern Italy)	probably common
	(Spinapolice 2012)	(Tomasso and Porraz 2016)

Differences			
	European Neanderthals	Upper Palaeolithic modern	
		humans in Europe	
	Over large areas long-distance	Over large areas long-	
	movements rare, and limited to	distance movements are	
	certain contexts (e.g. the East	common (Féblot-Augustins	
	European Plain) (Féblot-Augus-	1993; Féblot-Augustins	
	tins 1993; Féblot-Augustins	1999; Féblot-Augustins	
	1999; Féblot-Augustins 2009)	2009). Whilst these may be	
		a result of transfers of mate-	
		rials and finished products,	
		there is also evidence of	
		movement of individuals	
		(Langley and Street 2013)	
Use of art objects	Symbolism of many different	Material and finished	
within social	forms, including cave art, but	personal ornaments in the	
networks	remains local	early Upper Palaeolithic	
		transported over long	
		distances (marine shells or	
		mammoth ivory typically	
		travel over 200 kilometres,	
		sometimes over 1000	
		kilometres)	
Cultural resil-		Highly conservative art	
ience (mainte-		styles over large regions	
nance of local			
cultural styles)			

Table 9.2: Archaeological and related evidence for similarities and differences between Neanderthal and modern human large-scale social interactions.

the Magdalenian site of Altamira in northern Spain, many design elements were represented on engraved and decorated bone and antler artefacts that were not found together in surrounding sites (Conkey et al. 1980). Conkey concluded that this was an aggregation site, to which many surrounding groups, each with their separate distinctive design styles, had travelled (Conkey et al. 1980). With no particular reason for any concentration of resources at this site, this aggregation seems to have been fulfilling a social need, rather than an immediately practical one.

These social alliances seem to have played a key role in survival at times of resource shortfall, much as they do in modern hunting and gathering contexts (Whallon 2006).

There are certainly important survival advantages to regional connection and collaboration. Intergroup collaboration can make exploiting certain resources possible. Certain ethnographically and archaeologically documented populations join together to hunt particularly large or concentrated resources that might otherwise have been risky or impossible to hunt alone. The collaborative hunting of whales is a well-known case, as such hunting is difficult, if not impossible, without large numbers of people working together (Reeves and Smith 2006). Groups of Inuit coming together for collaborative whaling activities have been recorded from the late 18th century (see Figure 9.5). Hunting of bowhead whales has even been shown to be a major factor in the significant population expansion of Thule culture around ad 1000 (Wenzel 2009). Collaborative whale hunting is also known ethnographically elsewhere. Collaborative sperm whale hunters in Indonesia bring home more resources through their collaboration than they could through more individual fishing (Alvard and Nolin 2002), for example.

On the level of individuals, the most famous example of the survival significance of distant friendships is that of the Ju/'hoansi xaro network. The xaro is a network of gift-giving, visits and mutual friendships that buffers human communities from the effects of shortfalls and famines. Members of Ju/'-hoansi bands each forge alliances with non-kin or distantly related kin in other bands, giving them carefully made gifts and visiting them. It is these allies whom they turn to in times of local crisis (Wiessner 2002a; Wiessner 2002b). When food shortages following high winds destroyed much of the mongongo nuts in /Xai/xai province, for example, half of the population moved in with distant exchange partners, and would not have survived if this social support was not possible (Wiessner 2002a). These external allies can sometimes make a difference to survival, with such alliances even a matter of life and death.

Connected regional communities also favour survival in other ways. The best-studied effect of the emergence of social networks has been in allowing the spread of new ideas and innovations (Apicella et al. 2012; Fogarty 2018). Although they might live in small social groups, any individual in a similar hunting and gathering context is likely to interact with over a thousand other people over the course of their lifetime. Hill notes, for example, that, amongst the Hadza and the Aché, men are likely to have learnt how to produce tools from over 300 other individuals (Hill et al. 2014). An awareness of what is happening elsewhere, and an ability to pick up new ideas, can be important in allowing populations to adapt quickly to environmental changes (Derex, Perreault, and Boyd 2018; Foley and Gamble 2009; Muthukrishna and Henrich 2016). Connections thus foster rapid adaptability.

It would be easy to frame the contrast in communities as one between simple and complex, or even primitive and advanced, particularly since we associate the extensive social networks of the Upper Palaeolithic with the survival advantages of providing a social buffer for resource shortfalls. However, a closer consideration shows that, by focusing on the role of emotional dispositions in social tolerance, we reveal that *equal but different* may be a better way to understand such contrasts.

The structure of social networks and contrasting emotional dispositions in social tolerance

From our privileged position as the apparent survivors, it is easy to see networks of allies across connected Upper Palaeolithic communities as a sign of superiority. These populations appear socially and cognitively more complex, and better able to negotiate collaborations than Neanderthals. However, a focus on the economics of resilience to resource shortfalls may be hindering our understanding that the underlying mechanisms allowing their creation are not calculated or cognitive but emotional. Moreover, those capacities that allow the creation and maintenance of large-scale connections also carry costs. Considering the emotional basis underlying community connections in Neanderthals and modern humans allows a reframing away from inferior or superior.

The creation and maintenance of the regional communities and social networks seen in modern humans depend on a high level of social tolerance, on a strong drive to connect and, above all, on an individual emotional vulnerability that is both a strength and a weakness of these interconnected communities. When we look in more depth at what drives regional collaborations in modern hunter-gatherers, we reveal the significance of emotional connections, rather than logical or calculated arrangements. Mutual generosity and trust, rather than calculated collaboration, is the basis for the collaborations to exploit resources. The coastal-living Yamana of Tierra del Fuego developed mutually generous alliances in order to exploit periodically beached whales, for example, which were a cause for many celebrations and shared rituals, such as the chiexaus and kina initiations (Chapman 1997; McEwan, Borrero, and Prieto 2014). Smoke signals were sent to invite as many other groups as possible to join in the feast, with this mutual give and take maintained by trust that this goodwill would be returned in the future (Gusinde 1986; Santos et al. 2015).

Where individual networks of friendships with distant allies are concerned, similar emotional motivations based on social tolerance, mutual generosity and trust are also key. The xaro has been seen in terms of networks of obligations, almost like a contract, but this would be a misunderstanding of the emotions underlying such networks. It is clear that people look forward to seeing xaro partners, and find preparing gifts a pleasure rather than a chore (Wiessner 2002a). Xaro partners 'hold each other in their hearts' (Wiessner 2002a: 27). Moreover, evening talk around campfires is not just about those people present at the time but also involves stories told about ties to distant people and remembered gatherings in the past (Wiessner 2014).

The value of connected communities lies not just in knowing a lot of people, as we might consider a social network today, but in caring about distant friends who also care about you. Migliano et al. demonstrated, for example, that networks amongst the Agta and Bayaka are made up of close relationships maintained over lifetimes with a few individuals (Migliano et al. 2016). In viewing networks of social alliances as economic systems, we can easily lose sight of the social and emotional capacities and motivations which they depend on. Yet it is clear that neither systems of obligation, nor simple agreements, work to ensure support in times of need. Relationships based on 'needs-based transfers' (responding to the vulnerability of those in need), rather than on systems of obligations, are those that ensure survival (Campenni, Cronk, and Aktipis 2017; Cronk et al. 2017; Smith et al. 2019). Strong emotional drives to make close friends outside our kin are

motivators of human behaviour that provide mutual support everywhere (Cronk et al. 2017).

Networks of trusting relationships and close friendships are built on both a high level of social tolerance towards strangers, and also on certain social needs and emotional vulnerabilities to loneliness or lack of belonging. This individual vulnerability is also important to how social alliance networks are maintained as, without a strong emotional need to sustain and extend networks of social support to avoid a sense of isolation or loneliness, connections would fall out of use. Even when food supplies and the emergence of a cash economy made the Ju/'hoansi xaro network unnecessary, networks of social ties with distant friends were still kept up, even though fewer partners are typically involved (an average of seven rather than 15). These distant allies were socially and emotionally necessary, even if they did not perform a practical economic function (McCall 2000; Wiessner 2002a). Maintaining such relationships involves effort. The Jo-huansi spent about a third of the year visiting close friends in distant camps, and about 75 to 80 days making gifts to give them (Wiessner 2002a).

Opportunities to gather together are also important. A universal feature of modern hunter-gatherers, in all different environments, is that small living groups or bands will periodically join together as larger communities, or aggregations (Conkey et al. 1980; Kelly 2013). These gatherings are important in ensuring the sustainability of mating networks. However, they also fulfil a need to reconnect with old friends and develop new emotional connections, as well as for people to feel part of a larger community. Periodic gatherings seem to be as much about a human emotional need for meaningful social connection as they are a functional necessity. The times and places of aggregations usually coincide with a seasonal concentration of resources, but also provide an opportunity for important rituals to take place. Even where resources are more predictable and the risk of shortfalls less acute, alliances are still maintained.

Gatherings in modern ethnographically documented hunter-gatherers occurred even in the most difficult of conditions and despite notable costs. Gathering together is something people need to do. Even in the extraordinarily harsh conditions of the Western desert of Australia, in which

population densities were as low as one person per 300km², the Martu still put considerable effort into coming together at aggregations, for example. In this highly arid region, it was typical to travel over 200 kilometres at least once a year to attend social gatherings (McDonald and Veth 2012). A 'tjabal' (the multitude) took place once or twice a year, particularly in winter, when seeds were abundant, and around reliable water sources in summer, for example (McDonald and Veth 2012). These social gatherings did not have a direct practical function but were nonetheless seen as vital. They were the focus for rituals, exchanges of goods and marriage arrangements, and general socialising that continued as long as resources and water allowed (typically a few weeks to a couple of months; McDonald and Veth 2012: 93). Moreover, these gatherings were also about extending friendships rather than reinforcing existing communities. There were no clear limits to the community who were allowed to attend and the attendance at aggregations amongst the Martu was flexible, sometimes including different dialect units and never the same set of individuals as previously. Hunter-gatherers commonly adapt their mobility patterns to maintain contact, even where this is costly (Grove 2018).

Oral histories within modern ethnographically documented groups confirm that it is emotional needs that underlie social connections. Gatherings and shared ceremonies are essential to maintaining emotional resilience and wellbeing. Coming together as a group and meeting distant friends provided a marked buffer to depression, anxiety and suicide (Danto and Walsh 2017).

Informants amongst the Cree commented:

'It was always through ceremonies and people talking to each other – Everybody would migrate as a whole, come from different places to get that and go back. You see ... that was our form of communication and life. And we used ceremonies to do that.'It's not just something to talk about. It's a way of life, you know...'those are the things that made our people strong: ceremonies'. (Danto and Walsh 2017: 723)

Collaborative social networks can only be maintained through strong emotional desires to maintain friendships, and by extending genuine emotional motivations to help others' wellbeing well beyond kin and co-residents (Cronk et al. 2017; Fowler and Christakis 2010). Being socially astute or clever is not enough. Far from being a product of calculated strategy or cognitive complexity, connected social networks depend on emotional motivations. They depend on strong emotional needs and motivations to seek out friendships and to avoid loneliness or lack of belonging. Only these strong emotional motivations maintain networks of friendships in times of plenty, so that they also exist at times of need.

We have always assumed that large-scale regional connections in Upper Palaeolithic communities were brought about through new superior social capacities, and that 'we' modern humans are simply cleverer and more social than our predecessors. However, it is much more likely that new sensitivities, emotional vulnerabilities and new elevated needs for widespread emotional connections lay at the root of these new connected societies. Rather than a change in cognition, it is far more probable that a change in emotional dispositions towards an external focused tolerance, bringing with it individual emotional vulnerability, needs for connection and belonging, and tendencies to loneliness, explains the creation of Upper Palaeolithic social networks.

Rather than a concept of 'better' and more social Upper Palaeolithic communities, we might perhaps see the differences in behaviours observed in the archaeological record in a new light, reflecting the advantages and disadvantages of alternative evolutionary trajectories in the focus of emotional connections. As we have seen in Chapter 8, a more outward or inward emotional focus is suited to different contexts. Despite the lack of resilience at community level, there will have been benefits to the close-knit and inwardfocused emotional connections of Neanderthals. An internal or close-knit emotional focus, and with this greater levels of internal social cohesion, can foster greater levels of give and take within the living group. Close-knit Neanderthal groups would have benefited from widespread care, willingness to take risks on behalf of the group, and individual emotional resilience (discussed in Chapter 2).

There are other practical advantages to close kit emotional dispositions. Limiting social mobility between groups can also reduce the energetic costs of such travel, which, as we have seen, can be extensive to maintain functioning friendships. For Neanderthals, the travel cost of maintaining social networks are likely to have been even greater than those of modern humans. Their robust body, for example, may have added at least 10% to the energetic costs of travel, even before we take into account low population densities, making distances between living groups much greater (Churchill 2014). Moreover, there is no need to manage challenging relationships outside of a largely kin-based social group. As we have seen in Chapters 4 and 5, avoidance of other groups can be an effective social strategy for avoiding aggressive encounters. The more pronounced brow ridge of the archaic population would have restricted subtle muscle movements around the eyes, limiting the movements that may have been important to how modern humans created affiliative gestures of recognition and sympathy, fostering trust (Godinho, Spikins, and O'Higgins 2018). Furthermore, individual emotional resilience, rather than emotional vulnerability to lack of social contact or to loneliness, fosters survival in conditions in which social support is lacking. Neanderthals may have benefited from being more emotionally resilient and from not needing to create costly compensatory attachments to animals or even things (Chapters 6 and 7) at times of social stress. Overall, their ecological situation and particular biology seem likely to have discouraged intercommunity tolerance in Neanderthals, whilst, in contrast, particular ecological conditions in regions of Africa may have particularly encouraged intercommunity tolerance amongst early modern humans (Spikins et al. 2021). The price of maintaining social connections, both in practical terms of the costs of travel and in emotional terms of the individual costs of emotional vulnerabilities to loneliness or lack of belonging, may not have been worth paying for Neanderthals. Rather than a social or cognitive inferiority, a close-knit focus and individual emotional resilience simply seems to have made more sense in the context in which Neanderthals survived.

Of course, we should always be cautious when we discuss differences between populations. Our human biology, whether Neanderthal or modern human, is only one of many influences on how we behave (discussed in Chapters 1, 4 and 5). Culture, upbringing and individual choice play a key role in who we are, and differences identified at a group level do not imply that any individual must be different on those terms. It is also easy to make simple assumptions about what differences in emotional disposition, identified from genetics and anatomy, mean. As we have seen in Chapter 8, we might imagine that wolves, with elevated androgen levels compared to 'tame' dogs, would suffer from higher levels of aggression and violence. The converse is true, with free-ranging dogs being more at risk from lethal attacks within their own less socially cohesive group than close-knit wolf packs. In the even more complex situation of human societies, as we have seen in Chapter 4, testosterone is more associated with competition to fit into social norms of respect than aggression *per se*. Thus, whilst genetics and anatomy, including not only cranial anatomy but also 2D:4D digit ratios (see Chapter 4 and Chapter 8), suggest that Neanderthals also had higher androgen levels than modern humans, this does not imply higher levels of violence. In fact, we only see clear evidence of intergroup conflict in modern humans rather than Neanderthals. Whilst external social tolerance may lead to generous collaboration between groups, greater levels of engagement between groups also carry risks of an escalation of conflict. Emotional dispositions have to be understood in context.

Reframing Neanderthals as emotionally *close-knit* and modern humans as emotionally *approachable*

Differing emotional dispositions explain contrasts in the structure of communities

The archaeological evidence discussed here, alongside the ecological, genetic and anatomical evidence discussed in Chapters 4, 5 and 8, suggests that a key distinction affecting differences in Neanderthal and modern human behaviour may be their differing emotional dispositions, and differing social tolerance. These differing dispositions are best seen as *different ways of being social*. Rather than seeing Neanderthals as cognitively inferior, or socially less complex, or resorting to shoehorning them into being *the same*, these seem to be societies that were more inward-collaborative and potentially individually independent, or *close-knit*. In contrast, the modern human pathway is one of being *approachable*. Each evolutionary pathway has both advantages and disadvantages in different contexts (Figure 9.6).

As we have seen in Part 2, archaeological evidence suggests a pattern in which modern humans became more socially sensitive and emotionally vulnerable, expressed in both material culture and relationships with animals. Neanderthals may have progressed some way along this path already, given their reduced brow ridge in contrast to early *Homo heidelbergensis*. However, in comparison to modern humans, Neanderthals seem to have a

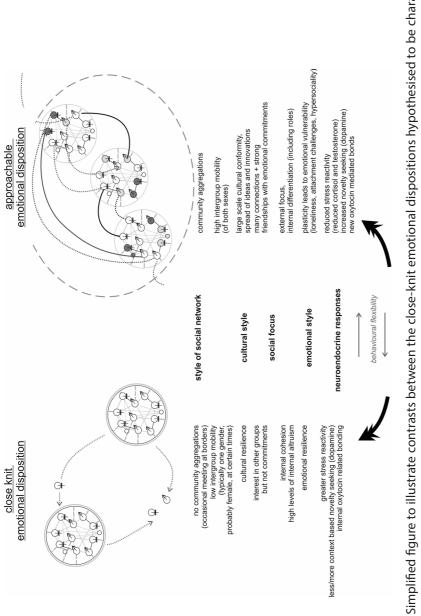


Figure 9.6: Simplified figure to illustrate contrasts between the close-knit emotional dispositions hypothesised to be characteristic of Neanderthals (left) and, in contrast, the approachable dispositions hypothesised to be characteristic of modern humans in Europe (right). The different line patterns between schematic living groups in the latter (right) denote different types and strengths of social connection (e.g. strong bonds with mutual generosity, casual friendships, family or ritual ties etc). The dashed outer circle (right) denotes a loosely defined regional community. Penny Spikins, CC BY-NC 4.0. tendency to form close-knit groups, leading them to be highly internally collaborative yet more suspicious of unfamiliar individuals. As a result, we see differences in the relative constraints or openness of large-scale social interactions between the different species. Subtle but important differences in emotional dispositions would make the cultural character of Neanderthal communities distinctive from that of Upper Palaeolithic communities, without any implications for intelligence or social understanding.

Considering changes in emotional dispositions and the focus of emotional connections may better explain many of the differences previously attributed to intelligence, capacities for language or symbolism, or other ways in which modern populations have been seen as *more complex*.

Differing emotional dispositions explain previously enigmatic elements of the archaeological record

Understanding Neanderthal behaviour as reflecting a different, less externally socially tolerant but more internally socially collaborative pathway of human variation gives us a different perspective. This *different pathway* in which Neanderthals are *differently social* explains many characteristics which have been interpreted in terms of Neanderthals being on a lower rung of some cognitive ladder or less socially complex than the modern humans who replaced them.

Subtle changes in emotional dispositions, driven by changes in the pathways driving novelty and reward-seeking (through hormones such as dopamine), stress reactivity (cortisol), competitiveness (testosterone) and the nature of social bonds (oxytocin, vasopressin and beta endorphins), seen in genetic evidence (discussed in Chapter 8) and in line with Neanderthals being more internally cohesive, would have had subtle but important effects.

A reduced drive to seek out novelty, compared to that which is typical of modern humans (discussed in Chapter 6), explains the rather constrained nature of Neanderthal patterns of mobility. Unlike modern humans, it seems that Neanderthals may have felt no particular attraction to the novelty of strangers and, as a result, their external social relationships seem to have been oriented around the minimum practical needs. Interactions with neighbouring groups need not have been aggressive, and sometimes resources and materials travelled across the areas occupied by different living groups, particularly when such resources were important to survival. However, there may have seemed no particular pleasure in seeking out new friends. An elevated stress reactivity of internally cohesive Neanderthals, in comparison to the reduced stress reactivity of approachable modern humans (discussed in Chapters 4 and 5), is also likely to have made the experience of large groups, particularly of unfamiliar individuals, particularly stressful. This was a close-knit social life, without any big parties.

It is not surprising that Neanderthal art seems unimpressive in comparison to that of the Upper Palaeolithic when taken in the context of their inwardfocusing sociality. Neanderthal art is far from elaborate or time-consuming, mostly requiring only a few minutes of attention. This contrasts markedly with displays of technological skills in Upper Palaeolithic contexts, not only in carefully produced artworks but even in flint tools such as elaborately made Solutrean foliate points (Sinclair 2015). This is, however, only what we expect within inward-focusing social contexts. There is, simply, little need to impress anyone. Whilst modern humans moved within vast networks where they needed to develop a social identity and reputation across large areas, Neanderthals would already be well known within their local group, without the need for any ostentatious display or for subtle eye movements to express affiliation to strangers (Godinho, Spikins, and O'Higgins 2018). Added to which, differences in dopamine production between archaic and modern humans may have made 'art' in aesthetics, depiction or music far less enticing to the average Neanderthal brain than it is to the modern human (see Chapter 4 and 5). Nature itself may have been enough of an aesthetic delight for Neanderthals, without needing to go to extreme lengths to produce something artificially beautiful. Furthermore, a relative lack of personal ornaments or cherished possessions also reflects this intimate focus on social life. Without loved ones ever being far away, there would be no need to rely on alternative sources of security. This greater inward focus makes sense of why Neanderthal children and adults show a relative lack of personal symbolic objects compared to those of the Upper Palaeolithic. As discussed in Chapter 6, whatever their meaning, such objects are likely to also have been part of compensatory attachments for modern humans, filling in when caring relationships come under threat. Whatever the ecological hardships, growing up as a Neanderthal child in a small inward-focused group will have encouraged emotional security. Neanderthals may have

experimented out of curiosity, but most probably did not need 'art' in any of its forms.

The nature of social interactions in Neanderthals will also have affected how innovations may have begun or been adopted (Hovers and Belfer-Cohen 2006). Interactions with new ideas will have been much less frequent, constraining their spread. Certainly, at particular times, some individuals, particularly adolescents and young adults, must have been lured by novelty and sought out new connections in other groups. Nonetheless, distant travel by entire groups across the homelands of other groups may have been rare. Moreover, evidence suggests that even mating networks were constrained. Those individuals who move between groups may have been predominantly female, and external matings constrained by lack of connections (Luis Ríos et al. 2015). By implication, it would have been women who played a particularly significant role in Neanderthal social connections, not only in the maintenance of mating networks but in the spread of ideas and cultural connections across large areas of landscape. This is in no way surprising, as it is female primates who pass on mechanisms of producing and using tools. Chimpanzees largely depend on their mothers to learn how to make and use termite fishing sticks, for example. There is no reason to assume that males were any less competent than females in tool technology, simply that in a patrilocal context they are likely to have played a less significant role in the spread of shared knowledge and styles. Mobility constrained by gender, the comparative rarity of intergroup movements and a lack of regular aggregations will all have affected the potential for ideas and ways of doing things to spread.

In being more robust, and so having a greater energetic footprint per individual, Neanderthals already suffered from a relative demographic restriction to the size of their living groups and to their capacities to reproduce compared to modern humans in a similar ecological context. Fewer Neanderthals could survive on the same resources as modern humans, and it took more energetic costs for each child raised to adulthood. An additional, indirect effect may come from changes towards increasing tameness or friendliness on reproduction. An extended period of fertility is one of the notable side effects of increasing friendliness or tameness in other domesticated animals, including in the silver fox study (see Chapters 4 and 5). Genetic evidence suggests that the generational interval reduced in modern humans after 40,000 years ago (e.g. from around 30 to around 25 years between generations) (Macià et al. 2021). Whilst Neanderthals may have been able to give more care to each child, this increased child security would have come at a demographic cost. Modern human populations were able to bounce back more quickly after population declines (as shown from analysis of radiocarbon dated sites following Heinrich events; Bradtmöller et al. 2012).

The comparative failure of early modern human incursions into Europe can also be explained by their emotional dependence on social networks. Small groups of humans, unusually dependent on regional interactions not only for ecological resilience but also as part of their emotional support network, would be disadvantaged in comparison to inward-focused and independent Neanderthal populations. Whilst significant communities of modern humans, after 40,000 years ago, may have been more successful than Neanderthals at times of shortfalls, early incursions of modern populations into Europe or the Near East would in any case be at a competitive disadvantage if isolated.

Whilst the demise of Neanderthals is perhaps most likely to relate to either chance or subtle differences in biology, the possibility also exists that one influencing factor in Neanderthal demise was not that they were *vulnerable* but rather that, at least individually and emotionally, they *were not vulner-able enough*. Without emotionally needing to form social networks, or seek support in compensatory attachments, they will have had no need to go to great costs to maintain social contacts at a distance and, in lacking large social networks, may have been far more prone to resource shortfalls. That our relative survival may have come about through emotional vulnerability is a very different type of human evolutionary narrative.

Conclusions

The very presence of Neanderthals challenges us. We know that they were different from ourselves anatomically, with their increased robusticity, longer, lower crania and prominent brow ridges. Moreover, they were different physiologically and in their brain structures, even if these differences can be subtle and evident only at a population level. Furthermore, as argued here, they seem to have been emotionally different in terms of their levels of internal or external social tolerance, their social sensitivity and their

emotional vulnerability. Such differences are hardly surprising since the line that led to Neanderthals diverged from that leading to our own species perhaps as far back as half a million years ago, albeit with some intermixing. It has been all too easy to fit this difference within a narrative in which 'we' modern humans boast superior intellect and social abilities.

Rather than seeing modern humans as socially or cognitively superior to our close Neanderthal cousins, it seems more appropriate to appreciate that there are different ways of being social. Different evolutionary pathways between *close-knit* and *approachable* emotional dispositions explains the distinctions we observe in the archaeological record of Neanderthal and modern human behaviours in Europe. Whilst the former dispositions led to strong internal bonds and high levels of individual emotional resilience, the latter led to the formation of large social networks, resilient to resource shortfalls but at the expense of individual emotional vulnerability and sensitivities to loneliness or a lack of belonging. Neanderthals were no less human and, like our own species, needed close emotional connections to survive and thrive. However, the focus of these connections seems to have differed.

If Neanderthals represent a humanity without our social loneliness, lack of belonging, or sensitivity to what others think, and with the unquestioning support and loyalty of a small social group, it is not surprising that we see interbreeding between these two lineages. Rather than a sign of Neander-thals being *the same* as modern humans, it might rather be a sign of *what was attractive about the differences*.

Key points

- Archaeological evidence for differences in mobility patterns and community interactions, alongside other lines of evidence (discussed in Chapter 8), suggest that Neanderthals and modern human communities show contrasting inward and outward social focus in their community relationships, described here as *internally cohesive* and *approachable* emotional dispositions.
- Contrasting behaviours may not indicate any inferiority or superiority but, rather, differing ways of being social.

- Differing emotional dispositions may also explain previously enigmatic aspects of the archaeological record, such as the characteristics of Nean-derthal art.
- We are naturally tempted to impose concepts of progression when we consider our human evolutionary past. Accepting differences as neither better nor worse may be important in moving past these narratives.

References

- Alvard, Michael S., and David A. Nolin. 2002. 'Rousseau's Whale Hunt? Coordination among Big-Game Hunters.' *Current Anthropology* 43 (4): 533–59.
- Apicella, Coren L., Frank W. Marlowe, James H. Fowler, and Nicholas A. Christakis. 2012. 'Social Networks and Cooperation in Hunter-Gatherers.' *Nature* 481 (7382): 497–501.
- Arrizabalaga, Alvaro. 2009. 'The Middle to Upper Paleolithic Transition on the Basque Crossroads: Main Sites. Key Issues.' *Mitteilungen Der Gesellschaft Für Urgeschichte* 18: 39–70.
- Aubert, Maxime, Adam Brumm, and Jillian Huntley. 2018. 'Early Dates for "Neanderthal Cave Art" May Be Wrong'. *Journal of Human Evolution* 125: 215–17.
- Bartsiokas, Antonis, and Juan Luis Arsuaga. 2020. 'Hibernation in Hominins from Atapuerca, Spain Half a Million Years Ago'. *L'Anthropologie* 124 (5): 102797.
- Ben-Dor, Miki, Avi Gopher, and Ran Barkai. 2016. 'Neandertals' Large Lower Thorax May Represent Adaptation to High Protein Diet.' *American Journal* of *Physical Anthropology* 160 (3): 367–78.
- Bradtmöller, Marcel, Andreas Pastoors, Bernhard Weninger, and Gerd-Christian Weniger. 2012. 'The Repeated Replacement Model--Rapid Climate Change and Population Dynamics in Late Pleistocene Europe.' *Quaternary International: The Journal of the International Union for Quaternary Research* 247: 38–49.
- Bruner, Emiliano. 2021. 'Evolving Human Brains: Paleoneurology and the Fate of Middle Pleistocene.' *Journal of Archaeological Method and Theory* 28 (1): 76–94.
- Bruner, Emiliano, and Ben T. Gleeson. 2019. 'Body Cognition and Self-Domestication in Human Evolution.' Frontiers in Psychology 10: 1111. DOI: https://dx.doi.org/10.3389/fpsyg.2019.01111.
- Campenni, Marco, Lee Cronk, and Athena Aktipis. 2017. 'Correlated Disasters and Need-Based Transfers: The Limits of Risk Pooling Systems in Simulated Ecologies.' *bioRxiv* 230607.
- Chapman, A. 1997. 'The Great Ceremonies of the Selk'nam and the Yámana: A Comparative Analysis.' In: Colin McEwan, Luis A. Borrero, and Alfredo Prieto (eds.) *Patagonia: Natural History, Prehistory, and Ethnography at the Uttermost End of the Earth*: 82–109. London: British Museum Press.

- Churchill, Steven E. 2014. *Thin on the Ground: Neandertal Biology, Archeology and Ecology*. New Delhi: John Wiley & Sons.
- Conard, Nicholas J., Michael Bolus, and Susanne C. Münzel. 2012. 'Middle Paleolithic Land Use, Spatial Organization and Settlement Intensity in the Swabian Jura, Southwestern Germany'. *Quaternary International: The Journal* of the International Union for Quaternary Research 247 (January): 236–45.
- Conkey, Margaret W., Antonio Beltrán, G. A. Clark, J. González Echegaray, M. G. Guenther, Joachim Hahn, Brian Hayden, K. Paddayya, Lawrence G. Straus, and Karel Valoch. 1980. 'The Identification of Prehistoric Hunter-Gatherer Aggregation Sites: The Case of Altamira [and Comments and Reply].' Current Anthropology 21 (5): 609–30.
- Cortés-Sánchez, Miguel, Francisco J. Jiménez-Espejo, María D. Simón-Vallejo, Chris Stringer, María Carmen Lozano Francisco, Antonio García-Alix, José L. Vera Peláez, et al. 2019. 'An Early Aurignacian Arrival in Southwestern Europe.' *Nature Ecology & Evolution* 3 (2): 207–12.
- Cronk, Lee, Colette Berbesque, Thomas Conte, Matthew Gervais, Padmini Iyer, Brighid McCarthy, Dennis Sonkoi, et al. 2017. 'Managing Risk through Cooperation: Need-Based Transfers and Risk Pooling among the Societies of the Human Generosity Project.' Unpublished manuscript, Rutgers University.
- Danto, David, and Russ Walsh. 2017. 'Mental Health Perceptions and Practices of a Cree Community in Northern Ontario: A Qualitative Study.' *International Journal of Mental Health and Addiction* 15 (4): 725–37.
- Derex, Maxime, Charles Perreault, and Robert Boyd. 2018. 'Divide and Conquer: Intermediate Levels of Population Fragmentation Maximize Cultural Accumulation.' *Philosophical Transactions of the Royal Society of London. Series B, Biological Sciences* 373 (1743). DOI: https://doi.org/10.1098 /rstb.2017.0062.
- Djindjian, François. 2012. 'Is the MP-EUP Transition Also an Economic and Social Revolution?' *Quaternary International: The Journal of the International Union for Quaternary Research* 259 (May): 72–77.
- Douka, K., V. Slon, Z. Jacobs, C. Bronk Ramsey, M. V. Shunkov, A. P. Derevianko,
 F. Mafessoni, et al. 2019. 'Age Estimates for Hominin Fossils and the Onset of the Upper Palaeolithic at Denisova Cave.' *Nature* 565 (7741): 640–44.
- Ekshtain, Ravid, Shimon Ilani, Irina Segal, and Erella Hovers. 2017. 'Local and Nonlocal Procurement of Raw Material in Amud Cave, Israel: The Complex Mobility of Late Middle Paleolithic Groups.' *Geoarchaeology* 32 (2): 189–214.

- Ekshtain, Ravid, Ariel Malinsky-Buller, Shimon Ilani, Irina Segal, and Erella Hovers. 2014. 'Raw Material Exploitation around the Middle Paleolithic Site of 'Ein Qashish.' *Quaternary International: The Journal of the International Union for Quaternary Research* 331: 248–66.
- Féblot-Augustins, Jehanne. 1993. 'Mobility Strategies in the Late Middle Palaeolithic of Central Europe and Western Europe: Elements of Stability and Variability.' *Journal of Anthropological Archaeology* 12 (3): 211–65.
- Féblot-Augustins, Jehanne. 1999. 'Raw Material Transport Patterns and Settlement Systems in the European Lower and Middle Palaeolithic: Continuity, Change and Variability.' In: Wil Roebroeks and Clive Gamble (eds.) *The Middle Palaeolithic Occupation of Europe*: 193–214. Leiden: University of Leiden.
- Féblot-Augustins, Jehanne. 2009. 'Revisiting European Upper Paleolithic Raw Material Transfers: The Demise of the Cultural Ecological Paradigm?' In: Brian Adams and Brooke S. Blades (eds.) *Lithic Materials and Paleolithic Societies*: 25–46. Wiley-Blackwell.
- Fernandes, Paul, Jean-Paul Raynal, and Marie-Hélène Moncel. 2008. 'Middle Palaeolithic Raw Material Gathering Territories and Human Mobility in the Southern Massif Central, France: First Results from a Petro-Archaeological Study on Flint.' *Journal of Archaeological Science* 35 (8): 2357–70.
- Finlayson, Clive, Kimberly Brown, Ruth Blasco, Jordi Rosell, Juan José Negro, Gary R. Bortolotti, Geraldine Finlayson, et al. 2012. 'Birds of a Feather: Neanderthal Exploitation of Raptors and Corvids.' *PLoS One* 7 (9): e45927.
- Fogarty, Laurel. 2018. 'Cultural Complexity and Evolution in Fluctuating Environments.' *Philosophical Transactions of the Royal Society of London. Series B, Biological Sciences* 373 (1743). DOI: https://doi.org/10.1098/rstb .2017.0063.
- Foley, Robert, and Clive Gamble. 2009. 'The Ecology of Social Transitions in Human Evolution.' *Philosophical Transactions of the Royal Society of London. Series B, Biological Sciences* 364 (1533): 3267–79.
- Fowler, James H., and Nicholas A. Christakis. 2010. 'Cooperative Behavior Cascades in Human Social Networks'. *Proceedings of the National Academy of Sciences of the United States of America* 107 (12): 5334–38.
- Fu, Qiaomei, Cosimo Posth, Mateja Hajdinjak, Martin Petr, Swapan Mallick, Daniel Fernandes, Anja Furtwängler, et al. 2016. 'The Genetic History of Ice Age Europe.' *Nature* 534 (7606): 200–205.
- Gibbons, Ann. 2021. 'Genomes Offer Rare Glimpse of Neanderthal Family Groups.' *Science* 372 (6548): 1251–52.

- Godinho, Ricardo Miguel, Penny Spikins, and Paul O'Higgins. 2018. 'Supraorbital Morphology and Social Dynamics in Human Evolution.' *Nature Ecology & Evolution* 2 (April): 956–61.
- Grove, Matt. 2018. 'Hunter-Gatherers Adjust Mobility to Maintain Contact under Climatic Variation.' *Journal of Archaeological Science: Reports* 19 (June): 588–95.
- Gunz, Philipp, Simon Neubauer, Bruno Maureille, and Jean-Jacques Hublin. 2010. 'Brain Development after Birth Differs between Neanderthals and Modern Humans.' *Current Biology: CB* 20 (21): R921–22.
- Gusinde, Martin. 1986. *Los Indios de Tierra del Fuego: Tomo 2, Los Yámana*. Centro Argentino de Etnología Americana.
- Hajdinjak, Mateja, Fabrizio Mafessoni, Laurits Skov, Benjamin Vernot, Alexander Hübner, Qiaomei Fu, Elena Essel, et al. 2021. 'Initial Upper Palaeolithic Humans in Europe Had Recent Neanderthal Ancestry'. *Nature* 592 (7853): 253–57.
- Harvati, Katerina, Carolin Röding, Abel M. Bosman, Fotios A. Karakostis, Rainer Grün, Chris Stringer, Panagiotis Karkanas, et al. 2019. 'Apidima Cave Fossils Provide Earliest Evidence of Homo Sapiens in Eurasia'. *Nature* 571 (7766): 500–50.
- Higgins, Ryan W., and Christopher B. Ruff. 2011. 'The Effects of Distal Limb Segment Shortening on Locomotor Efficiency in Sloped Terrain: Implications for Neandertal Locomotor Behavior.' *American Journal of Physical Anthropology* 146 (3): 336–45.
- Hill, Kim R., Brian M. Wood, Jacopo Baggio, A. Magdalena Hurtado, and Robert T. Boyd. 2014. 'Hunter-Gatherer Inter-Band Interaction Rates: Implications for Cumulative Culture'. *PLoS One* 9 (7): e102806.
- Hoffecker, John F. 2009. 'Out of Africa: Modern Human Origins Special Feature: The Spread of Modern Humans in Europe.' *Proceedings of the National Academy of Sciences of the United States of America* 106 (38): 16040–45.
- Hoffmann, Dirk L., Christopher D. Standish, Alistair W. G. Pike, Marcos García-Diez, Paul B. Pettitt, Diego E. Angelucci, Valentín Villaverde, et al. 2018.
 'Dates for Neanderthal Art and Symbolic Behaviour Are Reliable.' *Nature Ecology & Evolution* 2 (7): 1044–45.
- Hovers, Erella. 2018. 'Continuity and Change in Research about the Neanderthals in the Levant.' Presented at Neanderthal: The Conference, Gibraltar Museum, 13 September 2018.
- Hovers, Erella, and Anna Belfer-Cohen. 2006. "Now You See It, Now You Don't"—Modern Human Behavior in the Middle Paleolithic.' In: Erella

Hovers and Steven L. Kuhn (eds.) *Transitions Before the Transition: Evolution and Stability in the Middle Paleolithic and Middle Stone Age*: 295–304. Boston, MA: Springer.

- Hublin, Jean-Jacques. 2015. 'The Modern Human Colonization of Western Eurasia: When and Where?' *Quaternary Science Reviews* 118: 194–210.
- Kelly, Robert L. 2013. *The Lifeways of Hunter-Gatherers: The Foraging Spectrum*. Cambridge University Press.
- King, William. 1864. 'The Reputed Fossil Man of the Neanderthal'. *Quarterly Journal of Science, Literature, and the Arts* 1:88–97.
- Kochiyama, Takanori, Naomichi Ogihara, Hiroki C. Tanabe, Osamu Kondo, Hideki Amano, Kunihiro Hasegawa, Hiromasa Suzuki, et al. 2018. 'Reconstructing the Neanderthal Brain Using Computational Anatomy.' *Scientific Reports* 8 (1): 6296.
- Kuhn, Steven L. 2012. 'Emergent Patterns of Creativity and Innovation in Early Technologies.' In: Scott A. Elias (ed.) *Origins of Human Innovation and Creativity*: 69–87. Elsevier.
- Lalueza-Fox, Carles. 2021. 'Neanderthal Assimilation?' *Nature Ecology & Evolution* 5 (6): 711–12.
- Lalueza-Fox, Carles, Antonio Rosas, Almudena Estalrrich, Elena Gigli, Paula F. Campos, Antonio García-Tabernero, Samuel García-Vargas, et al. 2011. 'Genetic Evidence for Patrilocal Mating Behavior among Neandertal Groups.' Proceedings of the National Academy of Sciences of the United States of America 108 (1): 250–53.
- Langbroek, Marco. 2012. 'Trees and Ladders: A Critique of the Theory of Human Cognitive and Behavioural Evolution in Palaeolithic Archaeology'. *Quaternary International: The Journal of the International Union for Quaternary Research* 270 (August): 4–14.
- Langley, Michelle C., and Martin Street. 2013. 'Long Range Inland–Coastal Networks during the Late Magdalenian: Evidence for Individual Acquisition of Marine Resources at Andernach-Martinsberg, German Central Rhineland.' *Journal of Human Evolution* 64 (5): 457–65.
- Layton, Robert, Sean O'Hara, and Alan Bilsborough. 2012. 'Antiquity and Social Functions of Multilevel Social Organization Among Human Hunter-Gatherers.' *International Journal of Primatology* 33 (5): 1215–45.
- Macià, Moisès Coll, Laurits Skov, Benjamin Marco Peter, and Mikkel Heide Schierup. 2021. 'Different Historical Generation Intervals in Human Populations Inferred from Neanderthal Fragment Lengths and Patterns

of Mutation Accumulation.' *bioRxiv* preprint. DOI: https://dx.doi .org/10.1101/2021.02.25.432907.

- Madison, Paige. 2020. 'Characterized by Darkness: Reconsidering the Origins of the Brutish Neanderthal'. *Journal of the History of Biology* 53 (4): 493–519.
- Majkić, Ana, Sarah Evans, Vadim Stepanchuk, Alexander Tsvelykh, and Francesco d'Errico. 2017. 'A Decorated Raven Bone from the Zaskalnaya VI (Kolosovskaya) Neanderthal Site, Crimea.' *PLoS One* 12 (3): e0173435.
- Marquet, Jean-Claude, and Michel Lorblanchet. 2003. 'A Neanderthal Face? The Proto-Figurine from La Roche-Cotard, Langeais (Indreet-Loire, France).' *Antiquity* 77 (298): 661–70.
- McCall, Grant S. 2000. 'Ju/'hoansi Adaptations to a Cash Economy'. *African Sociological Review/Revue Africaine de Sociologie* 4 (1): 138–55.
- McCluskey, Alan. 2016. "Race" and the Changing Representations of Neanderthals. *Human Geography* 9 (1): 68–78.
- McDonald, Jo, and Peter Veth. 2012. 'The Social Dynamics of Aggregation and Dispersal in the Western Desert.' In: Jo McDonald and Peter Veth (eds.) A Companion to Rock Art: 90–102. Chichester: Wiley-Blackwell.
- McEwan, Colin, Luis A. Borrero, and Alfredo Prieto. 2014. *Patagonia: Natural History, Prehistory, and Ethnography at the Uttermost End of the Earth.* Princeton University Press.
- Migliano, Andrea Bamberg, Abigail Page, Jesus Gomez-Gardenes, Sylvain Viguier, Mark Dyble, James Thompson, Nikhill Chaudhary, et al. 2016. 'High-Resolution Maps of Hunter-Gatherer Social Networks Reveal Human Adaptation for Cultural Exchange.' *bioRxiv*. DOI: https://doi.org /10.1101/040154.
- Moncel, Marie-Hélène. 2011. 'Technological Behavior and Mobility of Human Groups Deduced from Lithic Assemblages in the Late Middle and Early Late Pleistocene of the Middle Rhône Valley (France).' In: Nicholas J. Conard and Jürgen Richter (eds.) *Neanderthal Lifeways, Subsistence and Technology: One Hundred Fifty Years of Neanderthal Study*: 261–87. Dordrecht: Springer.
- Muthukrishna, Michael, and Joseph Henrich. 2016. 'Innovation in the Collective Brain.' *Philosophical Transactions of the Royal Society of London. Series B, Biological Sciences* 371 (1690). DOI: https://doi.org/10.1098/rstb .2015.0192.
- Pearce, Eiluned. 2013. 'The Effects of Latitude on Hominin Social Network Maintenance.' Doctoral thesis, Oxford University.

- Pearce, Eiluned, Chris Stringer, and Robin Dunbar. 2013. 'New Insights into Differences in Brain Organization between Neanderthals and Anatomically Modern Humans'. *Proceedings. Biological Sciences/The Royal Society* 280 (1758): 20130168.
- Peeters, Susan, and Hub Zwart. 2020. 'Neanderthals as Familiar Strangers and the Human Spark: How the "Golden Years" of Neanderthal Research Reopen the Question of Human Uniqueness.' *History and Philosophy of the Life Sciences* 42 (3): 33.
- Pereira-Pedro, Ana Sofia, Emiliano Bruner, Philipp Gunz, and Simon Neubauer. 2020. 'A Morphometric Comparison of the Parietal Lobe in Modern Humans and Neanderthals'. *Journal of Human Evolution* 142 (May): 102770.
- Peresani, Marco, Ivana Fiore, Monica Gala, Matteo Romandini, and Antonio Tagliacozzo. 2011. 'Late Neandertals and the Intentional Removal of Feathers as Evidenced from Bird Bone Taphonomy at Fumane Cave 44 Ky B.P., Italy.' Proceedings of the National Academy of Sciences of the United States of America 108 (10): 3888–93.
- Peresani, Marco, Marian Vanhaeren, Ermanno Quaggiotto, Alain Queffelec, and Francesco d'Errico. 2013. 'An Ochered Fossil Marine Shell from the Mousterian of Fumane Cave, Italy.' *PLoS One* 8 (7): e68572.
- Pettitt, Paul. 2010. *The Palaeolithic Origins of Human Burial*. London: Routledge.
- Pettitt, Paul. 2011. 'Religion and Ritual in the Lower and Middle Palaeolithic.' In: Tim Insoll (ed.) *The Oxford Handbook of the Archaeology and Ritual of Religion*: 331–43. Oxford: Oxford University Press.
- Pettitt, Paul. 2014. 'The European Upper Palaeolithic.' In: V. Cummings, P. Jordan, and M. Zvelebil (eds.) *The Oxford Handbook of the Archaeology and Anthropology of Hunter-Gatherers*. Oxford University Press.
- Prüfer, Kay, Fernando Racimo, Nick Patterson, Flora Jay, Sriram Sankararaman, Susanna Sawyer, Anja Heinze, et al. 2014. 'The Complete Genome Sequence of a Neanderthal from the Altai Mountains'. *Nature* 505 (7481): 43–49.
- Radovčić, D., Sršen, A. O., Radovčić, J., & Frayer, D. W. 2015. 'Evidence for Neandertal Jewelry: Modified White-Tailed Eagle Claws at Krapina'. *PLoS One* 10 (3): e0119802.
- Reeves, Randall R., and Tim D. Smith. 2006. 'A Taxonomy of World Whaling.' In: James A. Estes, Douglas P. DeMaster, Daniel F. Doak, Terrie M. Williams, and Robert L. Brownell (eds.) *Whales, Whaling, and Ocean Ecosystems:* 82–101. Berkeley, CA: University of California Press.

- Richards, Michael, Katerina Harvati, Vaughan Grimes, Colin Smith, Tanya Smith, Jean-Jacques Hublin, Panagiotis Karkanas, and Eleni Panagopoulou. 2008. 'Strontium Isotope Evidence of Neanderthal Mobility at the Site of Lakonis, Greece Using Laser-Ablation PIMMS.' Journal of Archaeological Science 35 (5): 1251–56.
- Ríos, Luis, Tracy L. Kivell, Carles Lalueza-Fox, Almudena Estalrrich, Antonio García-Tabernero, Rosa Huguet, Yuliet Quintino, Marco de la Rasilla, and Antonio Rosas.2019. 'Skeletal Anomalies in the Neandertal Family of El Sidrón (Spain) Support a Role of Inbreeding in Neandertal Extinction.' *Scientific Reports* 9 (1): 1697.
- Ríos, Luis, Antonio Rosas, Almudena Estalrrich, Antonio García-Tabernero, Markus Bastir, Rosa Huguet, Francisco Pastor, Juan Alberto Sanchís-Gimeno, and Marco de la Rasilla. 2015. 'Possible Further Evidence of Low Genetic Diversity in the El Sidrón (Asturias, Spain) Neandertal Group: Congenital Clefts of the Atlas.' *PLoS One* 10 (9): e0136550.
- Rodríguez-Vidal, Joaquín, Francesco d'Errico, Francisco Giles Pacheco, Ruth Blasco, Jordi Rosell, Richard P. Jennings, Alain Queffelec, et al. 2014. 'A Rock Engraving Made by Neanderthals in Gibraltar.' *Proceedings of the National Academy of Sciences of the United States of America* 111 (37): 13301–306.
- Roebroeks, Wil, Mark J. Sier, Trine Kellberg Nielsen, Dimitri De Loecker, Josep Maria Parés, Charles E. S. Arps, and Herman J. Mücher. 2012. 'Use of Red Ochre by Early Neandertals.' *Proceedings of the National Academy of Sciences of the United States of America* 109 (6): 1889–94.
- Ruebens, Karen. 2013. 'Regional Behaviour among Late Neanderthal Groups in Western Europe: A Comparative Assessment of Late Middle Palaeolithic Bifacial Tool Variability.' *Journal of Human Evolution* 65 (4): 341–62.
- Sánchez-Quinto, Federico, and Carles Lalueza-Fox. 2015. 'Almost 20 Years of Neanderthal Palaeogenetics: Adaptation, Admixture, Diversity, Demography and Extinction.' *Philosophical Transactions of the Royal Society of London. Series B, Biological Sciences* 370 (1660): 20130374.
- Sankararaman, Sriram, Swapan Mallick, Nick Patterson, and David Reich. 2016. 'The Combined Landscape of Denisovan and Neanderthal Ancestry in Present-Day Humans.' *Current Biology: CB* 26 (9): 1241–47.
- Santos, José Ignacio, María Pereda, Débora Zurro, Myrian Álvarez, Jorge Caro, José Manuel Galán, and Ivan Briz i Godino. 2015. 'Effect of Resource Spatial Correlation and Hunter-Fisher-Gatherer Mobility on Social Cooperation in Tierra Del Fuego.' *PLoS One* 10 (4): e0121888.

- Sazzini, M., G. Schiavo, S. De Fanti, P. L. Martelli, R. Casadio, and D. Luiselli. 2014. 'Searching for Signatures of Cold Adaptations in Modern and Archaic Humans: Hints from the Brown Adipose Tissue Genes.' *Heredity* 113 (3): 259–67.
- Shipman, Pat. 2015. 'How Do You Kill 86 Mammoths? Taphonomic Investigations of Mammoth Megasites.' *Quaternary International: The Journal of the International Union for Quaternary Research* 359–360 (March): 38–46.
- Sikora, Martin, Andaine Seguin-Orlando, Vitor C. Sousa, Anders Albrechtsen, Thorfinn Korneliussen, Amy Ko, Simon Rasmussen, et al. 2017. 'Ancient Genomes Show Social and Reproductive Behavior of Early Upper Paleolithic Foragers.' *Science* 358 (6363): 659–62.
- Sinclair, Anthony. 2015. 'All in a Day's Work? Early Conflicts in Expertise, Life History and Time Management.' In: Fiona Coward, Robert Hosfield, Matt Pope, and Francis Wenban-Smith (eds.) Settlement, Society and Cognition in Human Evolution: 94–116. Cambridge: Cambridge University Press.
- Slimak, Ludovic, and Yves Giraud. 2007. 'Circulations Sur Plusieurs Centaines de Kilomètres Durant Le Paléolithique Moyen. Contribution à La Connaissance Des Sociétés Néandertaliennes.' Comptes Rendus. Palevol 6 (5): 359–68.
- Smith, Daniel, Mark Dyble, Katie Major, Abigail E. Page, Nikhil Chaudhary, Gul Deniz Salali, James Thompson, Lucio Vinicius, Andrea Bamberg Migliano, and Ruth Mace. 2019. 'A Friend in Need Is a Friend Indeed: Need-Based Sharing, Rather than Cooperative Assortment, Predicts Experimental Resource Transfers among Agta Hunter-Gatherers.' Evolution and Human Behavior: Official Journal of the Human Behavior and Evolution Society 40 (1): 82–89.
- Spikins, Penny. 2015a. *How Compassion Made Us Human*. Barnsley: Pen and Sword.
- Spikins, Penny. 2015b. 'The Geography of Trust and Betrayal: Moral Disputes and Late Pleistocene Dispersal.' *Open Quaternary* 1 (1). Available at: http://www.openquaternary.com/articles/10.5334/oq.ai/print.
- Spikins, Penny, Jennifer French, Seren John-Wood and Calvin Dytham. 2021. 'Theoretical and Methodological Approaches to Ecological Changes, Social Behaviour and Human Intergroup Tolerance 300,000 to 30,000 Bp.' *Journal of Archaeological Method and Theory* 28: 53–75.
- Spikins, Penny, Gail Hitchens, and Andy Needham. 2017. 'Strangers in a Strange Land? Intimate Sociality and Emergent Creativity in Middle

Palaeolithic Europe.' In: G. Warren and B. Finlayson (eds.) *The Diversity of Hunter-Gatherer Pasts*. Oxbow.

- Spikins, Penny, Andy Needham, Barry Wright, Calvin Dytham, Maurizio Gatta, and Gail Hitchens. 2018. 'Living to Fight Another Day: The Ecological and Evolutionary Significance of Neanderthal Healthcare.' *Quaternary Science Reviews* 217: 98–118.
- Spinapolice, Enza Elena. 2012. 'Raw Material Economy in Salento (Apulia, Italy): New Perspectives on Neanderthal Mobility Patterns.' *Journal of Archaeological Science* 39 (3): 680–89.
- Sykes, Rebecca M. Wragg. 2012. 'Neanderthals 2.0? Evidence for Expanded Social Networks, Ethnic Diversity and Encultured Landscapes in the Late Middle Palaeolithic.' In: Karen Ruebens, Iza Romanowska, and Rachel Bynoe (eds.) Unravelling the Palaeolithic: Ten Years of Research at the Centre for Archaeology of Human Origins. University of Southampton Archaeology Monograph Series.
- Sykes, Rebecca Wragg. 2020. *Kindred: Neanderthal Life, Love, Death and Art.* Bloomsbury.
- Tomasso, Antonin, and Guillaume Porraz. 2016. 'Hunter-Gatherer Mobility and Embedded Raw-Material Procurement Strategies in the Mediterranean Upper Paleolithic.' *Evolutionary Anthropology* 25 (3): 164–74.
- Trinkaus, Erik. 2018. 'An Abundance of Developmental Anomalies and Abnormalities in Pleistocene People.' *Proceedings of the National Academy of Sciences of the United States of America* 115 (47): 11941–46.
- Vanhaeren, Marian, and Francesco d'Errico. 2006. 'Aurignacian Ethno-Linguistic Geography of Europe Revealed by Personal Ornaments.' *Journal of Archaeological Science* 33 (8): 1105–28.
- Wenzel, George W. 2009. 'Canadian Inuit Subsistence and Ecological Instability—if the Climate Changes, Must the Inuit?' *Polar Research* 28 (1): 89–99.
- Whallon, Robert. 2006. 'Social Networks and Information: Non-"utilitarian" Mobility among Hunter-Gatherers.' *Journal of Anthropological Archaeology* 25 (2): 259–70.
- White, Randall. 2007. 'Systems of Personal Ornamentation in the Early Upper Palaeolithic: Methodological Challenges and New Observations.' In:
 P. Mellars (ed.) *Rethinking the Human Revolution: New Behavioural and Biological Perspectives on the Origin and Dispersal of Modern Humans*: 287–302. McDonald Institute for Archaeological Research.

- Wiessner, Polly. 2002a. 'Taking the Risk out of Risky Transactions: A Forager's Dilemma.' In: Frank K. Salter (ed.) *Risky Transactions: Trust, Kinship, and Ethnicity*: 21–43. Oxford: Berghahn Books.
- Wiessner, Polly. 2002b. 'Hunting, Healing, and Hxaro Exchange: A Long-Term Perspective on !Kung (Ju/'hoansi) Large-Game Hunting.' Evolution and Human Behavior: Official Journal of the Human Behavior and Evolution Society 23 (6): 407–36.
- Wiessner, Polly. 2014. 'Embers of Society: Firelight Talk among the Ju/'hoansi Bushmen.' *Proceedings of the National Academy of Sciences of the United States of America* 111 (39): 14027–35.
- Zilhão, João. 2014. 'The Neanderthals, Evolution, Palaeoecology and Extinction.' In: Vicki Cummings, Peter Jordan, and Marek Zvelebil (eds.) *The Oxford Handbook of the Archaeology and Anthropology of Hunter-Gatherers*. Oxford University Press. DOI: https://dx.doi.org/10.1093/oxfo rdhb/9780199551224.013.054.

Conclusions

What have we learnt?

The origins of our uniquely human emotional connection are rarely central to any discussion, as we have seen in the Introduction. This is, perhaps, at least in part, because our human emotions are all too often seen as a weakness, particularly as they may prompt us to behave in ways that may seem against our rational self-interest. Certainly, our emotional connections to others can make us vulnerable in certain ways. Compassion may prompt us to expend precious effort helping others, our need for belonging makes us vulnerable to loneliness, and our emotional sensitivities make us prone to suffer in many different ways. However, rather than being weaknesses, we have seen that it is in these vulnerabilities that an unrecognised shared human strength lies. Only if we feel moved by others' pain or plight will we be motivated to respond to our vulnerable young or care for adults needing our help. Only if we feel moved by strangers, and care about their wellbeing, will we be motivated to extend our world to form communities, and to connect in new ways to animals and things around us. Only if we are sensitive to the animals, as well as the people around us, will we be able to make new emotional connections. Without our uniquely human emotional connections we would not have thrived as a species.

We have seen, throughout our discussions, that our human ancestors were more emotionally sensitive than our current interpretations of human origins allow for. Today, we know that we care deeply about the wellbeing

How to cite this book chapter:

Spikins, P., 2022. *Hidden Depths: the origins of human connection*. Pp. 433–442. York: White Rose University Press. DOI: https://doi.org/10.22599/HiddenDepths.k. License: CC BY-NC 4.0 of people close to us. As we have seen in Chapters 1 and 2 of Part 1, this remarkable depth of human motivation to help others comes from a very distant past, set within pressures to become more collaborative early on in our evolutionary history. We are also acutely aware of how others feel and think about us. As we have seen in Chapter 3 of Part 1, this sensitivity comes from the significance of relationships based on trust and the increasingly significant importance of our social moral reputation in others' eyes. We are also, above all, profoundly emotionally vulnerable. Not only are we vulnerable to emotional disorders, as we typically conceive of them, but, more than this, as we have seen in Part 2, we are sensitive to the damaging effects of loneliness and isolation. We only thrive in contexts of genuine care and connection, and seek out new forms of emotional connection whenever and wherever these may be lacking. As we have seen in Part 3, our peculiarly acute emotional sensitivities were in no way predestined but rather one option of many, a road that we might easily not have taken.

The significance of emotional vulnerabilities and sensitivities to the strength of our human connections is, in many ways, not a popular narrative. It would be far more comforting to see ourselves as individually resilient. However, the converse is perhaps a more realistic view. Our sensitivities and emotional vulnerabilities are not simply key to who we are as humans but are also a defining feature of our evolutionary success.

Through the chapters of this volume, we have also seen that changes in emotional capacities, rather than primarily intelligence or brain size, were far more significant to our evolutionary story than has been recognised, and were likely to have been a driving factor in two major transitions in human evolution.

Changes in emotional relationships within groups, rather than in rational thinking abilities, are, here, seen as key to the emergence of the genus *Homo*. This key transition occurred after 2 million years ago and involved movement into a new ecological niche dependent on collaborative hunting and collaborative infant care, as well as on care for illness and injury. Increasing brain size in this period is here argued to be an adaptation to the complexities of new relationships based on trust and emotional responses to vulnerability within a context of small and highly collaborative social groups, rather than some predetermined element of our hominin

past. Furthermore, the driving factors behind key transformations are changes in emotional connections, allowing new commitments to both individuals and to whole groups. Moreover, this key transition is related to changes in emotional tendencies and capacities that brought early humans closer to highly collaborative social mammals, rather than elevating them above nature.

When it comes to the more recent transition around the emergence, and subsequent expansion, of our own species in Africa, after 300,000 years ago, it is once again changes in emotional capacities, rather than hard elements of cognition, that play the most significant role. New levels of intergroup tolerance make new types of connections between different groups possible, buffering local shortfalls in resources and providing a mechanism for the spread of innovations. Reduced stress reactions and heightened social sensitivity open up a window for new externally focused relationships whilst also bringing new vulnerabilities to loneliness or a lack of belonging. As in the earlier transition occurring after 2 million years ago, rather than being extraordinary, these changes in emotional dispositions are also seen in other highly social species.

Here, we argue that these two transitions were situated within changes in ecology, and responses common to other species, rather than some human exceptionalism. Adaptations in emotional disposition towards a broader response to vulnerability and emotional investments in the whole social group are argued to play a key role in changes in social relationships that occur in the emergence of genus *Homo*, much like similar adaptations in social carnivores. In turn, changes towards more externally tolerant emotional dispositions are key to the emergence of our own species, much like transformations seen in species that become more tame. Of course, complex technology, language and culture must have played a role in these transitions. Nonetheless, without the transformation in social relationships brought about through changes in emotional dispositions none of these developments would have been possible.

What makes this interpretation different?

This is not an interpretation that necessarily fits neatly within accepted narratives of human origins. Firstly, this is no neat progression towards some pinnacle of adaptation. Changes occurred in a series of stops and starts. Some elements of what we recognise as our most human emotions appeared early in the evolutionary record: our response to vulnerabilities in those we love; our willingness to take risks on behalf of others; our sensitivity to the wellbeing and development of infants. Others occurred much later, and we argue here that what we recognise as our human capacities to extend care and altruism towards strangers, to develop caring connections across distant relationships, emerged much later and more recently.

Secondly, the past is here seen as a series of branches and connections rather than steps along a ladder. Whilst members of the genus *Homo* travelled their own emotionally collaborative branch, other hominins, such as the paranthropines, equally viable for over a million years, were less interdependent, and were less dependent on hunted or scavenged meat. Likewise, in their different ecological conditions in Eurasia, other archaic humans such as Neanderthals were under less selective pressure to focus outwards emotionally and, in turn, were perhaps even more committed to caring within their close-knit groups. By implication, our evolutionary past may have been different ecological situations. We might, for all we know, in a different evolutionary past have become less dependent on others around us for a sense of belonging or emotional support than we are today, be less interested in what lies outside our own small social group, or be different in all kinds of ways.

Thirdly, in this evolutionary history, changes in emotional capacities brought us *closer to*, rather than *further away from*, other animals. Changes, firstly, in our response to vulnerability and, secondly, in our friendliness toward strangers, are key to what makes us human. However, they do not make us further away from other animals or nature in general. Rather, these are shifts in focus, and ones that in many ways bring us closer to other animals.

Perhaps most significantly, an emphasis on our emotional minds as central to our evolutionary history is relatively new. No one would argue that language, technical intelligence or our highly complex culture are not significant in our evolutionary history, nor that they are not key elements that mark us as different from other animals. Yet these capacities have been given priority in our evolutionary story for far too long. Our emotional minds, and the role they play in our human connections, may be more important *to the better part of our natures* and, as such, deserve greater attention in our evolutionary story.

Some of this may feel challenging.

The emphasis we see here on the biological basis for emotional motivations and their influence on behaviour may feel uncomfortable, particularly amongst those who might argue that emotions are a product of culture and not biology. Here, again, no one would deny that conscious choice or accepted cultural norms play an important role in how we behave, or that rationality is key to how we think, or that emotions are affected deeply by individual and social circumstance. Our physiology, emotional capacities, thoughts and cultures interact with each other in complex ways. Emphasising the influence of the biological basis of our minds on who we are is not to see this as a predetermined genetic blueprint but to recognise that rational thought is grounded in physical experiences and incorporates feeling, and that the biological basis of our emotions play a role in who we are as humans.

The concept of distinct, and emotionally different, hominid branches as largely equal options, surviving or declining often through the vagaries of chance, can also feel disconcerting. Whilst we used to view Neanderthals as inferior, and now feel more uncomfortable in doing so, it has instead become fashionable to see them as so similar to ourselves as to be effectively the same. Responding to the challenge of difference by denying it is, however, too easy. The difference we outline here between Neanderthals and modern humans, related to emotional capacities and tendencies, may not be related to intelligence or culture. However, to consider this difference as about equally weighted options, much like those we see between relatives in canids or non-human primates may, nonetheless, create tension. Yet, the existence of different evolutionary branches and different possibilities for humans in the past seems important. It adds even greater weight to the argument that we need to be better at understanding not just how other species can be equal but different, rather than simply the same as ourselves, but how this holds true for other *people* around us as well.

A more nuanced appreciation of diversity is also key to the portrayal here of autism, and other elements of cognitive difference, not as disorders as much as adaptations to new collaborative moralities in which different individuals fulfil different roles. An autistic mind is different, but not better or worse, than a neurotypical one and this itself can be a challenging narrative, particularly where many see autistic individuals as less social, rather than differently social. The principle of *different but equal* can be difficult to accept where narratives of superiority often feel more comfortable.

When we are used to narratives of human origins that stress our superiority, it can be hard to view our emotional connections to each other as, in some ways, similar to those of animals that we share our lives with as inferiors, such as dogs. Yet it might be important to acknowledge that the same pressures towards interdependence in social carnivores that led to their close emotional bonds, willingness to defend each other, share risks in finding resources and share resources themselves, and care for vulnerable infants and adults, also played an important role in our evolutionary past. Equally, our profound sensitivities to each other's feelings, our need for affection and belonging, were also a response to similar pressures felt during domestication to forge close emotional bonds through vulnerability.

Whether we have succeeded in genuinely moving away from traditional ideas of human origins as about a progression towards some superior being, of course, remains to be seen. However, there can scarcely be a more important moment to reflect on our origins and what they mean for today.

Focusing on the significance of emotions, and with them on emotional vulnerabilities, allows us to question many developments typically portrayed as key human achievements. A reappraisal of the appearance of art, aggregations and the domestication of wolves situates humans in these processes as both remarkable and, at the same time, emotionally vulnerable and deeply influenced by biology. These reappraisals can be uncomfortable. The rise of elaborate art and personal ornamentation in Ice Age Europe is here interpreted, at least in part, as emerging through new emotional insecurities, a concept that may not mesh well with ideas of art as a symbol of elevated cognition and aesthetics. The rise of large-scale social networks associated with the emergence of our own species is not here seen as evidence of a new social ability but rather new needs for connection and belonging arising from new emotional vulnerabilities. This may be a difficult message, given how much more pleasing it feels to be seen as a species with unique and elevated levels of social intelligence rather than one uniquely socially needy. Likewise, that the 'domestication' of wolves is here argued to be a response to shared emotional needs and sensitivities between wolves and humans, rather than human innovative flair, presents ourselves in a more emotionally vulnerable light than is typical.

There can hardly be a more important time to recognise, in the face of climate change, that we are not elevated above other species, nor are we invulnerable. By highlighting what connects us to the rest of nature, and the complex paths of different but equal evolutionary options, we may be at least beginning this process. Those motivations that make us sacrifice for the good of others come not from some elevation above a natural world of competition but rather from a commonality with many highly social animals. Those motivations that make us reach out despite differences, or connect across borders, are equally rooted in a biology common to some other animals. At our best, we are part of nature.

The significance of our emotional sensitivities and vulnerabilities also makes more sense of our existence in a modern world. We have seen that our interdependence, and those connections we create through emotional vulnerabilities, rather than any individual independence, was key to making us human. Throughout our evolutionary history, humans increasingly needed each other more intensely, not just practically but also emotionally. This was key to the formation of close-knit collaborative groups and networks, not just an unfortunate side effect. By recognising the importance of emotions to our uniquely strong and wide-ranging connections and uniquely human means of collaboration, we must at the same time acknowledge the significance of our sensitivity to others' pain or distress, as well as that to loneliness or a lack of social recognition.

There is, of course, a lot more to find out. We cannot help but wonder about what different emotional biology may have characterised the many different hominin species in the past. As we add increasing complexity to our evolutionary tree, different types of social relationships, with perhaps no parallels today, may emerge. Equally, whilst we would be mistaken to pit culture against biology in our explanation of behaviours, we are left wondering

about what relationships between these two realms motivated individuals in the past – to what extent any Neanderthal's motivations to care for the vulnerable were driven by how they felt or by how they were expected to behave, for example. There is also far more to know about interpersonal variability in emotional responses and capacities. It seems probable that, as much as today, some individuals in the past were deeply connected to objects that provided them with a sense of comfort or to animals that provided emotional support and companionship, whilst others felt little of these needs or responses. Some were without doubt more caring or more emotionally vulnerable than others. A perspective on past societies that integrates emotional variability may yet be to come.

There has been a simplification of many complex issues, and an overview of detailed evidence in order to achieve an understanding of the broad pattern of our human origins, and many of these arguments would benefit from greater depth. We have neither attempted to disaggregate different complex emotions, such as gratitude or shame, nor separated the nature of our close emotional connections into different ways we view love, such as romantic or parental, or close affection between friends. There is also much more that could be said about the relationship between emotions, bodies and touch. Furthermore, the details of this new narrative are bound to change with new findings, and some arguments presented here maybe overturned in future. However, I hope that the significance of our human emotional motivations towards others, and *the better part of our natures*, remains.

Why should this new version of our evolutionary past matter for the future?

Important insights gained from the hidden depths of our evolutionary past may help us navigate our futures.

The long timescales of our distant past give us new perspectives. Thinking of our evolutionary past as a testbed of what works to foster our shared survival against the odds shows that caring about others, and responding to their vulnerability, has been the most successful long-term strategy of all. This is most obvious in simple economics. People are most likely to survive where strong bonds provide the give and take that means that others are around to help in hard times. Less obviously, however, it is only in environments that are socially and emotionally supportive that we develop the levels of safety and confidence that prompt us to be motivated to help others. This matters for the future. As much as we need practical solutions to climate change, or other threats, we need these insights to develop social and emotional solutions as well.

This is not what we expected to find. We seem to find it easy to create stories about our evolutionary past to make ourselves feel superior or invulnerable but, on closer attention, these do not hold up to scrutiny. We like to think of ourselves as exceptional and above other living things. Yet this is far from the case. Like other animals, we are vulnerable to what happens in the world around us. Moreover, it clear that the processes that drove how our emotional connections evolved have much in common with those seen in other social animals. In many ways, we have travelled on a journey alongside these animals, not on an exceptional path away from them. We like to reassure ourselves of our intellectual superiority, perhaps imagining that this intellect will save us from whatever challenges we face. However, in the past, it has been our emotional bonds and our capacities to care for others that have fostered survival. We like to think of ourselves as independent. Yet, in reality, we are profoundly connected, not only in practical terms but also in how we feel. We may only rarely be entirely carried away by feelings such as compassion, guilt, sympathy or gratitude, yet they exert a surprisingly profound influence as an integrated part of our thinking. Even as infants, we guickly become aware of how others feel about us, and decide how to behave on the basis of our sensitivity towards others' feelings and how they might react. We are uniquely sensitive to the most subtle of facial expressions, to the barest hint of judgement or rejection, and to the slightest of social signs that others might approve or disapprove of us, for example. Viewing or experiencing courage, heroism or acts of supreme altruism elevates us, profoundly inspiring us to do things for a greater good. Yet, fear of failure, the concepts of honour or respect, and the prospect of loneliness drive us to all kinds of often unhealthy or dangerous extremes. We suffer in a very physiological sense if we cannot exercise our natural tendencies to care for others, and be cared for, and to belong and be appreciated. Indeed, we are only just beginning to recognise our profound need for genuine emotional connection, and not superficial social interactions, tweets or influence.

In the hidden depths of the distant archaeological record we can see that our emotional sensitivities, so long derided as weakness, are actually our greatest strengths, albeit strengths that needs nurturing. We are innately wired to care for living and non-living things, to seek emotional comfort and to reach out to form connections. When the going gets tough, we tend to help each other. But we were never meant to be individually resilient, and we struggle to find the courage to help others, to explore new ideas and to be creative without the genuine emotional connections we need. We cannot hope to become grounded, courageous and committed to shared goals unless we create the structures that foster supportive relationships and provide us with safe havens of comfort in nature, animals and even cherished things.

Today, we face some of the most serious challenges we have ever experienced. As well as the direct effects of climate change, bringing pressures on land and resources, and the impacts of new diseases, we also face entrenched hatreds, rising inequality and the emotional pressures brought about by experiencing ecological disintegration. However, it has been old narratives about who we are that played a role in creating many of the problems which we face. It is not difficult to see that cultures that elevate selfishness, inequality and exploitation of natural resources have been supported by ideas of innate human competitiveness, invulnerability and superiority over nature. If we can look beyond these assumptions and recognise a previously hidden past of connection, caring and sensitivity, we could harness the significance of these connections and vulnerabilities in creating resilient communities. We might begin to reframe who we are and, in turn, change the world that we create around us.

Index

Page numbers in *italic* indicate figures and in **bold** indicate tables.

A

Aché hunter-gatherers 108, 109, 140, 407 affective empathy 44, 49, 55, 133 archaic and early modern humans 99 australopithecines 82 early Homo 86, 88, 90 African wild dogs 49, 348, 394 aggression, and rogens and 184 Agta hunter-gatherers 408 Aka hunter-gatherers 304, 314 alliance networks see social networks. alloparenting see collaborative parenting. Alouatta see howler monkeys. Altai Mountains, Siberia 399 Altamira, Spain 403

altruism see empathy, compassion and generosity. Altxerri, Spain 318 Amud cave, Israel 399 anaemia 84 Anbarra hunter-gatherers 299, 304, 309 androgens 51, 53, 182, 183, 184, 353, 367, 413 animals as imaginary friends 267 cherished objects in form of 257, 258, 268, 269, 271, 274, 278, 279 early evidence of relationships with 105, 323 in art and artefacts 276, 278, 279.317 see also dogs; social mammals. animistic traditions 307, 315

apes consolation 27 gibbons 79, 80, 185 gorillas 185 helping behaviours 37, 42 insights into evolution of human empathy 36, 38, 45 responses to death 30, 31 sexual dimorphism 185, 186 theory of mind 41 see also bonobos; chimpanzees. archaeological evidence 5 craniofacial changes 231 early modern human community relationships 400, 405 group size in early humans 176 inbreeding 176, 400 intergroup interactions 176, 178, 231, 233 Neanderthal community relationships 396, 405 proliferation of non-functional objects 260, 274, 277, 278, 279 raw material movements 176. 178, 231, 397, 403 sensitivity to reputation 146, 147 wolf domestication 312, 316, 357 see also art and artefacts; care for vulnerable adults. Ardipithecus 77 arm injuries 80, 96 art and artefacts 132 aesthetics of 146, 147 autistic artists 153 cave and rock art 131, 132, 318, 400, 402 dogs and wolves in 317 earliest evidence for stone tool use 84 early evidence of relationships with animals 105, 323 infant-like proportions 106

Neanderthals 105, 106, 262, 400, 401, 402, 416 portable art and ornamentation 260, 274, 277, 278, 279, 318, 400, 401, 403 proliferation of symbolic objects 260, 274, 277, 278, 279 raw material movements 176, 178, 231, 397, 403 therianthropic artefacts 276, 277, 280 assisted childbirth 97, 106 attachment insecurity 236, 238 attachment objects see cherished personal possessions. Aubesier 11 fossil 96 Australian indigenous peoples dingoes and 298, 299, 304, 308, 324 food sharing 103 lack of dogs art 318 reputation 140 social gatherings 410 australopithecines 77, 78, 82, 106, 186, 196 see also paranthropines. Australopithecus africanus 77,81 Australopithecus sediba 78, 81 autism spectrum condition 150, 153 avoidance behaviour, changes in 183, 184, 193 Awá hunter-gatherers 274 Awajishima Monkey Centre, Japan 79

В

baboons 85, *179*, 191, 192, 194 Baka hunter-gatherers 98, 196 bats 34, **35** Bayaka hunter-gatherers 240, 408 beads 262, 275, 279, 403 Berekhat Ram figurine 106, 261 beta endorphins 53, 182, 183, 224, 310 bifaces aesthetics of 146, 147 elephant bone 105, 323 birds importance to Neanderthals 105, 323 social intelligence 144 birth assistance 97, 106 Blombos Cave, South Africa 261 bone tools 105, 323 Bonn-Oberkassel, Germany 314 bonobos androgen responses 189 birth assistance 97 comparison with chimpanzees 350, 352, 353, **356**, 366, 394, 395 consolation 27 eye gaze 367 helping behaviours 37, 42 inhibitory control 149 insights into evolution of human empathy 36,45 play 149 self-domestication 226, 366 tolerance 20, 173, 180, 189, 203, 350, 352, 353, **356**, 366 tools 354 tooth loss 85 Border Cave, South Africa 262 Boxgrove, England 357 brain size, early Homo 89, 90, 347, 373 burial practices 105 cat burials 317 dog burials 105, 313, 316 early Homo 91 early modern humans 98

fox burials 317 grave goods 262 Neanderthals 75, *94*, 98, 105

С

Callitrichidae see marmosets; tamarins. Cap Grand, France 399 care for vulnerable adults 71 archaic and early modern humans 91, 94, 99 australopithecines 77,82 early Homo 82, 88, 90 implications for other human traits 106, 107 interpretation challenges 79, 99, 101, 103 other realms of evidence and 104 cat burials 317 cave and rock art 131, 132, 318, 400, 402 Cercopithecidae see monkeys. cerebellum 391, 392 Châtelperronian industries 262 Chauvet cave, France 131 cherished personal possessions 192 children's personified objects 241, 257, 258, 268, 271,274 common forms or features 271 cultural variations 272 in adulthood 241, 268, 270, 271 symbolic objects in archaeological record 260, 274, 277, 278, 279 childcare 22, 23, 51 care of dead infants 30, 32 Neanderthals 96, 418 see also collaborative parenting.

children and infants attachment insecurity 237 empathy, compassion and generosity 22, 25, 27, 40, 42 imaginary friends 241, 265, 266 personified objects 241, 257, 258, 268, 271, 274 sensitivity to emotional motivations 135 theory of mind 41 chimpanzees adopting infants 35, 241 androgen responses 186, 188, 190 autistic traits 152 care of dead infants 30, 31 comparison with bonobos 350, 352, 353, **356**, 366, 394, **395** Down's syndrome infant 92 food sharing 23, 51 grooming 37, 38 helping behaviours 37, 42 inhibitory control 149 injuries 80 insights into evolution of human empathy 36, 38, 45 mutualistic altruism 34 novelty seeking 196 pant hoots 180 play 149 reciprocal altruism 34 responses to death 30, 31, 105 sensitivity to emotional motivations 136 sexual dimorphism 186 social intelligence 144, 145 social networks 175, 370 targeted helping 29 teaching behaviours 146 territorial aggression 174, 186, 188 theory of mind 41 tolerance 20, 174, 186, 188, 190, 196, 350, *352*, *353*, **356**, 366 see also bonobos.

tools 354, 417 Cis-Baikal, Siberia 315, 316 cognitive empathy 28, 43, 44, 55, 133 archaic and early modern humans 99 early Homo 86, 88, 90 collaborative defence 33,46 collaborative hunting early Homo 84 early modern humans 403 mammoth hunting 403 modern hunter-gatherers 109,406 social mammals 33, 34, 42, 48, 354, 394 whale hunting 406 collaborative parenting early Homo 84, 89, 90 social mammals 19, 33, 46, 49,358 teaching behaviours and 146 compassion see empathy, compassion and generosity. compensatory attachments 192, 241 cherished objects in adulthood 241, 268, 270, 271 children's imaginary friends 241, 265, 266 children's personified objects 241, 257, 258, 268, 271,274 symbolic objects in archaeological record 260, 274, 277, 278, 279 competition, and rogens and 184 consolation 26, 42 convergent evolution between bonobos and humans 366 between dogs and humans 319, 320, 321, 322, 367

cortisol 182, 183, 190, 224, 360, 367 Corvus see ravens. Cova Foradà, Spain 97 COVID-19 pandemic 259, 273, 310, 374 coyotes 34 craniofacial anatomy changes in 134, 175, 226, 227, 231 dogs 226, 227 Neanderthals 227, 390, 391, 392 craniosynostosis 92 Cree people 410 cultural transmission of knowledge 144 cynodonts 21

D

'dandelions';dandelions 201 death, responses to 30 care of dead infants 30, 32 early Homo 91 Neanderthals 75 social mammals 31, 32, 105 decolonisation 390 Dederiyeh, Syria 98, 105 degenerative diseases see care for vulnerable adults. Denisovans 91, 393 depression 158, 199, 230, 236 Desmodontinae see vampire bats. digit ratios 186 Dinaledi Chamber, South Africa see Rising Star Cave system, South Africa. dingoes 30, 105, 298, 299, 304, 308, 324, 361, 362 Dmanisi, Georgia 85 dogs approach behaviours 197, 200, 228, 367

as form of technology 302, 303, 304, 309, 313 attachment insecurity 236 attachments to objects 263 breastfeeding of puppies 306, 309 burials of 105, 313, 316 care for ill dogs 314 comparison with wolves 356, 359, 360, 361, **365**, 394, **395** consumption of 305 craniofacial anatomy 226, 227 dingoes 30, 105, 298, 299, 304, 308, 324, 361, 362 disdain and abuse of 304 emotional role of 306, 310 emotional vulnerabilities 323, 362 evolutionary convergence in dogs and humans 319, 320, 321, 322, 367 eye gaze-based bonding 197, 360 generalised reciprocal altruism 35 hormones 51, 197, 200, 360, 367 in art and artefacts 317 in modern industrialised contexts 310 interbreeding with wolves 312, 326 mating system 358 modern hunter-gatherers and 298, 299, 300, 301, 302, 303, 307, 314, 324 sensitivity to emotional motivations 136 social sensitivity 323, 362, 368, **395** stress reactivity 191, 192, 193, 360, 367 tolerance 191, 192, 193, 197, 200, 228, 356, 359, 360, 361, 365 see also wolf domestication. Dolní Věstonice, Czech Republic 98 dolphins 28, 29, 31

domestication 223 anatomical changes 225, 226, 227 cortisol and 191 human self-domestication 225, 227, 366 silver foxes 223, 228 see also wolf domestication. dopamine 23, 46, 53, 182, 183, 193, 224, 416 dopamine receptor genes 197 Down's syndrome 92

E

eagle talon artefacts 105, 401 early Homo affective empathy 86, 88, 90 brain size 89, 90, 347, 373 burial practices 91 care for vulnerable adults 82, 88,90 cognitive empathy 86, 88, 90 collaborative hunting 84 collaborative parenting 84, 89, 90 different evolutionary pathways 347 digit ratios 186 group size 176 meat eating 83, 84, 89, 90, 147, 177, 194 relationships with animals 105 reputation 136, 137, 138 responses to death 91 sexual dimorphism 186 social networks 175 ecological pressures 53, 56, 82, 89, 203, 233, 346 economics students 237 Efe hunter-gatherers 108 Ein Mallaha, Israel 317 Ein Qashish, Israel 399 El Sidrón, Spain 95, 97, 196, 397, 399,400

elephants 27, 28, 29, 30, 31, 105, 175, 323 emotional commitments see trust and emotional commitments. emotional contagion 26 emotional dispositions chimpanzees and bonobos compared 394, **395** wolves and African wild dogs compared 394 wolves and dogs compared 394, 395 emotional vulnerabilities 110, 141, 234, 235, 238, 370, 374 dogs 323, 362 see also compensatory attachments. empathy, compassion and generosity 19 affective empathy 44, 49, 55 animal comparisons 27, 36, 42, 44,49 children and infants 22, 25, 27, 29, 40, 42 cognitive empathy 28, 43, 44, 55 consolation 26, 42 emotional contagion 26 helping behaviours 24, 28, 32, 35, 37, 42 neurobiology of 21 responses to death 30, 32 selection pressures 31, 35, 50, 54 stages in evolution of 25, 36, 42 see also care for vulnerable adults. evolutionary pathways in tolerance 343 chimpanzees and bonobos compared 350, 352, 353, **356**, 366 convergence in bonobos and humans 366

convergence in dogs and humans 319, **320**, **321**, *322*, 367 different pathways in human evolution 347, 366, 369 implications of new perspective 372 wolves and African wild dogs compared 348 wolves and dogs compared **356**, *359, 360, 361*, **365** eye gaze 197, *360*, 367

F

face shape changes 134, 226, 227, 231 facial expressions 134, 236, 367 fear, reductions in 190 Font de Gaume, France 318 food sharing modern hunter-gatherers 103, 109 social mammals 23, 33, 51 foxes 191, 225 burials of 317 silver 223, 228

G

generalised reciprocal altruism 35 generational intervals 418 generosity 188 see also empathy, compassion and generosity. genetic evidence autistic traits in primates 152 generational intervals 418 group size in early humans 176 hormones and tolerance 182 inbreeding 176 interbreeding of human species 233 intergroup movement 196, 400, 403

wolf domestication 312, 326 giant gelada baboons 84 gibbons 79, 80, 185 glucocorticoids 182, 183, 190, 224, 360, 367 goal seeking exploration 193 Gombe National Park, Tanzania 187 Gorham's Cave, Gibraltar 402 Gorilla see gorillas. gorillas 185 gratitude 40, 230 grave goods 262 group selection 35 group size, early Homo 176 Guattari 1 fossil 96 quilt 142

Н

Hadzabe hunter-gatherers 302 Hadza hunter-gatherers 103, 407 handaxes aesthetics of 146, 147 elephant bone 105, 323 head injuries 96 healthcare provisioning see care for vulnerable adults. helping behaviours 24, 28, 32, 35, 37.42 see also care for vulnerable adults. Herto, Ethiopia 231 hibernation 348, 391 Hohle-Fels, Germany 276 Hohlenstein-Stadel, Germany 276, 277 Hominoidea see apes. Homo erectus 85, 86, 87, 102, 231 Homo ergaster 85, 88, 102 Homo floresiensis 91, 393 Homo heidelbergensis 413 Homo longi 91

Homo luzonensis 393 Homo naledi 90, 91, 186, 231, 347, 373, 393 Homo sapiens neanderthalensis see Neanderthals. Homo, early see early Homo. hormones 7 androgens 51, 53, 182, 183, 184, 353, 367, 413 beta endorphins 53, 182, 183, 224, 310 changes in approach behaviour and 183, 193, 367 changes in avoidance behaviour and 183, 184, 193 cortisol 182, 183, 190, 224, 360, 367 dogs 51, 197, 200, 360, 367 dopamine 23, 46, 53, 182, 183, 193, 224, 416 empathy and 22, 23, 46, 50 alucocorticoids 182, 183, 190, 224, 360, 367 oxytocin 22, 23, 46, 51, 146, 182, 183, 198, 224, 236, 310, 353, 360, 367 serotonin 198, 200, 224, 236 teaching behaviours and 51, 146 testosterone 51, 53, 182, 183, 184, 353, 367 tolerance and 181, 183, 354 vasopressin 23, 52, 182, 183, 224 howler monkeys 191 HPA (hypothalamic-pituitaryadrenal) axis 53, 224, 321, 360, 367 human-animal artefacts 276, 277, 280 hunter-gatherers, modern care for vulnerable adults 88, 98, 109 cherished possessions 273

collaborative hunting 109, 406 coping with emotional vulnerabilities 239 dogs and 298, 300, 301, 302, 303, 307, 314, 324 food sharing 103, 109 food sources 89 inhibitory control 150 injuries 80 intergroup violence 188, 189 motivations for helping 103 novelty seeking 196 reputation 139 social networks 174, 370, 406, 408 whale hunting 406 xaro network 406, 408, 409 hunting see collaborative hunting. hyenas 28, 47, 89 Hylobatidae see gibbons. hyperostosis 84 hypervitaminosis 86, 102

I

lleret, Kenya 176 illness see care for vulnerable adults. imaginary friends 241, 265, 266 inbreeding 176, 196, 400 individual rational self-interest 237 infectious diseases 73, 88 inhibitory control 148 injuries arm 80,96 head 96 leg 80,95 see also care for vulnerable adults. interbreeding dogs and wolves 312, 326 human species 91, 196, 233

intergroup movements 196 australopithecines 196 early modern humans 403 Neanderthals 196, 400, 417 *see also* raw material movements. intergroup relationships *see* social networks; tolerance. Inuit 104, 150, 152, *301, 302, 307,* 406

J

Jebel Faya, Saudi Arabia 233 Jebel Irhoud, Morocco 231 Jo'huansi hunter-gatherers 140, 262, 406, 408, 409

Κ

Kalahari 232 Kibale National Park, Uganda 85, 145, 187 kin-based altruism 33, **35** KNM-ER 15000 fossil *see* Nariokotome Boy fossil. KNM-ER 1808 fossil 85, 88, 102 Koobi Fora, Kenya 85, 88 Koster site, Illinois 315 Krapina 37 fossil 96 Krapina 180 fossil 96 Krapina, Croatia 401

L

l'Hortus, France 95 La Chapelle-aux-Saints 1 fossil 93, 94 La Ferrassie 1 fossil 95 La Ferrassie 2 fossil 95 La Lazaret, France 357 La Quina 5 fossil 96 Le Closeau, France 313 leg injuries 80, 95 Lemuroidea *see* lemurs. lemurs 184, 347 Lezetxiki, Spain 398 life expectancy 106 limb injuries 80, 95, 96 lion-headed figure 276, 277, 280 lions 28 Loma de los Muertos, Patagonia 317 London Blitz 273 loneliness 110, 236, 241, 269 long-term goals, helping towards 41, 42 LuiKotale, Democratic Republic of Congo 173, 189 Lutrinae see otters. Lycaon pictus see African wild dogs.

Μ

Macaca spp see macaques. macagues 79, 80, 180 Makapansgat pebble 106 Malapa, South Africa 78 mammals as imaginary friends 267 cherished objects in form of 257, 258, 268, 269, 271, 274.279 early evidence of relationships with 105, 323 in art and artefacts 276, 278, 279, 317 see also dogs; social mammals. mammoth hunting 403 marmosets 19, 27, 35, 46, 51, 148 Martu hunter-gatherers 140, 304, 410 mate selection 36 material evidence see archaeological evidence.

Matinen hunter-gatherers 306 meat eating, early Homo 83, 84, 89, 90, 147, 177, 194 medicinal knowledge, Neanderthals 97 meerkats 23, 46, 51, 146 MH1 fossil 78, 81 Misliya cave, Israel 233 mongoose 28 monkeys autistic traits 152 empathy 26, 27, 35, 42, 46 inhibitory control 148 injuries 79,80 novelty seeking 194 pair bonding 19, 27, 46, 51 stress reactivity 191, 192 teaching behaviours 146 tolerance 179, 180, 191 tooth loss 85 monogamy 184 Montespan, France 313 morally discriminate helping 42 mortuary practices 30, 105 cat burials 317 dog burials 105, 313, 316 early Homo 91 early modern humans 98 fox burials 317 grave goods 262 Neanderthals 75, 94, 98, 105 mutualistic altruism 34, 35

Ν

Nariokotome Boy fossil 85, 87 Neanderthal 1 fossil 96, 390 Neanderthals 73, 91, 93, 387, 389 art and artefacts 105, 106, 262, 400, 401, 402, 416 as emotionally close-knit 413, 414 burial practices 75, 94, 98, 105 care for vulnerable adults 74, 92, 94

childcare 96, 418 community relationships 396, 405, 411, 414 craniofacial anatomy 227, 390, 391, 392 digit ratios 186 hibernation 348, 391 importance of animals to 105, 323 interbreeding with modern humans 233 intergroup movements 196, 400, 417 medicinal knowledge 97 raw material movements 397 relationships with animals 105 reproduction 418 stress reactivity 416 symbolism 262, 263, 400 'Ned 'fossil; Ned fossil 74 neocortex size 144, 175 neurobiology of empathy 21 of tolerance 181, 183 see also hormones. neurodiversity 150, 153 neuroendocrine responses see hormones. norepinephrine 224 novelty seeking 193,416

0

Ohalo 2 fossil 98 Olduvai, Tanzania 84, 147, 176 Olorgesailie, Kenya 84, 232 Omo 1 fossil 231 Onges hunter-gatherers 308 'orchids' 201 otters 28 oxytocin 22, 23, 46, 51, 146, 182, *183*, 198, 224, 236, 310, *353*, *360*, 367 oxytocin receptor genes 200

Ρ

Pad'-Kalashnikova, Siberia 315, 316 painted wolves, African see African wild dogs. pair bonding 19, 27, 46, 51, 53, 185,358 Pan paniscus see bonobos. Pan troglodytes see chimpanzees. Papio see baboons. paranthropines 84, 346 parietal cortex 391, 392 Pavonini see peacocks. peacocks 32 personal ornamentation see portable art and ornamentation. personal possessions see cherished personal possessions. perspective-taking 26, 28 see also theory of mind. 135 pets as compensatory attachments 241 see also dogs. Pintupi hunter-gatherers 103 plants, medicinal 97 Platyrrhini see monkeys. Pont d'Ambon, France 313 portable art and ornamentation 260, 274, 277, 278, 279, 318, 400, 401, 403 prairie voles 51, 184 Předmostí, Czech Republic 314, 403 primates, non-human see apes; bonobos; chimpanzees; monkeys. pygmy chimpanzees see bonobos.

Q

Quafzeh 11 fossil 261

R

rats 28, 29, 34, 35, 224 Rattus see rats. ravens 144 raw material movements 176, 178, 231, 397, 403 Razboinichya cave, Siberia 313 reciprocal altruism 34, 35 Repair Shop, The 259, 268 reputation 98, 103 aesthetics of artefact form and 146,147 costs of concern with 141 early human interdependence and 136, 137, 138 kindness versus cunning 141, 142 Rising Star Cave system, South Africa 90 risk-taking 193 robust australopithecines 84, 346 Roche-Cotard mask 106 Rogers teddy bear 257, 258 Romito child fossil 98

S

Salé, Morocco 96 self-control 148 self-domestication, human 225, 227, 366 Selk'nam hunter-gatherers 301 sensitivity to emotional motivations see trust and emotional commitments. serotonin 198, 200, 224, 236 serotonin receptor genes 269 sexual dimorphism 77, 185 sexual selection 36 shame 142, 230 Shanidar 1 fossil 73, 74, 94 Shanidar 3 fossil 95,96 shell artefacts 261, 262, 403 Shillourokambus, Cyprus 317 Shiwiar hunter-gatherers 88, 109 Shuwaymis, Saudi Arabia 318 silver foxes 223, 228 Sima de los Huesos, Spain 92 Skateholm, Sweden 315 Skhul V fossil 261 social brain theory 141, 142 social carnivores African wild dogs 49, 348, 394 collaboration 89 consolation 27, 28 inhibitory control 149 insights into evolution of human empathy 46, 48 kin-based altruism 33 play 149 selection pressures 54 targeted helping 28 see also wolves. social intelligence 37 versus kindness 141, 142 social isolation 241 social mammals adopting infants 35, 241 affective empathy 44, 49 cognitive empathy 43, 44 consolation 28 emotional contagion 26 empathy 21 food sharing 23, 33, 51 generalised reciprocal altruism 35 helping behaviours 37, 42 hormones 23, 46, 51 inhibitory control 149 insights into evolution of human empathy 27, 36, 42, 44, 49 kin-based altruism 33 mutualistic altruism 34 novelty seeking 194

pair bonding 19, 27, 46, 51, 53, 185,358 play 149 reciprocal altruism 34 responses to death 31, 32, 105 selection pressures 54 sensitivity to emotional motivations 136 sexual dimorphism 185 social intelligence 144, 145 social networks 175, 370 stress reactivity 190, 192 targeted helping 28 teaching behaviours 46, 51, 146 see also bonobos; chimpanzees; dogs; monkeys; wolves. social mentality theory 236, 238 social networks early Homo 175 early modern humans 400, 405, 414 modern hunter-gatherers 174, 370, 406, 408 Neanderthals 396, **405**, 411, 414 social reputation see reputation. social safeness 269, 270 social sensitivity 198, 200, 234, 235, 238, 368, 370, 374 dogs 323, 362, 368 spiritual beings 241, 268 Spy, Belgium 95 St Cesaire 1 fossil 96 Sterkfontein, South Africa 77 Stillwell II site, Illinois 315 stone tools aesthetics of 146, 147 earliest evidence for use of 84 raw material movements 176. 178, 231, 397, 403 stress reactivity 190, 193, 360, 367, 416 Stw 363 fossil 77, 81

Sunghir, Russia 98, 102, 403 Swartkrans, South Africa *87*, 102 symbolic objects 260, 274, *277*, *278*, **279**

T

Tabun 1 fossil 95 Taï forest, West Africa 188, 195 tamarins 46, 146, 148 targeted helping 26, 28, 42 teaching behaviours 46, 51, 144 teddy bears 257, 258, 268, 269, 271, 272, 278, **279** testosterone 51, 53, 182, 183, 184, 353.367 theory of mind 41, 133, 142, 146, 151, 357 see also cognitive empathy; perspective-taking. therianthropic artefacts 276, 277, 280 tolerance 171, 221 advantages of 230 changes in approach behaviour 183, 193, 367 changes in avoidance behaviour 183, 184, 193 constraints and disadvantages of 234, 235 human self-domestication 225, 227, 366 in human evolutionary past 174 physiological and emotional reactions to strangers 178, 183 selection pressures 203, 228, 233 see also evolutionary pathways in tolerance; social networks. tools bone 105, 323 chimpanzees and bonobos 354, 417

see also stone tools. toothlessness 85,96 toothpicks 97 torticollis 96 Trinil, Java 261 trust and emotional commitments 129 aesthetics of artefact form and 146, 147 costs of 141 cultural transmission of knowledge and 144 drive to understand emotional motivations 133 early human interdependence and 136, 137, 138 integration of different minds and 150 kindness versus cunning 141, 142 Tsimane hunter-gatherers 109, 189 Turkana Boy see Nariokotome Boy fossil.

U

unsolicited helping 41, **42**, 43, 86, 88 Ust'-Belaia, Siberia 316 Ust'-Khaita, Siberia 315 'Uyun al-Hammam, Israel 317

V

vampire bats 34, **35** vasopressin 23, 52, 182, *183*, 224 Vogelherd, Germany 276, *278*, **279** vulnerable adults *see* care for vulnerable adults.

W

whale hunting 406 wolf domestication 311 archaeological evidence 312, *316*, 357

evolutionary convergence in dogs and humans 319, **320**, **321**, 322, 367 genetic evidence 312, 326 nature of 324, 325 wolves comparison with African wild dogs 348, 394 comparison with dogs **356**, 359, *360, 361, 365, 394, 395* consolation 27, 28 craniofacial anatomy 227 in art and artefacts 317 inhibitory control 149 insights into evolution of human empathy 48 interbreeding with dogs 312, 326 kin-based altruism 33 mating system 358 pack structure 360

play 149 targeted helping 28 theory of mind 357 tolerance *179*, 348, **356**, *359*, *360*, *361*, **365** yawn contagion 47, 357 *see also* wolf domestication. Wonderwerk cave, South Africa 95

Χ

xaro network 406, 408, 409

Υ

Yamana hunter-gatherers 274, 408 yawn contagion 47, 357

Ζ

Zhoukoudian, China 357